

Weekly COVID-19 Vaccination Report

The Weekly COVID-19 Vaccination Report includes the most currently available information on vaccines shipped and administered, as well as more granular information by geography, demographic factors, and more. This report will be posted each Thursday.

This dashboard reflects the 7 day period containing the Christmas holiday, when volumes were expected to be lower.



Please note: This report reflects data available in the Massachusetts Immunization Information System (MIIS) as of Tuesday at 11:59PM and is pulled every Wednesday. Due to provider reporting of administration data and data processing, data may be available in MIIS 24-48 hours or more after administration. Due to time needed for inputting shipment data, shipment data may be available in MIIS 24-48 hours or more after shipment. MIIS data are available for analysis one calendar day after they are reported to the MIIS. Data are current as of time of publication and may be subject to change in future publications as additional data are reported.

Critical definitions

Please Note: the following terms and definitions apply to COVID-19 only.

Doses administered: Doses of vaccine that have been given to people by providers.

First doses administered: Current COVID-19 vaccines require two doses for a person to become fully vaccinated. Data on "first doses" administered reflect the first dose of a two-dose vaccine series.

Second doses administered: Data on "second doses" administered reflect the second dose of a two-dose vaccine series. A "second dose" results in a person being fully vaccinated.

Total doses administered: "Total doses administered" is the combination of both "first doses" and "second doses" administered.

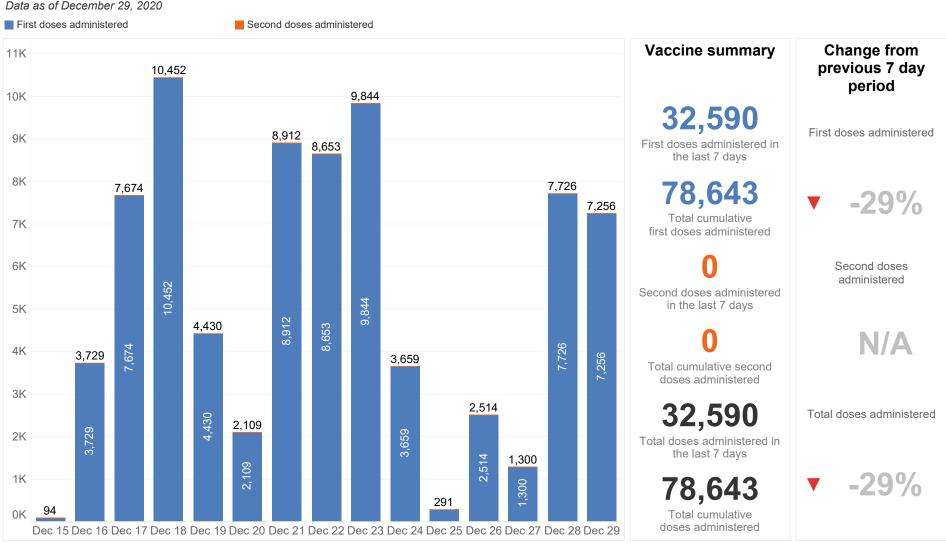
Doses shipped: Confirmed doses of COVID-19 vaccine that have been shipped to providers (e.g., hospitals, pharmacies, other providers).

Individuals who received at least one dose: People who have received at least one dose of a COVID-19 vaccine.

Individuals who are fully vaccinated: A person is counted as fully vaccinated if they have received the number of doses required to complete the COVID-19 vaccine series (e.g., Moderna and Pfizer vaccine require two doses to complete the series).

MIIS: Immunization data from most (but not all) providers in Massachusetts are reported into the Massachusetts Immunization Information System (MIIS) through direct messages from electronic health records or direct entry by users. Due to provider reporting of administration data and data processing, data may be available in MIIS 24-48 hours or more after administration. Due to time needed for inputting shipment data, shipment data may be available in MIIS 24-48 hours or more after shipment. Data are current as of time of publication and may be subject to change in future publications as additional data are reported.

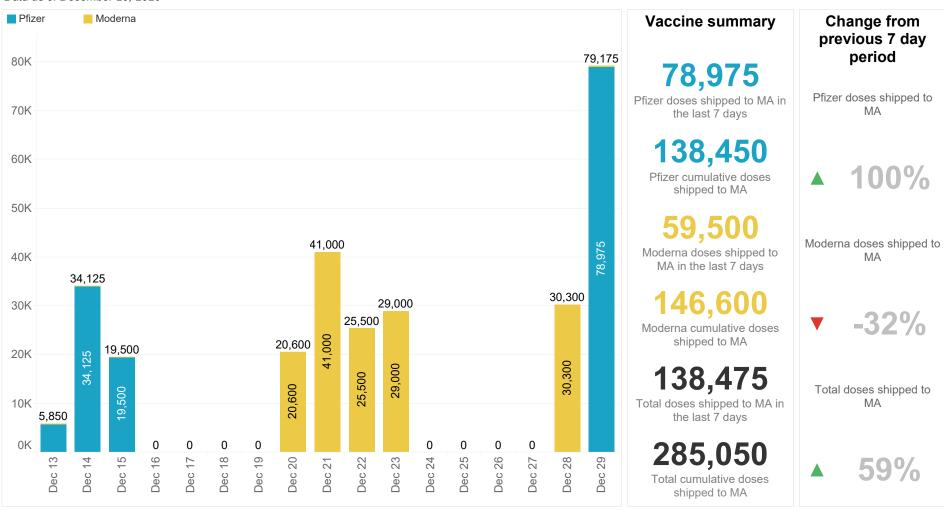
COVID-19 Vaccine Doses Administered



Note: Immunization data from most (but not all) providers in Massachusetts are reported into the Massachusetts Immunization Information System (MIIS) through direct messages from electronic health records or direct entry by users. Due to inputting and processing, it may take 24-48 hours or more for shipping or administration data to appear in MIIS. MIIS data are available for analysis one calendar day after they are reported to the MIIS. Duplicate patient records may be created when patient information is not entered consistently. Current COVID-19 vaccines require two doses for a person to become fully vaccinated. Some individuals may receive a first or second dose from a non-reporting provider and would not be reflected as fully vaccinated. This dashboard reflects the 7 day period containing the Christmas holiday, when volumes were expected to be lower.

Doses of COVID-19 vaccine shipped to Massachusetts

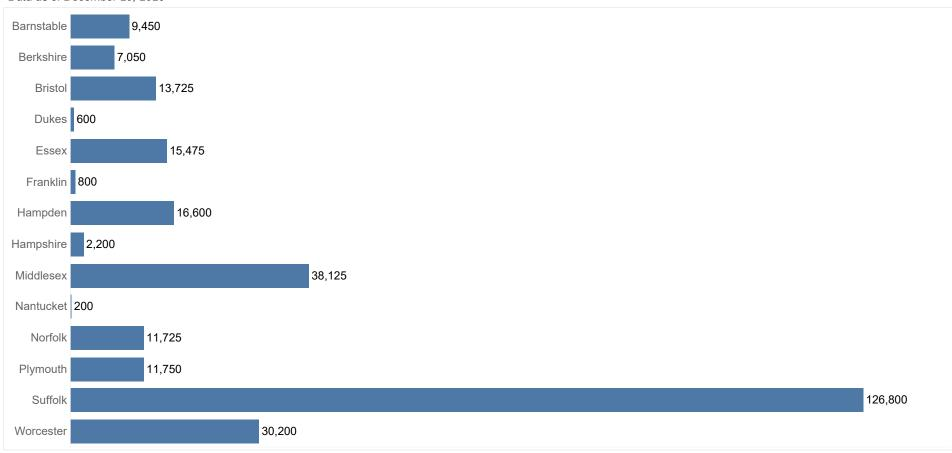
Data as of December 29, 2020



Note: Due to inputting and processing, it may take 24-48 hours or more for shipping or administration data to appear in MIIS. MIIS data are available for analysis one calendar day after they are reported to the MIIS. Date refers to the date that vaccine was shipped to Massachusetts. Some federal facilities in MA receive vaccine from a separate federal distribution system and would not be included here. Vaccine is shipped intermittently; dates are not displayed if no vaccine was shipped. Data does not include shipment data from the Federal Pharmacy Partnership for Long-Term Care Program.

Cumulative COVID-19 Vaccine Doses Shipped to Massachusetts Providers by County of Provider

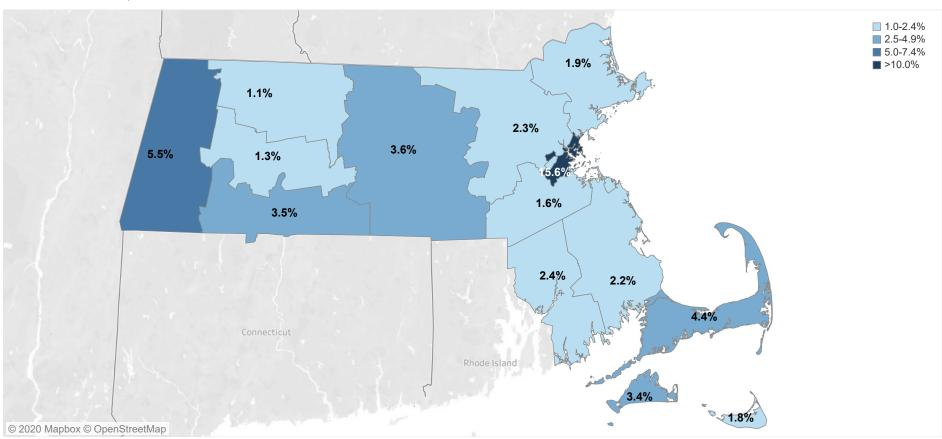
Data as of December 29, 2020



Note:Due to inputting and processing, it may take 24-48 hours or more for shipping or administration data to appear in MIIS. MIIS data are available for analysis one calendar day after they are reported to the MIIS. Providers shown are initial recipients; doses shipped to providers may be redistributed to other providers who may be in other counties. Some federal facilities in MA receive vaccine from a separate federal distribution system and would not be included here. Data does not include shipment data from the Federal Pharmacy Partnership for Long-Term Care Program.

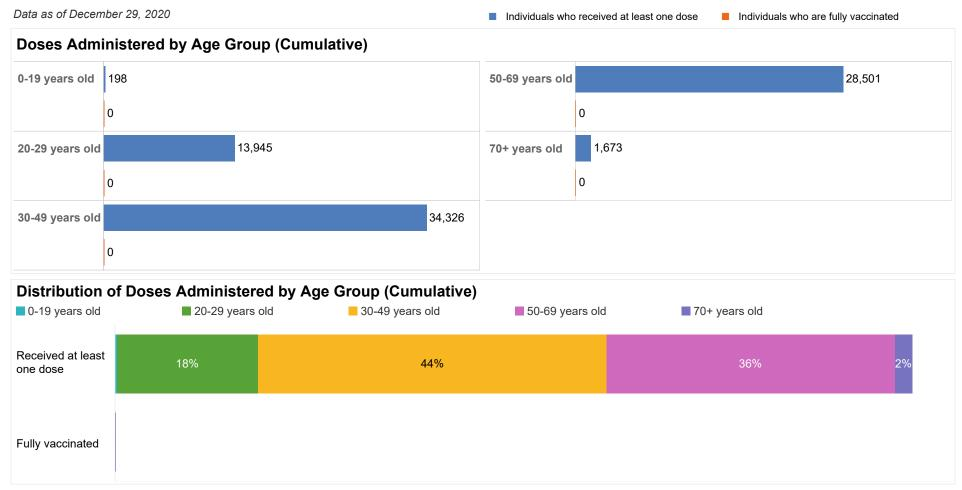
Cumulative COVID-19 Vaccine Doses Shipped to Massachusetts Providers by County of Provider as a Percent of County Population

Data as of December 29, 2020



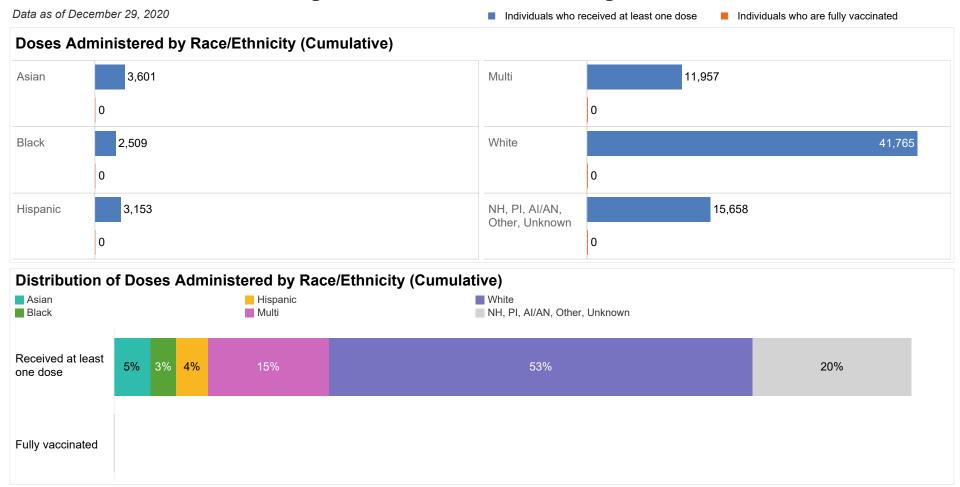
Note: Due to inputting and processing, it may take 24-48 hours or more for shipping or administration data to appear in MIIS. MIIS data are available for analysis one calendar day after they are reported to the MIIS. Providers shown are initial recipients; doses shipped to providers may be redistributed to other providers. Some federal facilities in MA receive vaccine from a separate federal distribution system and would not be included here. These proportions use 2019 Donohue population estimates. Data does not include shipment data from the Federal Pharmacy Partnership for Long-Term Care Program.

Cumulative COVID-19 Vaccine Doses Administered by Age Group



Note: Immunization data from most (but not all) providers in Massachusetts are reported into the Massachusetts Immunization Information System (MIIS) through direct messages from electronic health records or direct entry by users. Due to inputting and processing, it may take 24-48 hours or more for shipping or administration data to appear in MIIS. MIIS data are available for analysis one calendar day after they are reported to the MIIS. Duplicate patient records may be created when patient information is not entered consistently. Current COVID-19 vaccines require two doses for a person to become fully vaccinated. Individuals who are fully vaccinated are also reported as individuals who received at least one dose. Some individuals may receive a first or second dose from a non-reporting provider and would not be reflected as fully vaccinated. Some individuals may change age groups between the first and second dose if their birthdays fall in between the two doses.

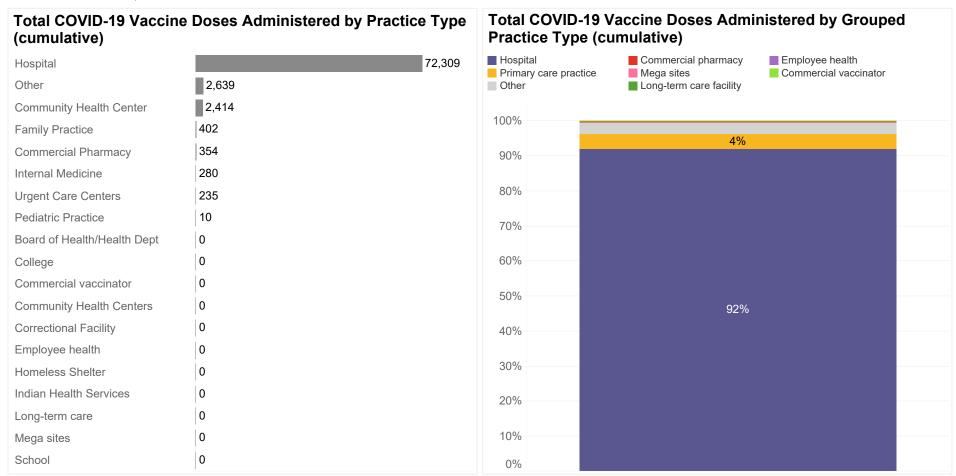
Cumulative COVID-19 Vaccine Doses Administered by Race/Ethnicity



Note: Immunization data from most (but not all) providers in Massachusetts are reported into the Massachusetts Immunization Information System (MIIS) through direct messages from electronic health records or direct entry by users. Due to inputting and processing, it may take 24-48 hours or more for shipping or administration data to appear in MIIS. MIIS data are available for analysis one calendar day after they are reported to the MIIS. Duplicate patient records may be created when patient information is not entered consistently. Reported race and ethnicity are incomplete in MIIS (36% unknown ethnicity; 16% unknown race). MIIS data also have a higher proportion of multiracial records than expected based on census data, which is due to inconsistent reporting by providers. NH =Native Hawaiian, PI =Pacific Islander, and Al/AN = American Indian/Alaska Native. Current COVID-19 vaccines require two doses for a person to become fully vaccinated. Individuals who are fully vaccinated are also reported as individuals who received at least one dose. Some individuals may receive a first or second dose from a non-reporting provider and would not be reflected as fully vaccinated.

Total COVID-19 Vaccine Doses Administered by Practice Type

Data as of December 29, 2020



Note: Immunization data from most (but not all) providers in Massachusetts are reported into the Massachusetts Immunization Information System (MIIS) through direct messages from electronic health records or direct entry by users. Due to inputting and processing, it may take 24-48 hours or more for shipping or administration data to appear in MIIS. MIIS data are available for analysis one calendar day after they are reported to the MIIS. MIIS includes multiple practice types which have been collapsed into the most frequent practice types for reporting here. Practice types collapsed according to the next page. Commercial vaccinators may be hired by workplaces to vaccinate employees. Employee and occupational health programs at healthcare facilities are reported by facility type (e.g.., hospital or community health center).

Practice Types

Practice types

- **Hospital** includes Hospital (public) and Hospital (private)
- Employee health
- Long-term care includes Assisted Living/Adult Day Care, LTCF/Nursing Home/Rest Home, LTC Public, and Rehabilitation Center
- College includes College (private) and College (public)
- **School** includes School (special education), School(collaborative), School (charter), and School-based health center
- Community Health Centers
- Internal medicine
- Family practice
- Pediatric practice
- Mega site
- Commercial vaccinator
- Board of Health/Health Dept
- Correctional Facility
- Homeless shelter
- Indian Health Services
- Urgent care centers
- Commercial pharmacy
- Other includes Other (private), Home health agency,
 Multi-specialty center, OB/GYN, Specialty practice, State agency,
 VNA, CDC Commercial pharmacy, Job corp, Family planning,
 Military base, Residential treatment center for adolescents, STD
 walk-in clinic, Department of Mental Health, Walk-in, Free clinic,
 Council on Aging

Groups of practice types

- **Hospital =** Hospital (public) and Hospital (private)
- Employee health
- Long-term care facility = Assisted Living/Adult Day Care, LTCF/Nursing Home/Rest Home, LTC Public, and Rehabilitation Center
- Mega site
- Commercial vaccinator
- **Primary care practice =** Community Health Center; Internal medicine; Family practice; Pediatric practice; Multi-specialty center, OB/GYN; Indian Health Services; Urgent care centers
- Commercial Pharmacies (non-LTC)
- Other = College (private) and College (public); School (special education), School (collaborative), School (charter), and School-based health center; Board of Health/Health Dept; Correctional Facility; Homeless shelter; Other (public); Other(private), Home health agency, Specialty practice, State agency, VNA, Commercial vaccinator, Job corp, Family planning, Military base, Residential treatment center for adolescents, STD walk-in clinic, Department of Mental Health, Walk-in, Free Clinic, Council on Aging

Note: Commercial vaccinators may be hired by workplaces to vaccinate employees.