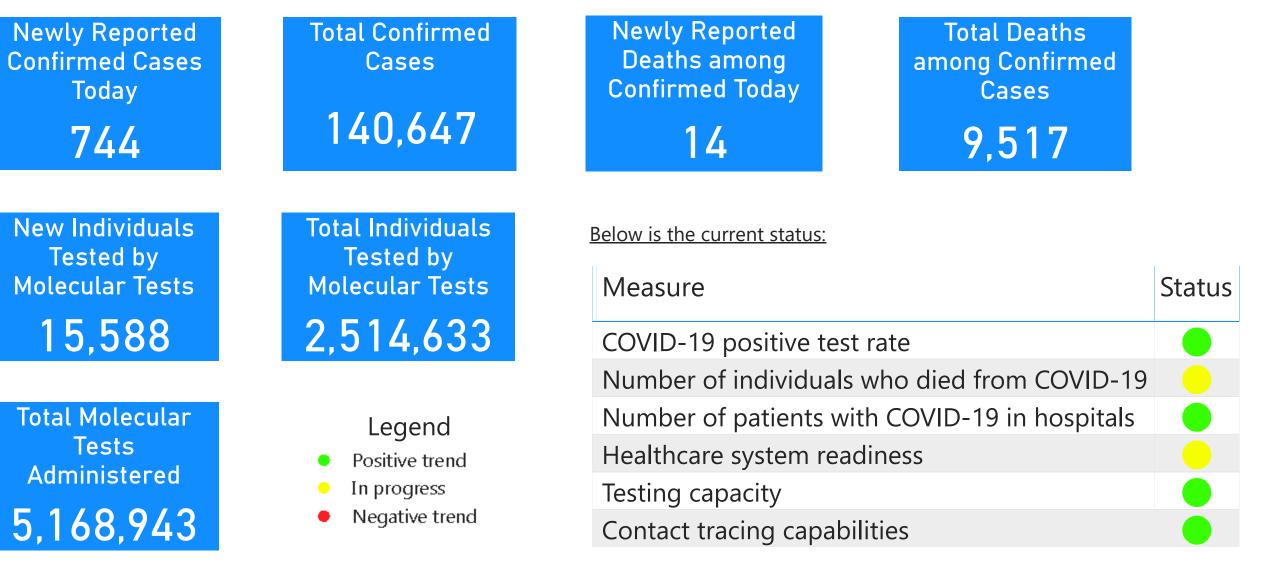


Sunday, October 18, 2020

Dashboard of Public Health Indicators



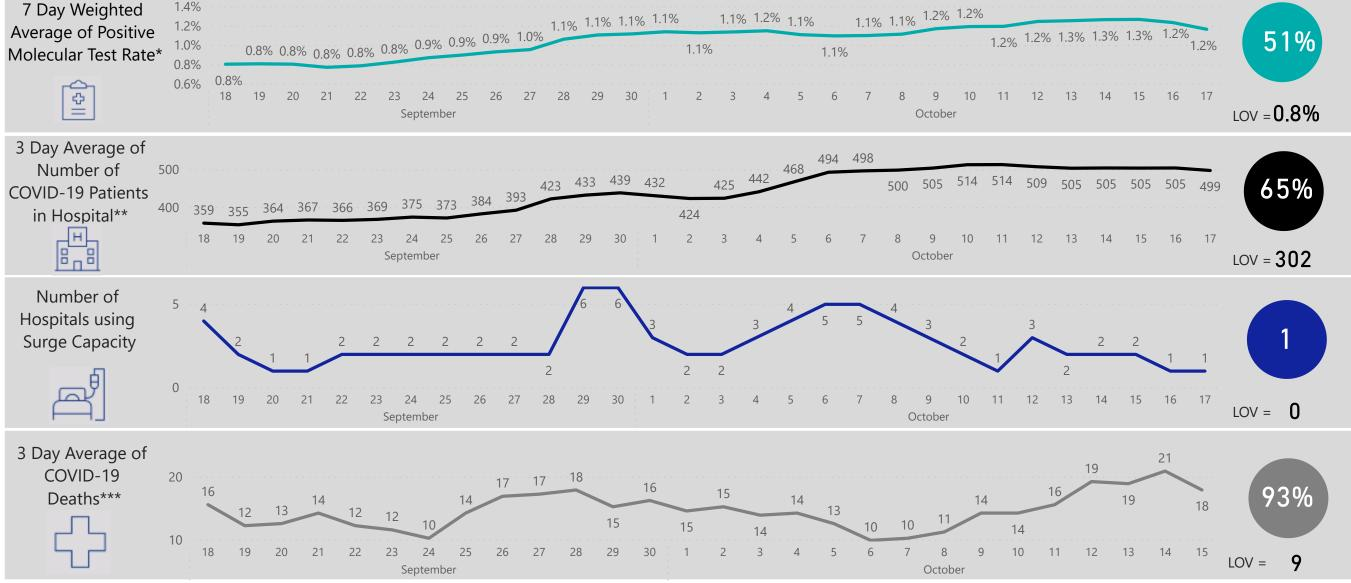
The front page of the dashboard has been reformatted. Antibody tests (individual and total numbers) can be found on page 18.



Massachusetts Department of Public Health COVID-19 Dashboard-Dashboard of Public Health Indicators

Sunday, October 18, 2020

Percent or Count of Change Since Lowest Observed Value (LOV)



*Calculated from total molecular tests; **Includes both confirmed and suspected cases of COVID-19; ***Includes deaths in only confirmed cases of COVID-19

Note: Hospital-reported data included here reflects a transition to new federal reporting standards imposed as of 7/22. As a result, data may not be directly comparable to hospital data previously reported. As of 9/8/20, patients on an observation stay with confirmed or suspected COVID are included in total COVID hospitalization figures in addition to patients who are admitted. This update will create consistency in reporting and provide a more complete picture of total COVID hospitalizations. Most hospitals were already including observation status patients in their reporting, so this update is not expected to have a significant impact on daily trends. LOV = Lowest observed value, i.e. the lowest value the public health indicator has been since tracking started.



Massachusetts Department of Public Health COVID-19 Dashboard-Table of Contents

Page 4
Page 4 Page 5
Page 6
Page 7
Page 8
Page 9
Page 10
Page 11
Page 12
Page 13
Page 14
Page 15
Page 16
Page 17
Page 18
Page 19
Page 20
Page 21
Page 24



Massachusetts Department of Public Health COVID-19 Dashboard- Sunday, October 18, 2020 Glossary of Terms

Please Note: the following terms and definitions apply to COVID-19 only.

COVID-19 Molecular Test: Also known as a PCR test. This diagnostic test identifies the presence of virus's genetic material. These tests are very accurate and a positive result means someone has current or very recent infection.

COVID-19 Antigen Test: This test identifies the presence of proteins on the surface of the virus. These diagnostic tests are somewhat less accurate (i.e., low sensitivity) than molecular tests but a positive result is suggestive of current infection.

COVID-19 Antibody Test: Also known as a serology test. This test identifies antibodies; antibodies are the proteins produced by the immune system to fight off an infection. Because antibodies take days to weeks to make after infection, a positive result indicates infection at some point in the past. It is not a diagnostic test.

Testing by Date: This refers to the date the sample (usually nasal swab or blood) was taken. Most reports and figures in this dashboard use this date.

Total Tests: This represents the total number of tests done and includes people who have had multiple tests.

Persons Tested: This represents the total number of persons who had at least one test done. If a person had more than one test, they are still counted only once.

Case Definition: A standard set of criteria (including symptoms, laboratory tests and exposure) used to count persons who may have COVID-19. Case definitions tell public health professionals which people with disease to count; they don't tell healthcare providers how to diagnose or treat COVID.

Confirmed Case: A person is counted as a confirmed case of COVID-19 if they have a positive molecular test.

Probable Case: A person is counted as a probable case in three ways:

- 1. if they have a positive antigen test;
- 2. if they have COVID symptoms AND were exposed to someone with COVID;
- 3. if they died and their death certificate lists COVID as a cause of death.

More complete information about the COVID-19 case definition may be found here: https://cdn.ymaws.com/www.cste.org/resource/resmgr/ps/positionstatement2020/Interim-20-ID-02_COVID-19.pdf

Suspected Hospitalized Cases: Patients without a laboratory confirmed COVID-19 diagnosis but who, as determined by the hospital, have signs and symptoms compatible with COVID-19 (most patients with confirmed COVID-19 have developed fever and/or symptoms of acute respiratory illness, such as cough, shortness of breath, or myalgia/fatigue).

A THE PLAN OF PUBLIC H

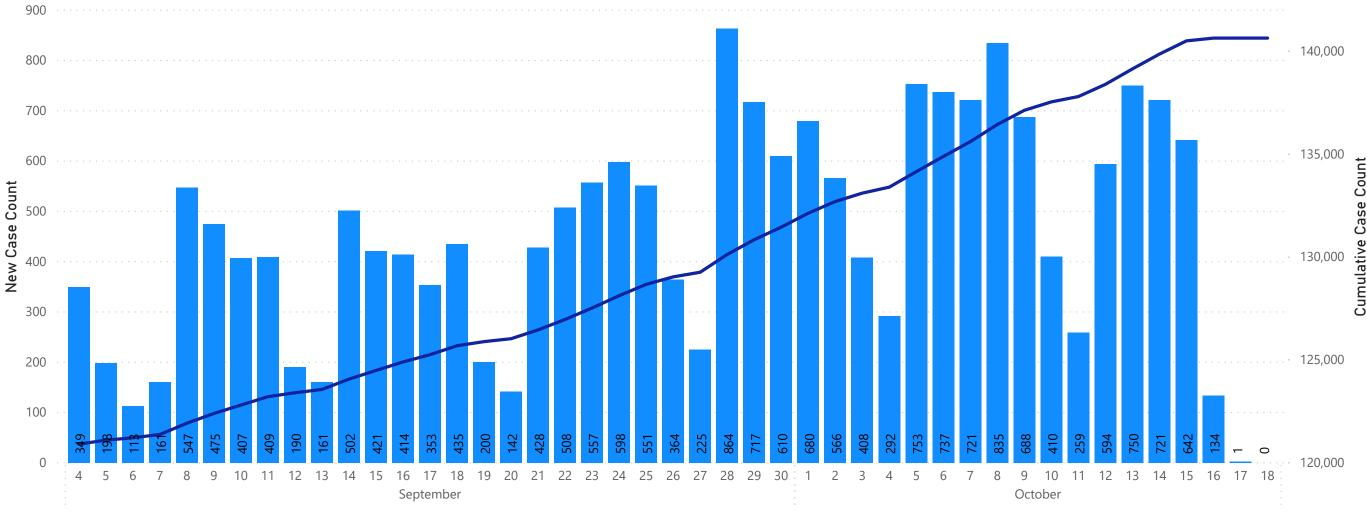
Massachusetts Department of Public Health COVID-19 Dashboard-

Sunday, October 18, 2020

Daily and Cumulative Confirmed Cases

Confirmed COVID-19 Cases To Date by Date Individual Tested





Data Sources: COVID-19 Data provided by the Bureau of Infectious Disease and Laboratory Sciences; Tables and Figures created by the Office of Population Health. Note: all data are current as of 8:00am on the date at the top of the page; Data previously shown according to date report received; data now presented according to date the individual was tested. Due to lag in reporting by laboratories, counts for most recent dates are likely to be incomplete.

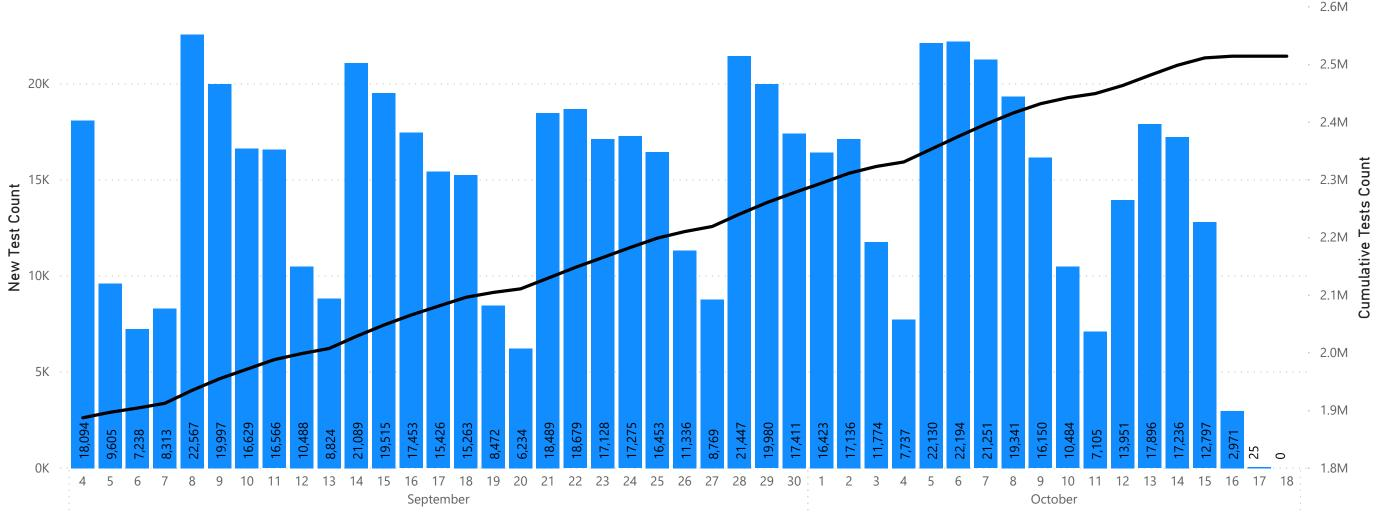


Massachusetts Department of Public Health COVID-19 Dashboard- Sunday, October 18, 2020

Testing by Date - Molecular (Individuals)

Total Number of Individuals with at Least One Molecular Test Performed by Date

● New Individuals Tested by Molecular Method ● Cumulative Individuals Tested by Molecular Method



Data Sources: COVID-19 Data provided by the Bureau of Infectious Disease and Laboratory Sciences; Tables and Figures created by the Office of Population Health.

Note: all data are current as of 8:00am on the date at the top of the page. Data previously shown according to date report received; data now presented according to date the individual was tested. Due to lag in reporting by laboratories, counts for most recent dates are likely to be incomplete. Testing by Date - Molecular (Individual) counts the number of individuals with at least one molecular test; Testing by Date - Molecular (Total Tests Conducted) counts the total number of molecular tests performed. This includes individuals who have had more than one molecular test.

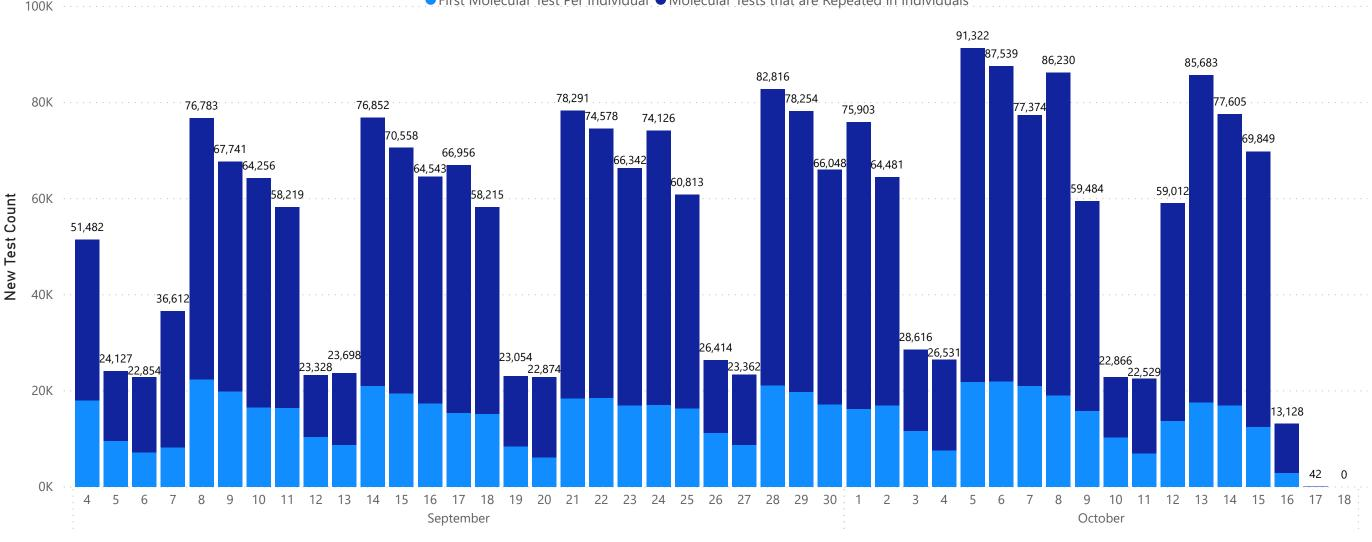


Sunday, October 18, 2020

Testing by Date - Molecular (Total Tests Conducted)

Total Number of Molecular Tests Performed by Date

● First Molecular Test Per Individual ● Molecular Tests that are Repeated in Individuals



Data Sources: COVID-19 Data provided by the Bureau of Infectious Disease and Laboratory Sciences; Tables and Figures created by the Office of Population Health.

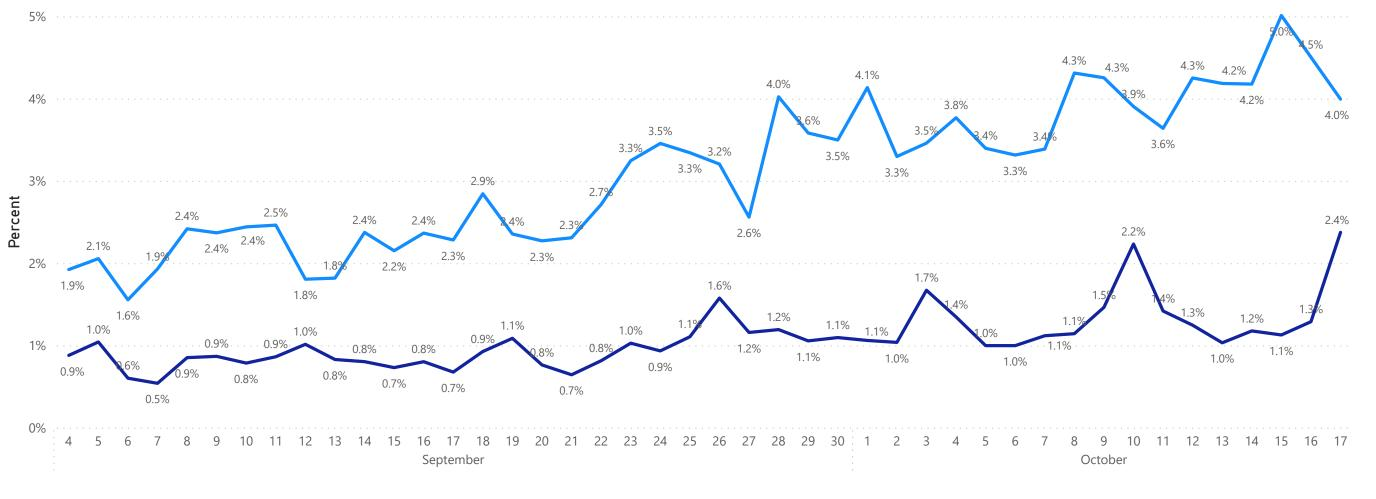
Note: all data are current as of 8:00am on the date at the top of the page. Data previously shown according to date report received; data now presented according to date the individual was tested. Due to lag in reporting by laboratories, counts for most recent dates are likely to be incomplete. Testing by Date - Molecular (Individual) counts the number of individuals with at least one molecular test; Testing by Date - Molecular (Individual) counts the number of individuals with at least one molecular test; Testing by Date - Molecular (Total Tests Conducted) counts the total number of molecular tests performed. This includes individuals who have had more than one molecular test.



Massachusetts Department of Public Health COVID-19 Dashboard- Sunday, October 18, 2020 Testing by Date - Molecular (Percent Positive)

Percent of Tests By Molecular Method that are Positive by Test Date

● Percent of Tested Individuals who are Positive ● Percent of All Molecular Tests that are Positive



Data Sources: COVID-19 Data provided by the Bureau of Infectious Disease and Laboratory Sciences; Tables and Figures created by the Office of Population Health.

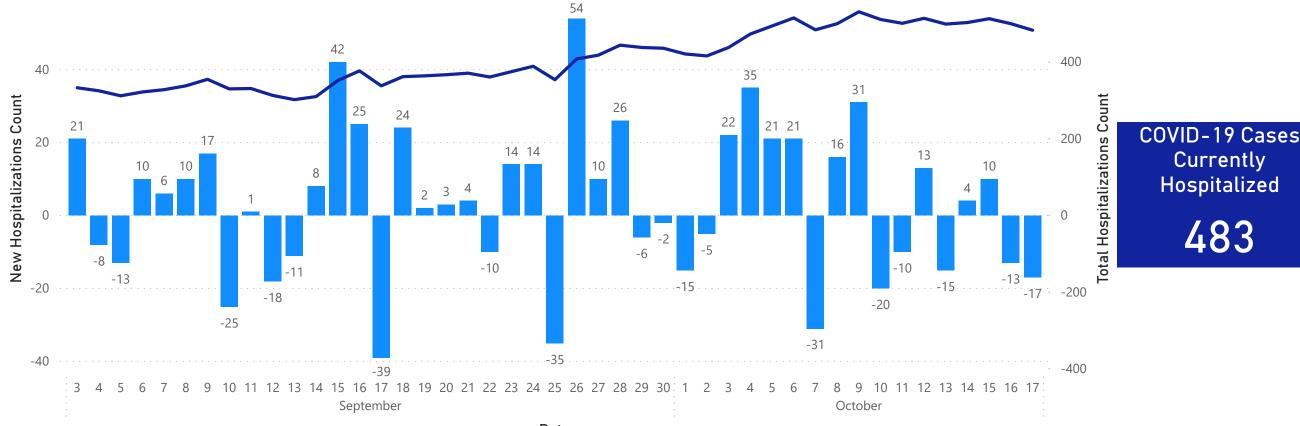
Note: all data are current as of 8:00am on the date at the top of the page. Data previously shown according to date report received; data now presented according to date the individual was tested. Due to lag in reporting by laboratories, counts for most recent dates are likely to be incomplete; this graph is lagged by one day as a result. Percent of Tested Individuals who are Positive counts the number of individuals with at least one molecular test; Percent of all Molecular Tests that are Positive counts the total number of molecular tests performed. This includes individuals who have had more than one molecular test.



Massachusetts Department of Public Health COVID-19 Dashboard- Sunday, October 18, 2020 Daily and Cumulative COVID-19 Hospitalizations

Patients Reported as Hospitalized with COVID-19 by Date

New Hospitalizations by Date
Number of Hospitalized COVID-19 Patients by Date



Date

Data Sources: COVID-19 Data provided by the MDPH survey of hospitals (hospital survey data are self-reported); Tables and Figures created by the Office of Population Health.

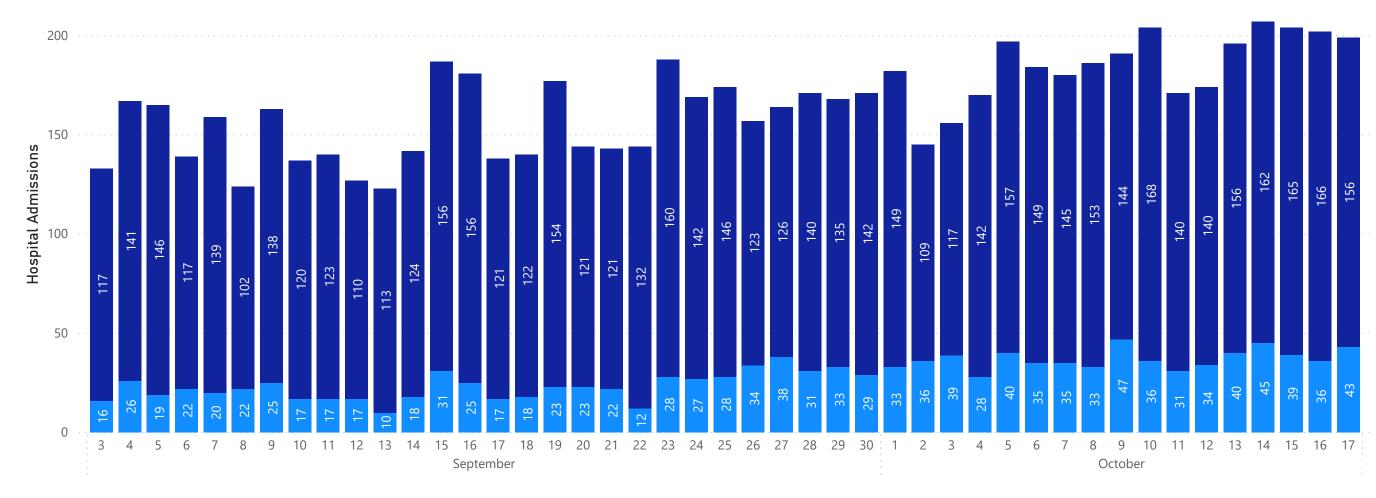
Notes: data are current as of 12:00pm on the date at the top of the page. These data include both confirmed and suspected COVID-19 cases. For purposes of this reporting, "confirmed" are cases with a PCR test. "Suspected" are those with symptoms who have not had a test result yet. Hospital-reported data included here reflects a transition to new federal reporting standards imposed as of 7/22. As a result, data may not be directly comparable to hospital data reported previously. As of 9/8/20, patients on an observation stay with confirmed or suspected COVID are included in total COVID hospitalization figures in addition to patients who are admitted. This update will create consistency in reporting and provide a more complete picture of total COVID hospitalizations. Most hospitals were already including observation status patients in their reporting, so this update is not expected to have a significant impact on daily trends.



Massachusetts Department of Public Health COVID-19 Dashboard- Sunday, October 18, 2020 New Daily COVID-19 Hospital Admissions

Confirmed and Suspected COVID-19 Hospital Admissions by Day

● Confirmed COVID-19 Hospital Admissions ● Suspected COVID-19 Hospital Admissions

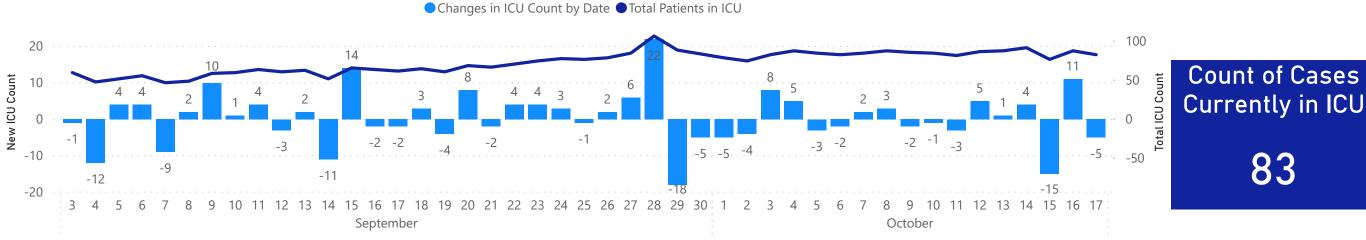


Data Sources: COVID-19 Data provided by the MDPH survey of hospitals (hospital survey data are self-reported); Tables and Figures created by the Office of Population Health. Notes: data are current as of 12:00pm on the date at the top of the page. For purposes of this reporting, "confirmed" are cases with a PCR test. "Suspected" are those with symptoms who have not had a test result yet. Hospital-reported data included here reflects a transition to new federal reporting standards imposed as of 7/22. As a result, data may not be directly comparable to hospital data reported previously.¹⁰

Sunday, October 18, 2020

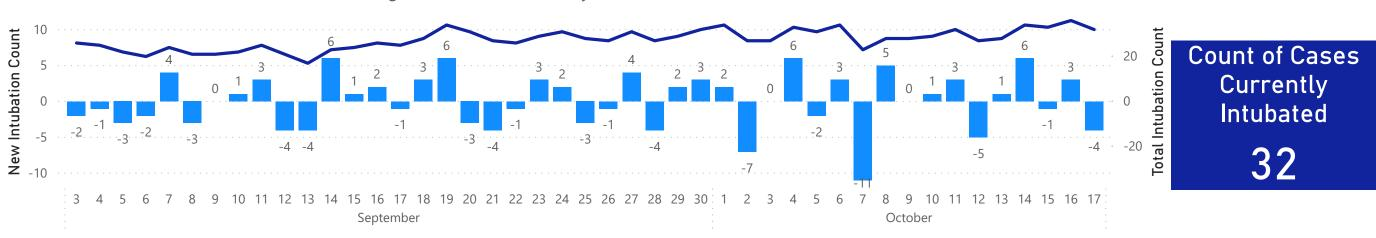
Daily and Cumulative COVID-19 ICU and Intubations

Patients Reported in ICU with COVID-19 by Date

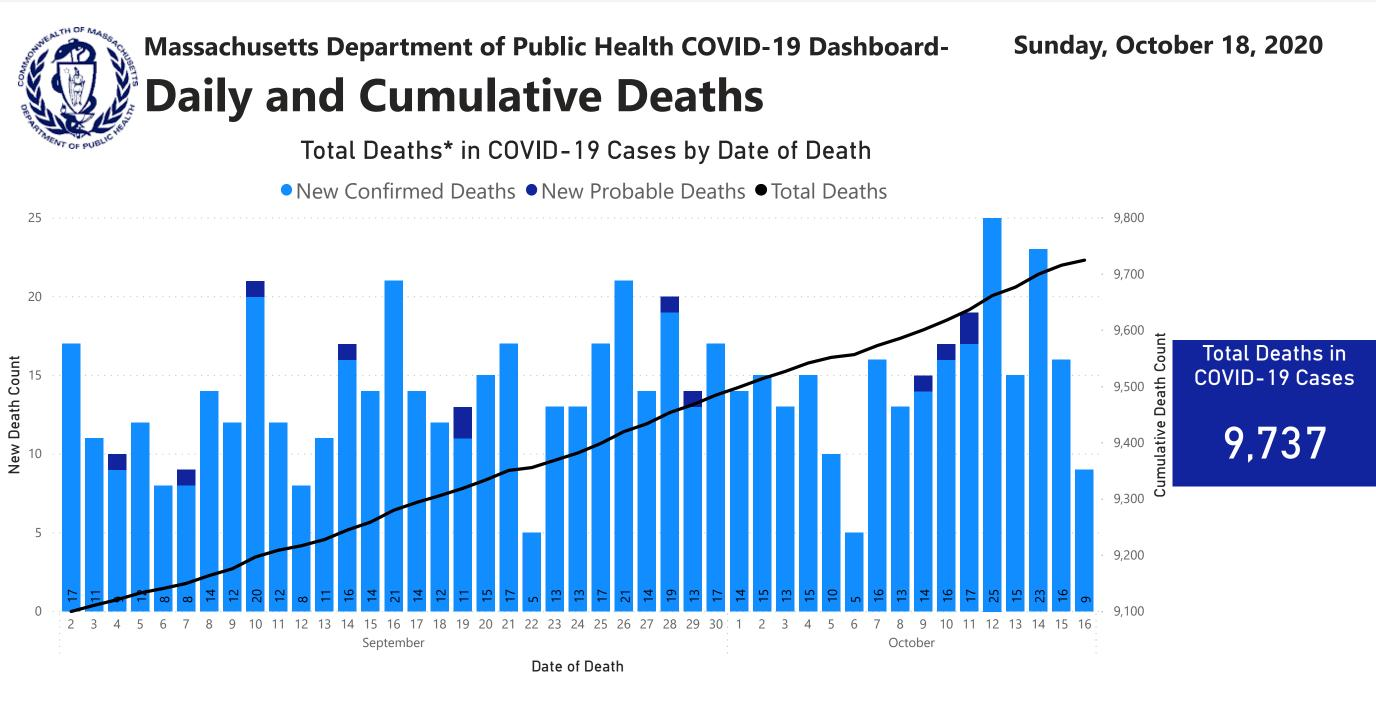


Patients Reported as Intubated with COVID-19 by Date





Data Sources: COVID-19 Data provided by the MDPH survey of hospitals (hospital survey data are self-reported); Tables and Figures created by the Office of Population Health. Notes: data are current as of 12:00pm on the date at the top of the page. Hospital-reported data included here reflects a transition to new federal reporting standards imposed as of 7/22. As a result, data may not be directly comparable to hospital data reported previously.



Data Sources: COVID-19 Data provided by the Bureau of Infectious Disease and Laboratory Sciences and the Registry of Vital Records and Statistics; Tables and Figures created by the Office of Population Health Note: all data are current as of 8:00am on the date at the top of the page; *Counts on the trend chart do not match total number of deaths reported, as there is a several day lag in reporting by date of death. Includes both probable and confirmed cases. For confirmed and probable case definitions, please see the Glossary on p. 4. 12



Sunday, October 18, 2020

Daily and Cumulative County Data

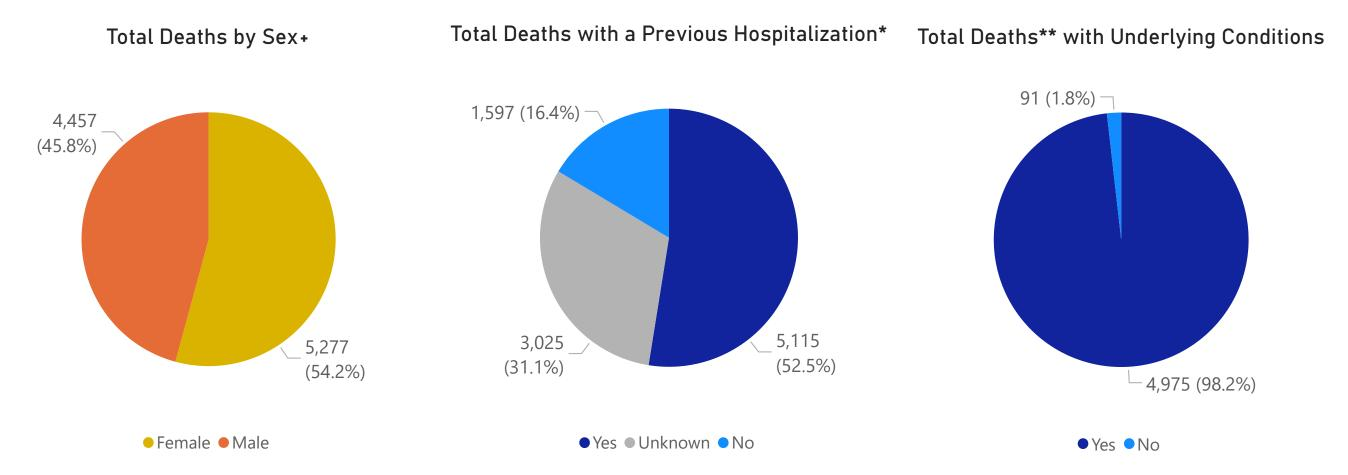
County	New Confirmed Cases Reported Today	Cumulative Confirmed Cases To Date
Barnstable	8	1,896
Berkshire	0	736
Bristol	66	10,985
Dukes	0	71
Essex	170	22,035
Franklin	3	437
Hampden	60	9,074
Hampshire	11	1,400
Middlesex	141	29,986
Nantucket	0	133
Norfolk	43	11,128
Plymouth	46	10,619
Suffolk	133	26,383
Unknown	0	289
Worcester	63	15,475
Total	744	140,647

County	New Confirmed and Probable Deaths Reported Today	Cumulative Confirmed and Probable Deaths To Date
Barnstable	0	181
Berkshire	0	51
Bristol	0	731
Dukes and Nantucket	0	2
Essex	4	1,326
Franklin	1	72
Hampden	0	798
Hampshire	0	153
Middlesex	4	2,223
Norfolk	1	1,091
Plymouth	2	804
Suffolk	0	1,156
Unknown	0	5
Worcester	2	1,144
Total	14	9,737

Data Sources: COVID-19 Data provided by the Bureau of Infectious Disease and Laboratory Sciences and the Registry of Vital Records and Statistics; Tables and Figures created by the Office of Population Health Note: all data are current as of 8:00am on the date at the top of the page. Includes both probable and confirmed cases. For confirmed and probable case definitions, please see the Glossary on p. 4.



Massachusetts Department of Public Health COVID-19 Dashboard-Sunday, October 18, 2020 Deaths by Sex, Previous Hospitalization, & Underlying **Conditions**



Data Sources: COVID-19 Data provided by the Bureau of Infectious Disease and Laboratory Sciences and the Registry of Vital Records and Statistics; Demographic data on hospitalized patients collected retrospectively; analysis does not include all hospitalized patients and may not add up to data totals from hospital survey; Tables and Figures created by the Office of Population Health. Note: all data are cumulative and current as of 8:00am on the date at the top of the page; *Hospitalized at any point in time, not necessarily the current status; **Only includes data from deaths following completed investigation, figures are updates as additional investigations are completed; + Excludes unknown values. Includes both probable and confirmed cases.

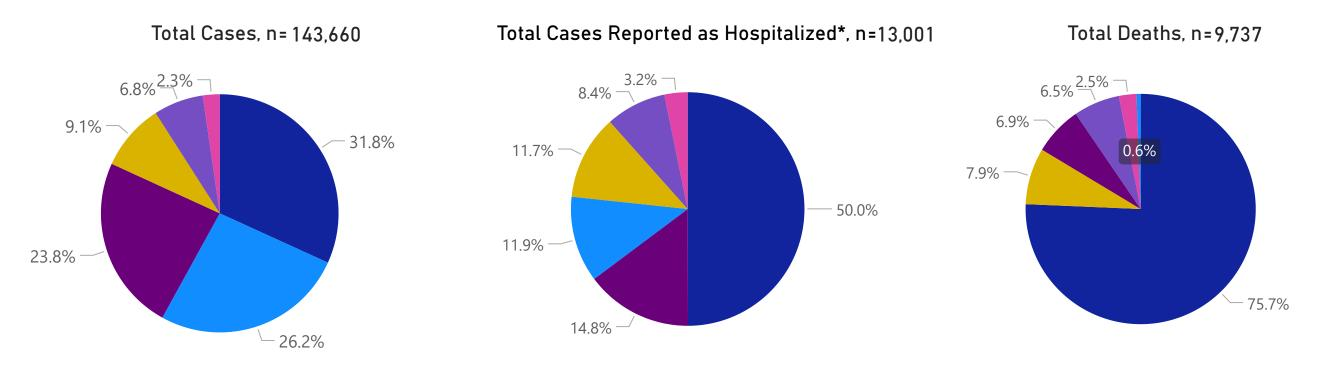


Massachusetts Department of Public Health COVID-19 Dashboard-Sunday, October 18, 2020 **Cases, Hospitalizations, & Deaths by Race/Ethnicity**

The following caveats apply to these data:

1. Information on race and ethnicity is collected and reported by laboratories, healthcare providers and local boards of health and may or may not reflect self-report by the individual case. 2. If no information is provided by any reporter on a case's race or ethnicity, DPH classifies it as missing. 3. A classification of unknown indicates the reporter did not know the race and ethnicity of the individual, the individual refused to provide information, or that the originating system does not capture the information. 4. Other indicates multiple races or that the originating system does not capture the information.

Note: COVID-19 testing is currently conducted by dozens of private labs, hospitals, and other partners and the Department of Public Health is working with these organizations to improve data reporting by race and ethnicity, to better understand where, and on whom, the burden of illness is falling so the Commonwealth can respond more effectively. On 4/8, the Commissioner of Public Health issued an Order related to collecting complete demographic information for all confirmed and suspected COVID-19 patients.



● Asian Non-Hispanic ● Black/African American Non-Hispanic ● Hispanic ● Other Non-Hispanic ● Unknown/Missing ● White Non-Hispanic

Data Sources: COVID-19 Data provided by the Bureau of Infectious Disease and Laboratory Sciences and the Registry of Vital Records and Statistics; Tables and Figures created by the Office of Population Health. Note: all data are cumulative and current as of 8:00am on the date at the top of the page; *Hospitalization refers to status at any point in time, not necessarily the current status of the patient/demographic data on hospitalized patients collected retrospectively; analysis does not include all hospitalized patients and may not add up to data totals from hospital surveys. Includes both probable and confirmed cases.



Massachusetts Department of Public Health COVID-19 Dashboard- Sunday, October 18, 2020 COVID-19 Cases in Long-Term Care (LTC) Facilities

Residents/Healthcare Workers of Long-Term Care Facilities with Probable or Confirmed COVID-19

25,294

Long-Term Care Facilities Reporting At Least One Probable or Confirmed Case of COVID-19

390

Probable or Confirmed COVID-19 Deaths Reported in Long-Term Care Facilities

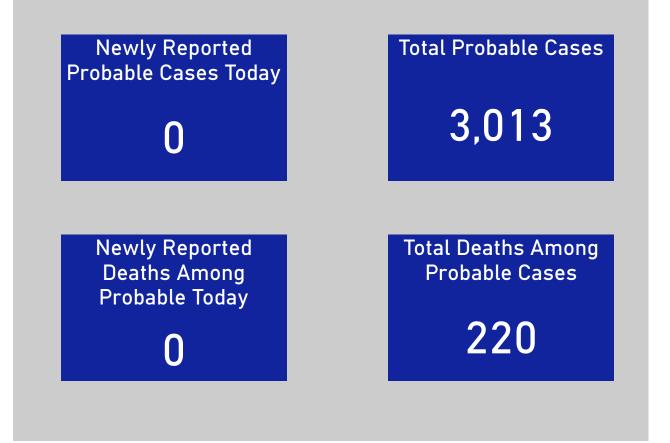
6,278

Data Sources: COVID-19 Data provided by the Bureau of Infectious Disease and Laboratory Sciences and the Registry of Vital Records and Statistics; Tables and Figures created by the Office of Population Health Note: all data are cumulative and current as of 8:00am on the date at the top of the page. Data includes nursing homes, skilled nursing facilities, and rest homes.

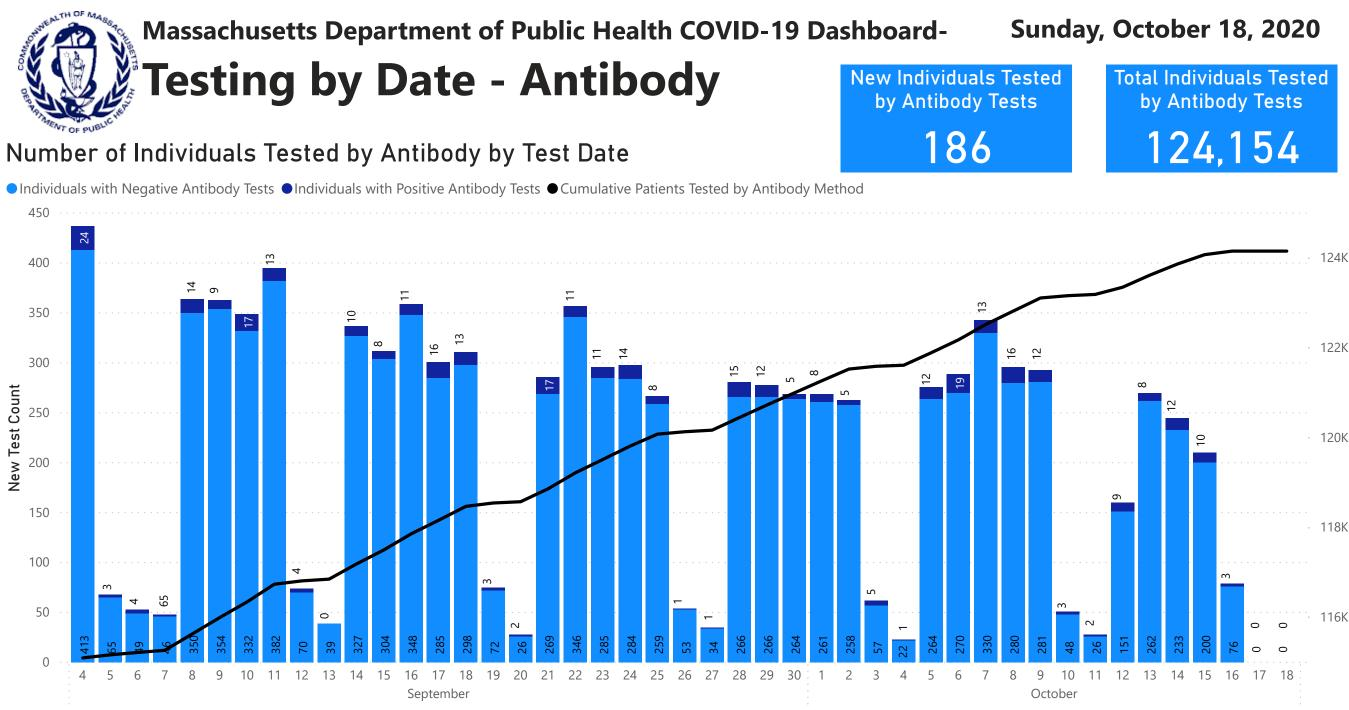


Sunday, October 18, 2020

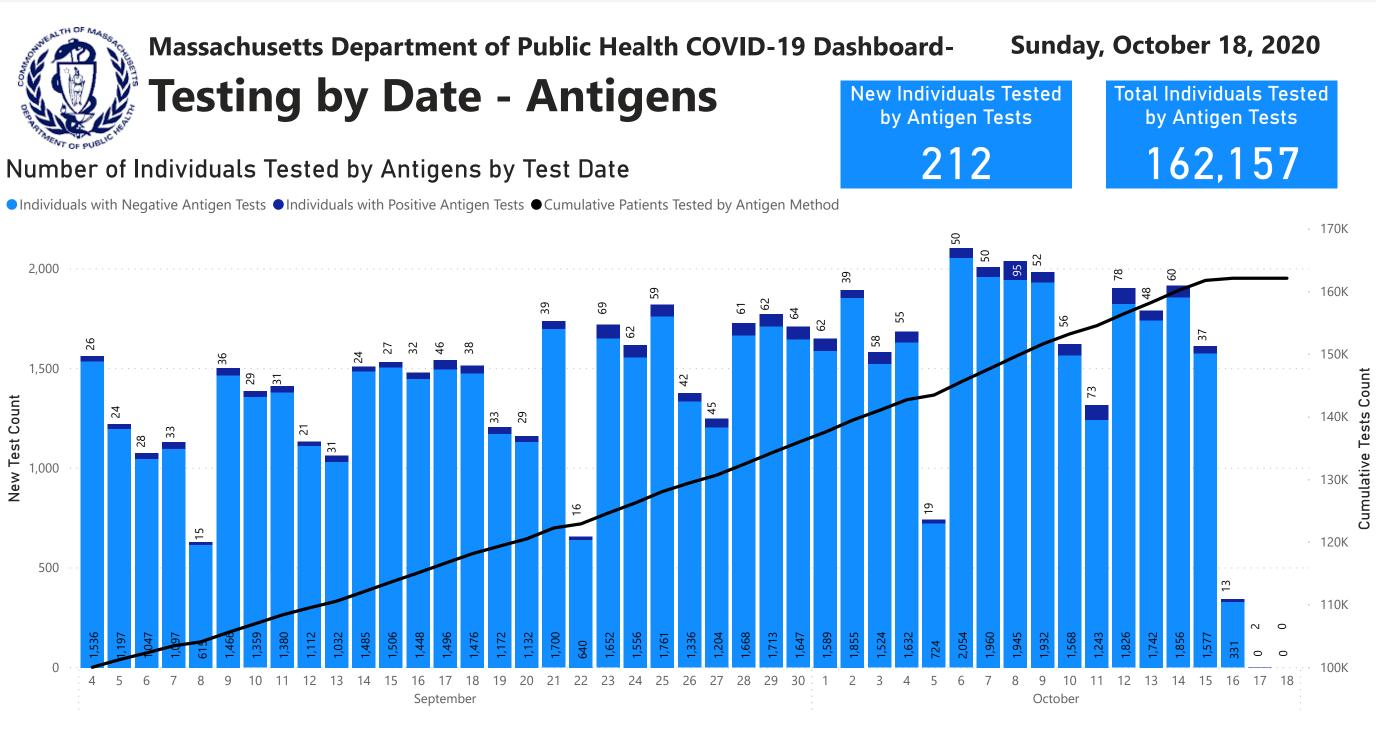
Probable Case Information



Data Sources: COVID-19 Data provided by the Bureau of Infectious Disease and Laboratory Sciences and the Registry of Vital Records and Statistics; Tables and Figures created by the Office of Population Health Note: all data are cumulative and current as of 8:00am on the date at the top of the page. For the COVID-19 probable case definition, please refer to the Glossary on p.4.



Data Sources: COVID-19 Data provided by the Bureau of Infectious Disease and Laboratory Sciences; Tables and Figures created by the Office of Population Health. Note: all data are current as of 8:00am on the date at the top of the page. Data previously shown according to date report received; data now presented according to date the individual was tested. Due to lag in reporting by laboratories, counts for most recent dates are likely to be incomplete. Please note that some individuals have been tested by both molecular and antibody methods.

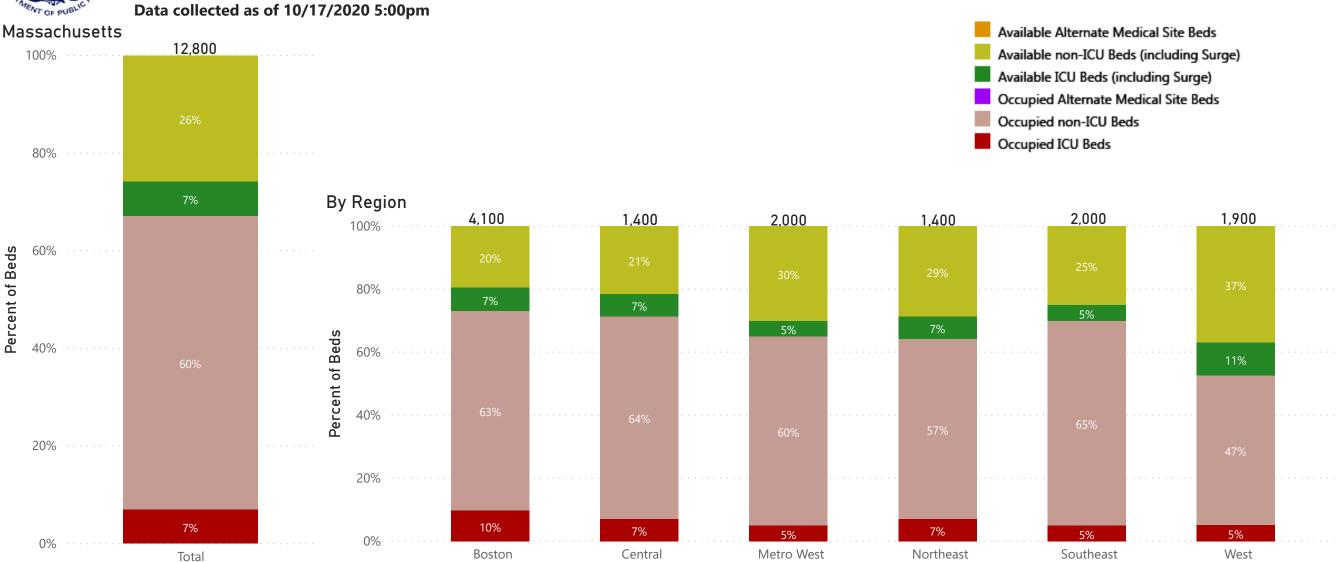


Data Sources: COVID-19 Data provided by the Bureau of Infectious Disease and Laboratory Sciences; Tables and Figures created by the Office of Population Health. Note: all data are current as of 8:00am on the date at the top of the page. Data previously shown according to date report received; data now presented according to date the individual was tested. Due to lag in reporting by laboratories, counts for most recent dates are likely to be incomplete.



Sunday, October 18, 2020

Total Hospital Capacity by Region



Occupancy/ availability as reported by hospitals to DPH.

Regions shown represent EOHHS Regions. Note that total bed estimates may change day-to-day due to hospitals updating surge planning. As of June 16th, data reflects updated data collection methodology and the removal of unstaffed beds from this analysis. Analysis here reflects total beds that hospitals could staff within 12-24 hours. Note: Hospital-reported data included here reflects a transition to new federal reporting standards imposed as of 7/22. As a result, data may not be directly comparable to hospital data reported previously. As of 9/8/20, all observation beds and observation status patients will be included in the Available Non-ICU Beds and Occupied Non-ICU Beds categories.



Sunday, October 18, 2020

COVID Patient Census by Hospital (1/3)

Data collected as of 10/17/2020 5:00pm

Hospital Name	Hospital County	Hospitalized Total COVID patients - suspected and confirmed (including ICU)	Hospitalized COVID patients in ICU - suspected and confirmed
Addison Gilbert Hospital	Essex	0	0
Anna Jaques Hospital	Essex	5	1
Athol Memorial Hospital	Worcester	0	0
Baystate Franklin Medical Center	Franklin	0	0
Baystate Medical Center	Hampden	22	1
Baystate Noble Hospital	Hampden	2	0
Baystate Wing Hospital	Hampden	2	0
Berkshire Medical Center	Berkshire	0	0
Beth Israel Deaconess Hospital - Milton	Norfolk	15	3
Beth Israel Deaconess Hospital - Needham	Norfolk	6	1
Beth Israel Deaconess Hospital - Plymouth	Plymouth	32	1
Beth Israel Deaconess Medical Center	Suffolk	21	5
Beverly Hospital	Essex	3	0
Boston Childrens Hospital*	Suffolk	3	0
Boston Medical Center	Suffolk	43	8
Brigham and Womens - Faulkner	Suffolk	15	1
Brigham and Womens Hospital	Suffolk	17	1
Brockton Hospital	Plymouth	7	3
Cambridge Hospital	Middlesex	14	2
Cape Cod Hospital	Barnstable	0	0
Carney Hospital	Suffolk	5	1
Clinton Hospital	Worcester	0	0
Cooley Dickinson Hospital	Hampshire	0	0

Occupancy/ availability as reported by hospitals to DPH; *Specialty hospital data may be delayed and patient composition may vary.

Note: Hospital-reported data included here reflects a transition to new federal reporting standards imposed as of 7/22. As a result, data may not be directly comparable to hospital data reported previously. As of 9/8/20, patients on an observation stay with confirmed or suspected COVID are included in total COVID hospitalization figures in addition to patients who are admitted. This update will create consistency in reporting and provide a more complete picture of total COVID hospitalizations. Most hospitals were already including observation status patients in their reporting, so this update is not expected to have a significant impact on daily trends.



Sunday, October 18, 2020

COVID Patient Census by Hospital (2/3)

Data collected as of 10/17/2020 5:00pm

Hospital Name	Hospital County	Hospitalized Total COVID patients - suspected and confirmed (including ICU)	Hospitalized COVID patients in ICU - suspected and confirmed
▲ Dana Farber Cancer Institute*	Suffolk	0	0
Emerson Hospital	Middlesex	4	0
Fairview Hospital	Berkshire	0	0
Falmouth Hospital	Barnstable	0	0
Good Samaritan Medical Center	Plymouth	6	1
Harrington Hospital	Worcester	1	1
Health Alliance-Leominster	Worcester	3	1
Heywood Hospital	Worcester	7	1
Holy Family Hospital	Essex	6	5
Holyoke Hospital	Hampden	6	0
Lahey Hospital Burlington	Middlesex	16	1
Lahey Hospital Peabody	Essex	0	0
Lawrence General Hospital	Essex	16	5
Lowell General Hospital	Middlesex	11	4
Marlborough Hospital	Middlesex	2	0
Marthas Vineyard Hospital	Dukes	0	0
Massachusetts Eye and Ear Infirmary*	Suffolk	0	0
Massachusetts General Hospital	Suffolk	26	8
Melrose Wakefield Hospital	Middlesex	3	0
Mercy Medical Center	Hampden	1	1
Merrimack Valley Hospital	Essex	0	0
MetroWest Medical Center Framingham	Middlesex	11	3
MetroWest Medical Center Natick	Middlesex	1	0

Occupancy/ availability as reported by hospitals to DPH; *Specialty hospital data may be delayed and patient composition may vary.

Note: Hospital-reported data included here reflects a transition to new federal reporting standards imposed as of 7/22. As a result, data may not be directly comparable to hospital data reported previously. As of 9/8/20, patients on an observation stay with confirmed or suspected COVID are included in total COVID hospitalization figures in addition to patients who are admitted. This update will create consistency in reporting and provide a more complete picture of total COVID hospitalizations. Most hospitals were already including observation status patients in their reporting, so this update is not expected to have a significant impact on daily trends.



Sunday, October 18, 2020

COVID Patient Census by Hospital (3/3)

Data collected as of 10/17/2020 5:00pm

Milford Regional Medical CenterWorcester20Morton HospitalBristol40Mount Auburn HospitalMiddlesex51Nantucket Cottage HospitalNantucket10Nashoba Valley Medical CenterMiddlesex00New England Baptist HospitalSuffolk00Newton-Wellesley HospitalMiddlesex102North Shore Medical Center SalemEssex61Norwood HospitalNorfolk00Saints Memorial Medical CenterMiddlesex00Saints Memorial Medical CenterMiddlesex00South Shore HospitalNorfolk00South Shore HospitalNorfolk130South Shore HospitalBristol133St Annes HospitalBristol111St Lukes HospitalBristol123Tobey HospitalPlymouth71Tufts Medical CenterSuffolk133UMass Memorial HospitalBristol123Tobey HospitalPlymouth71Tufts Medical CenterSuffolk133UMass Memorial Menorial CampusWorcester42UMass Memorial-Memorial CampusWorcester40UMass Memorial-Memorial CampusWorcester40UMass Memorial-Memorial CampusWorcester40UMass Memorial-Memorial CampusWorcester4 <th>Hospital Name</th> <th>Hospital County</th> <th>Hospitalized Total COVID patients - suspected and confirmed (including ICU)</th> <th>Hospitalized COVID patients in ICU - suspected and confirmed</th>	Hospital Name	Hospital County	Hospitalized Total COVID patients - suspected and confirmed (including ICU)	Hospitalized COVID patients in ICU - suspected and confirmed
Mount Auburn HospitalMiddlesex51Nantucket Cottage HospitalNantucket10Nashoba Valley Medical CenterMiddlesex00New England Baptist HospitalSuffolk00Newton-Wellesley HospitalMiddlesex102North Shore Medical Center SalemEssex61Norwood HospitalNorfolk00Saint Vincent HospitalWorcester94Saints Memorial Medical CenterMiddlesex00South Shore HospitalNorfolk130South Shore HospitalBristol133South Shore HospitalBristol133South Shore HospitalBristol111St Annes HospitalBristol111St Lukes HospitalBristol123Tobey HospitalPlymouth71Tufts Medical CenterSuffolk133UMass Memorial-Memorial CampusWorcester142UMass Memorial-Memorial HospitalBristol133	Milford Regional Medical Center	Worcester	2	0
Nantucket Cottage HospitalNantucket10Nashoba Valley Medical CenterMiddlesex00New England Baptist HospitalSuffolk00Newton-Wellesley HospitalMiddlesex102North Shore Medical Center SalemEssex61Norwood HospitalNorfolk00Saint Vincent HospitalWorcester94Saints Memorial Medical CenterMiddlesex00South Shore HospitalNorfolk130South Shore HospitalNorfolk133South Shore HospitalBristol133St Annes HospitalBristol111St Lukes HospitalBristol111St Lukes HospitalBristol123Tobey HospitalPlymouth71Tufts Medical CenterSuffolk133UMass Memorial-Memorial CampusWorcester142UMass Memorial-Memorial CampusWorcester40	Morton Hospital	Bristol	4	0
Nashoba Valley Medical CenterMiddlesex00New England Baptist HospitalSuffolk00Newton-Wellesley HospitalMiddlesex102North Shore Medical Center SalemEssex61Norwood HospitalNorfolk00Saint Vincent HospitalWorcester94Saints Memorial Medical CenterMiddlesex00South Shore HospitalNorfolk130South Shore HospitalNorfolk133Southcoast Charlton Memorial HospitalBristol133St Annes HospitalBristol101St Lukes HospitalBristol111St Lukes HospitalBristol123Tobey HospitalPlymouth71Tufts Medical CenterSuffolk133UMass Memorial-Memorial CampusWorcester142UMass Memorial-University CampusWorcester40	Mount Auburn Hospital	Middlesex	5	1
New England Baptist HospitalSuffolk00Newton-Wellesley HospitalMiddlesex102North Shore Medical Center SalemEssex61Norwood HospitalNorfolk00Saint Vincent HospitalWorcester94Saints Memorial Medical CenterMiddlesex00South Shore HospitalNorfolk130South Shore HospitalBristol133St Annes HospitalBristol00St Lizabeths Medical CenterSuffolk101St Lukes HospitalBristol111St Lukes HospitalBristol123Tobey HospitalPlymouth71Tufts Medical CenterSuffolk133UMass Memorial-Memorial GampusWorcester142UMass Memorial-University CampusWorcester40	Nantucket Cottage Hospital	Nantucket	1	0
Newton-Wellesley HospitalMiddlesex102North Shore Medical Center SalemEssex61Norwood HospitalNorfolk00Saint Vincent HospitalWorcester94South Shore HospitalNorfolk130South Shore HospitalNorfolk130South Shore HospitalBristol133Southcoast Charlton Memorial HospitalBristol00St Annes HospitalBristol00St Lukes HospitalBristol101St Lukes HospitalBristol123Tobey HospitalPlymouth71Tufts Medical CenterSuffolk133UMass Memorial-Memorial CampusWorcester142UMass Memorial-University CampusWorcester40	Nashoba Valley Medical Center	Middlesex	0	0
North Shore Medical Center SalemEssex61Norwood HospitalNorfolk00Saint Vincent HospitalWorcester94Saints Memorial Medical CenterMiddlesex00South Shore HospitalNorfolk130South Coast Charlton Memorial HospitalBristol133St Annes HospitalBristol00St Likes HospitalBristol101St Lukes HospitalBristol111Study Memorial HospitalBristol123Tobey HospitalPlymouth71Tufts Medical CenterSuffolk133UMass Memorial-Memorial CampusWorcester142UMass Memorial-University CampusWorcester40	New England Baptist Hospital	Suffolk	0	0
Norwood HospitalNorfolk0Saint Vincent HospitalWorcester94Saints Memorial Medical CenterMiddlesex00South Shore HospitalNorfolk130South Coast Charlton Memorial HospitalBristol133St Annes HospitalBristol00St Elizabeths Medical CenterSuffolk101St Lukes HospitalBristol111St Lukes HospitalBristol123Tobey HospitalPlymouth71Tufts Medical CenterSuffolk133UMass Memorial-Memorial CampusWorcester142UMass Memorial-University CampusWorcester40	Newton-Wellesley Hospital	Middlesex	10	2
Saint Vincent HospitalWorcester94Saints Memorial Medical CenterMiddlesex00South Shore HospitalNorfolk130Southcoast Charlton Memorial HospitalBristol133St Annes HospitalBristol00St Elizabeths Medical CenterSuffolk101St Lukes HospitalBristol111St Lukes HospitalBristol123Tobey HospitalPlymouth71Tufts Medical CenterSuffolk133UMass Memorial-Memorial CampusWorcester142UMass Memorial-University CampusWorcester40	North Shore Medical Center Salem	Essex	6	1
Saints Memorial Medical CenterMiddlesex0South Shore HospitalNorfolk130South Coast Charlton Memorial HospitalBristol133St Annes HospitalBristol00St Elizabeths Medical CenterSuffolk101St Lukes HospitalBristol111St Lukes HospitalBristol123Sturdy Memorial HospitalBristol123Tobey HospitalPlymouth71Tufts Medical CenterSuffolk133UMass Memorial-Memorial CampusWorcester142UMass Memorial-University CampusWorcester40	Norwood Hospital	Norfolk	0	0
South Shore HospitalNorfolk130Southcoast Charlton Memorial HospitalBristol133St Annes HospitalBristol00St Elizabeths Medical CenterSuffolk101St Lukes HospitalBristol111St Lukes HospitalBristol123Tobey HospitalPlymouth71Tufts Medical CenterSuffolk133UMass Memorial-Memorial CampusWorcester142UMass Memorial-University CampusWorcester40	Saint Vincent Hospital	Worcester	9	4
Southcoast Charlton Memorial HospitalBristol133St Annes HospitalBristol00St Elizabeths Medical CenterSuffolk101St Lukes HospitalBristol111Sturdy Memorial HospitalBristol123Tobey HospitalPlymouth71Tufts Medical CenterSuffolk133UMass Memorial-Memorial CampusWorcester142UMass Memorial-University CampusWorcester40	Saints Memorial Medical Center	Middlesex	0	0
St Annes HospitalBristol0St Elizabeths Medical CenterSuffolk101St Lukes HospitalBristol111Sturdy Memorial HospitalBristol123Tobey HospitalPlymouth71Tufts Medical CenterSuffolk133UMass Memorial-Memorial CampusWorcester142UMass Memorial-University CampusWorcester40	South Shore Hospital	Norfolk	13	0
St Elizabeths Medical CenterSuffolk101St Lukes HospitalBristol111Sturdy Memorial HospitalBristol123Tobey HospitalPlymouth71Tufts Medical CenterSuffolk133UMass Memorial-Memorial CampusWorcester142UMass Memorial-University CampusWorcester40	Southcoast Charlton Memorial Hospital	Bristol	13	3
St Lukes HospitalBristol111Sturdy Memorial HospitalBristol123Tobey HospitalPlymouth71Tufts Medical CenterSuffolk133UMass Memorial-Memorial CampusWorcester142UMass Memorial-University CampusWorcester40	St Annes Hospital	Bristol	0	0
Sturdy Memorial HospitalBristol123Tobey HospitalPlymouth71Tufts Medical CenterSuffolk133UMass Memorial-Memorial CampusWorcester142UMass Memorial-University CampusWorcester40	St Elizabeths Medical Center	Suffolk	10	1
Tobey HospitalPlymouth71Tufts Medical CenterSuffolk133UMass Memorial-Memorial CampusWorcester142UMass Memorial-University CampusWorcester40	St Lukes Hospital	Bristol	11	1
Tufts Medical CenterSuffolk133UMass Memorial-Memorial CampusWorcester142UMass Memorial-University CampusWorcester40	Sturdy Memorial Hospital	Bristol	12	3
UMass Memorial-Memorial CampusWorcester142UMass Memorial-University CampusWorcester40	Tobey Hospital	Plymouth	7	1
UMass Memorial-University Campus Worcester 4 0	Tufts Medical Center	Suffolk	13	3
	UMass Memorial-Memorial Campus	Worcester	14	2
Winchester Hospital Middlesex 17 2	UMass Memorial-University Campus	Worcester	4	0
	Winchester Hospital	Middlesex	17	2

Occupancy/ availability as reported by hospitals to DPH; *Specialty hospital data may be delayed and patient composition may vary.

Note: Hospital-reported data included here reflects a transition to new federal reporting standards imposed as of 7/22. As a result, data may not be directly comparable to hospital data reported previously. As of 9/8/20, patients on an observation stay with confirmed or suspected COVID are included in total COVID hospitalization figures in addition to patients who are admitted. This update will create consistency in reporting and provide a more complete picture of total COVID hospitalizations. Most hospitals were already including observation status patients in their reporting, so this update is not expected to have a significant impact on daily trends.



Massachusetts Department of Public Health COVID-19 Dashboard- Sunday, October 18, 2020 Department of Corrections Data

Department of Corrections data as required by Chapter 93 of the Acts of 2020, previously found on this page, are available at <u>https://www.mass.gov/guides/doc-coronavirus-information-guide</u> and on the dashboard website: <u>https://www.mass.gov/info-details/covid-19-response-reporting</u> under "Additional COVID-19 data."

Direct links to the DOC information found on those pages include:

- -Inmate data https://www.mass.gov/info-details/doc-covid-19-inmate-dashboard
- -Staff data <u>https://www.mass.gov/lists/doc-covid-19-staff-testing-reports</u>
- -Inmate Housing Reports https://www.mass.gov/lists/doc-covid-19-institution-cell-housing-reports