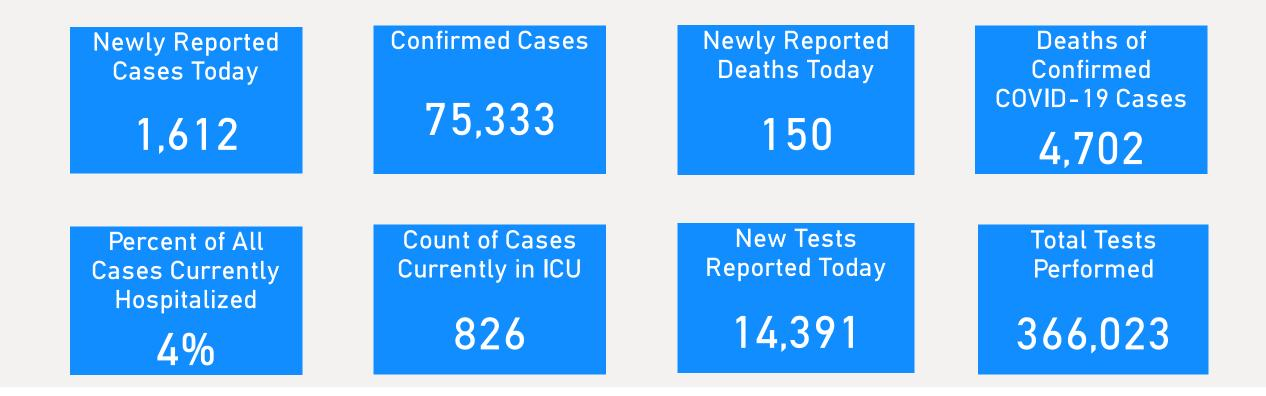


## Massachusetts Department of Public Health COVID-19 Dashboard - Friday, May 08, 2020 Overview

This COVID-19 dashboard presents data in an easy to interpret way and enhances the information provided in the previous daily reports with trends and situational insights into the epidemic. While this dashboard includes the same information from the daily reports, it presents new visuals of data and displays trends over time.



Data Sources: COVID-19 Data provided by the Bureau of Infectious Disease and Laboratory Sciences, the Registry of Vital Records and Statistics, and MDPH survey of hospitals (hospital survey data are self-reported); Tables and Figures created by the Office of Population Health.

Note: all data are cumulative and current as of 10:00am on the date at the top of the page for all statistics except current hospitalizations/hospitalization trends, which are current as of 12:00pm.

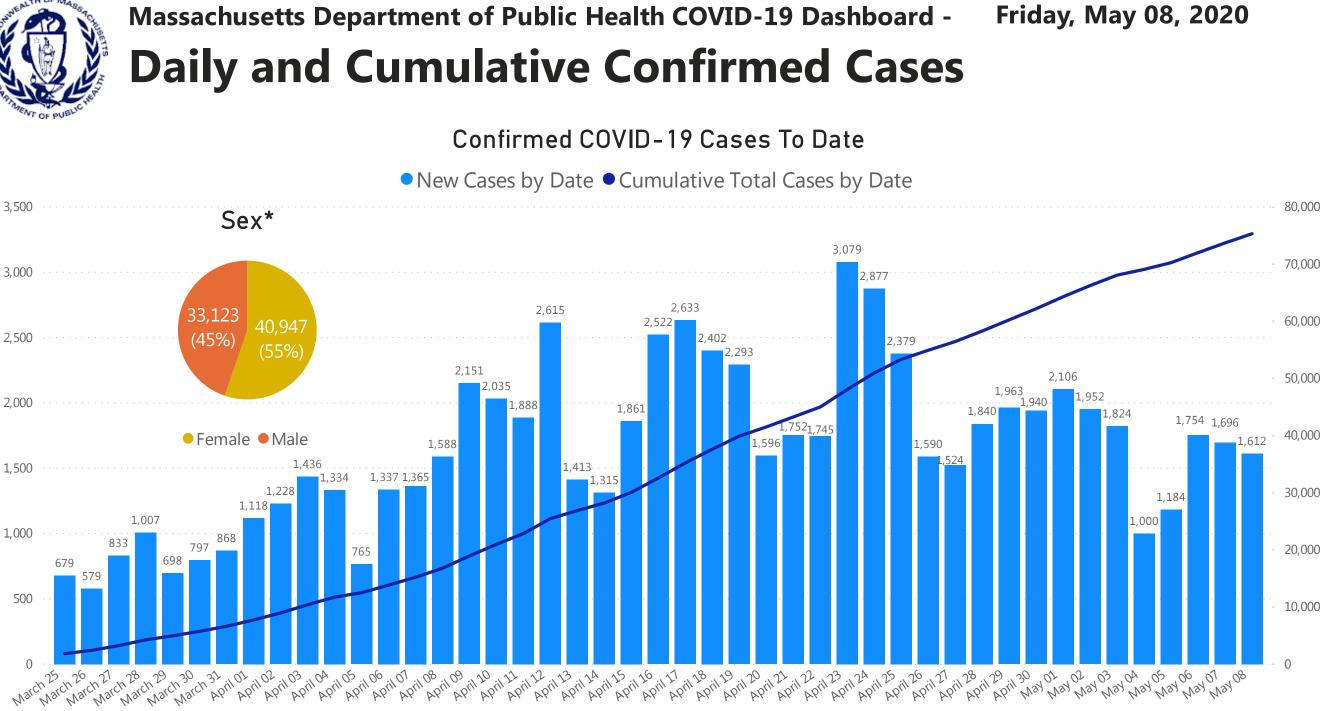


## Massachusetts Department of Public Health COVID-19 Dashboard - Friday, May 08, 2020 Table of Contents

Daily and Cumulative Confirmed Cases	Page 3
Daily and Cumulative Confirmed Cases Testing by Date	Page 4
Cases and Case Growth by County	Page 5
Prevalence by County	Page 6
Daily and Cumulative COVID-19 Hospitalizations	
Daily and Cumulative Deaths	Page 8
Cases and Case Rate by Age Group	Page 9
Hospitalizations & Hospitalization Rate by Age Group	Page 10
Deaths and Death Rate by Age Group	Page 11
Deaths and Death Rate by County	Page 12
Deaths by Sex, Previous Hospitalization, & Underlying Conditions	Page 13
Cases, Hospitalizations, & Deaths by Race/Ethnicity	
COVID-19 Cases in Long-Term Care (LTC) Facilities	Page 15
Total Hospital Capacity by Region	Page 16
COVID-19 Cases in Long-Term Care (LTC) Facilities Total Hospital Capacity by Region COVID Patient Census by Hospital	Page 17
Nursing Homes, Rest Homes, and Skilled Nursing Facilities with 2+ Known COVID Cases	
Assisted Living Residences with 2+ Known COVID Cases	Page 25
Daily Nursing Home, Rest Home, and Assisted Living Residence Testing Program	
PPE Distribution by Recipient Type and Geography	



New Case Count



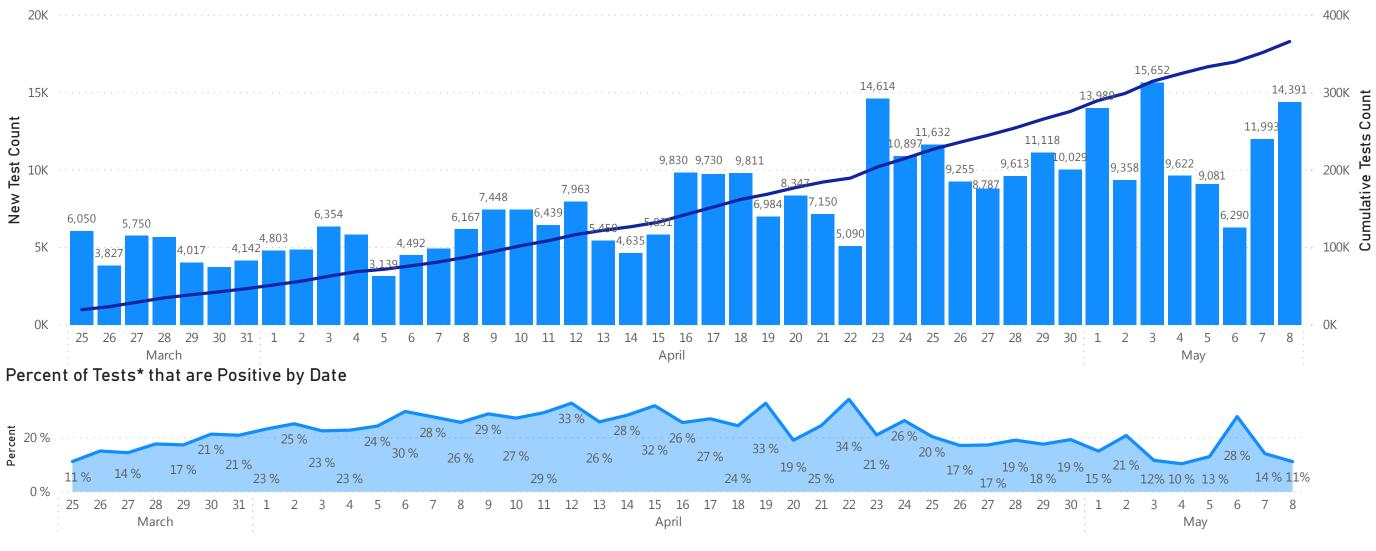
Data Sources: COVID-19 Data provided by the Bureau of Infectious Disease and Laboratory Sciences; Tables and Figures created by the Office of Population Health. Note: all data are cumulative and current as of 10:00am on the date at the top of the page; \*Excludes unknown values

# RUTH OF MASS

## Massachusetts Department of Public Health COVID-19 Dashboard - Friday, May 08, 2020 **Testing by Date**

#### Number of Tests\* Performed by Date

● New Tests Performed by Date ● Cumulative Tests Performed by Date

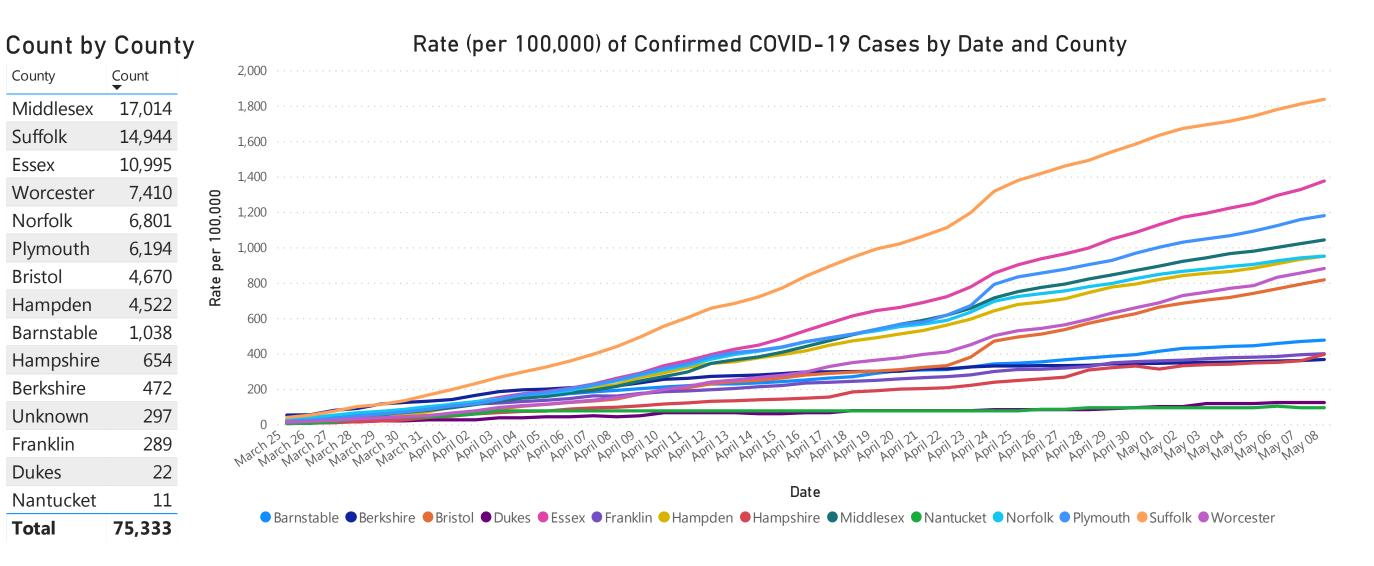


Data Sources: COVID-19 Data provided by the Bureau of Infectious Disease and Laboratory Sciences; Tables and Figures created by the Office of Population Health. Note: all data are cumulative and current as of 10:00am on the date at the top of the page; \*The on-site mobile testing (nursing homes, assisted living residence, etc.) program launched as a pilot on 3/31, increasing daily capacity throughout the first week of April, and began testing at full facilities on April 9th.



Massachusetts Department of Public Health COVID-19 Dashboard - Friday, May 08, 2020

# **Cases and Case Growth by County**

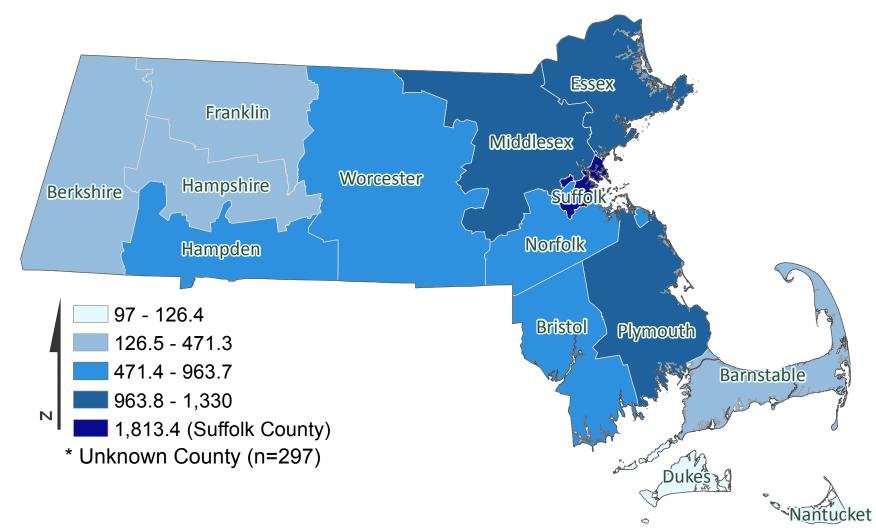


Data Sources: COVID-19 Data provided by the Bureau of Infectious Disease and Laboratory Sciences; County Population Estimates 2011-2018: Small Area Population Estimates 2011-2020, version 2018, Massachusetts Department of Public Health, Bureau of Environmental Health; Tables and Figures created by the Office of Population Health. Note: all data are cumulative and current as of 10:00am on the date at the top of the page.



## Massachusetts Department of Public Health COVID-19 Dashboard - Friday, May 8, 2020 Prevalence by County

Rate (per 100,000) of Confirmed COVID-19 Cases by County (n=75,333)\*



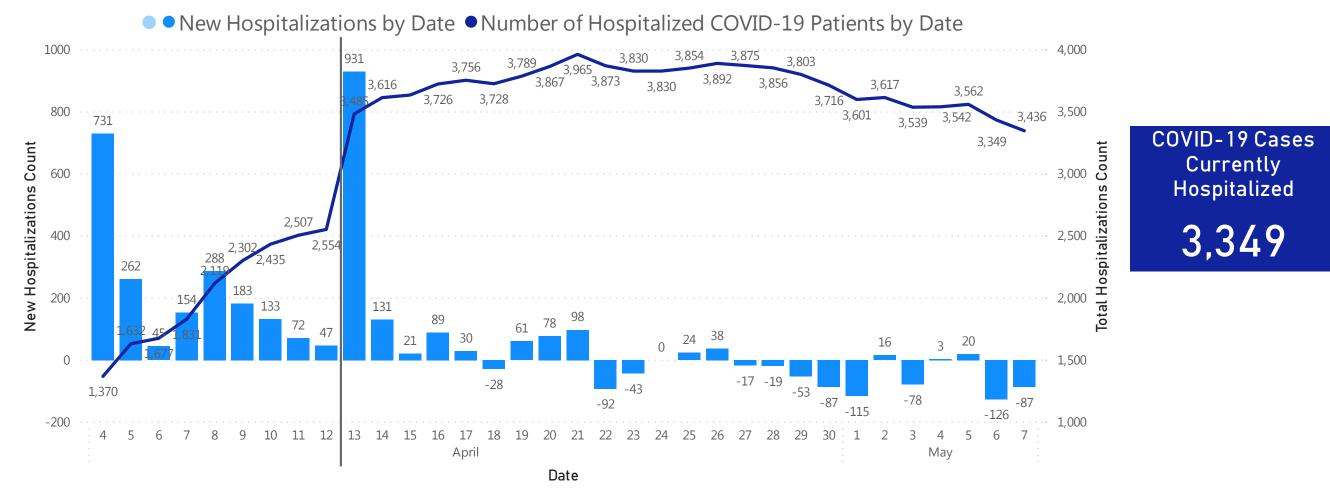
Data Sources: COVID-19 Data provided by the Bureau of Infectious Disease and Laboratory Sciences; Map created by the Office of Population Health; County Population Estimates 2011-2018: Small Area Population Estimates 2011-2020, version 2018, Massachusetts Department of Public Health, Bureau of Environmental Health; Note: All data are cumulative and current as of 10:00 am on the date at the top of the page.

6



# Massachusetts Department of Public Health COVID-19 Dashboard - Friday, May 08, 2020 Daily and Cumulative COVID-19 Hospitalizations

#### Patients Reported as Hospitalized\* with COVID-19 by Date



Data Sources: COVID-19 Data provided by the Bureau of Infectious Disease and Laboratory Sciences and MDPH survey of hospitals (hospital survey data are self-reported); Tables and Figures created by the Office of Population Health.

Notes: data are current as of 12:00pm on the date at the top of the page; \*prior to 4/13 only confirmed cases were included in the hospitalization count data (light blue bars); starting 4/13 both confirmed and suspected cases are included (dark blue bars).

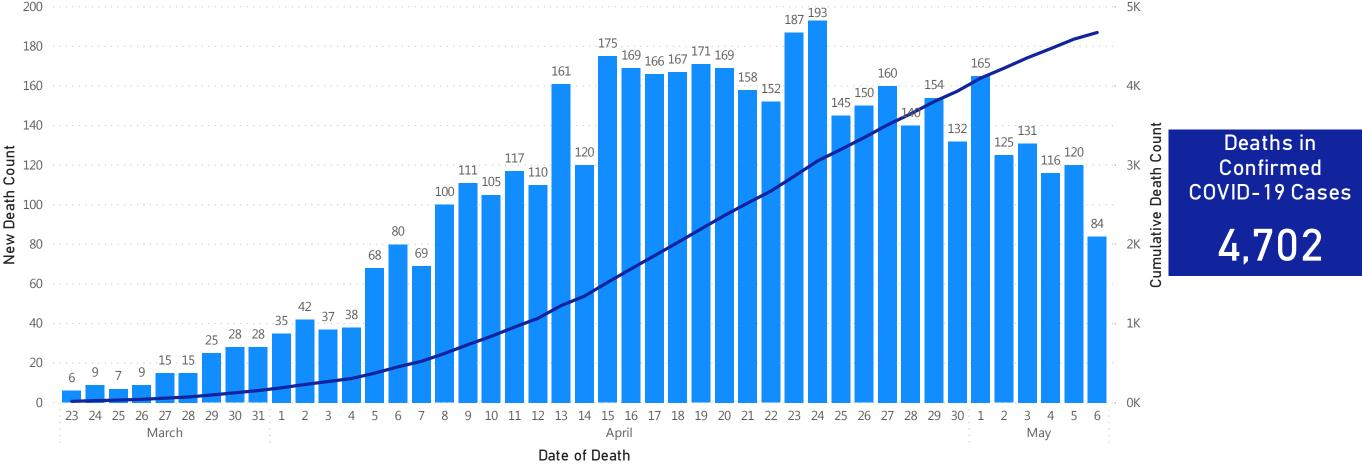


Massachusetts Department of Public Health COVID-19 Dashboard - Friday, May 08, 2020

# **Daily and Cumulative Deaths**

Deaths\* in Confirmed COVID-19 Cases by Date of Death



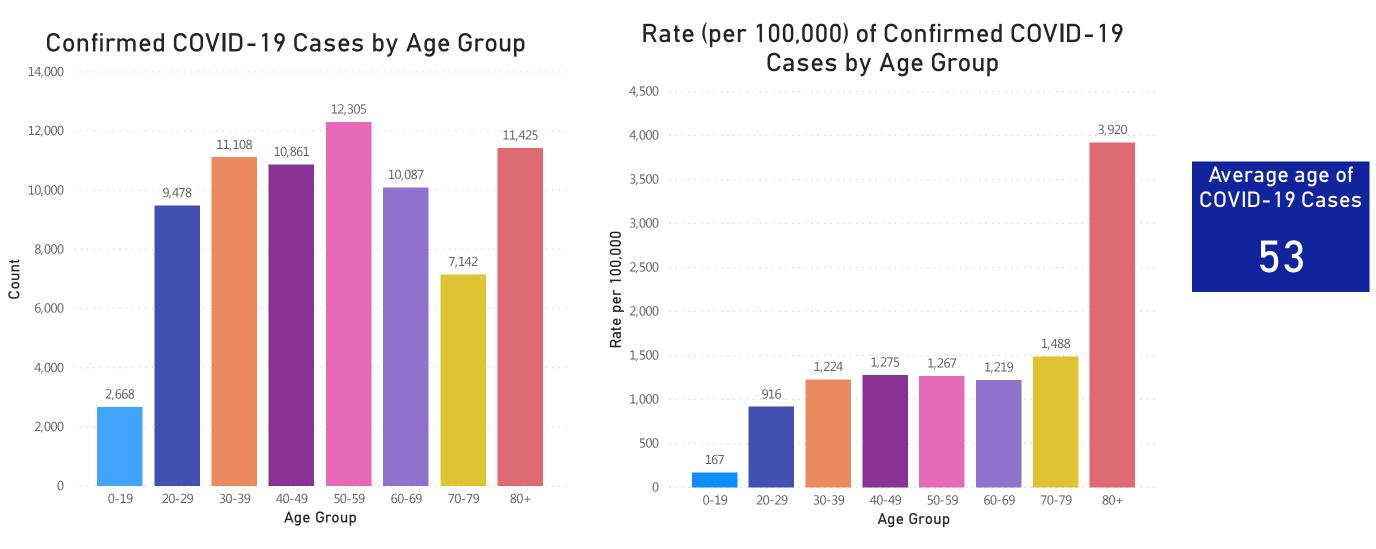


Data Sources: COVID-19 Data provided by the Bureau of Infectious Disease and Laboratory Sciences and the Registry of Vital Records and Statistics; Tables and Figures created by the Office of Population Health Note: all data are cumulative and current as of 10:00am on the date at the top of the page; \*Counts on the trend chart do not match total number of deaths reported, as there is a several day lag in reporting by date of death.



Massachusetts Department of Public Health COVID-19 Dashboard - Friday, May 08, 2020

# **Cases and Case Rate by Age Group**



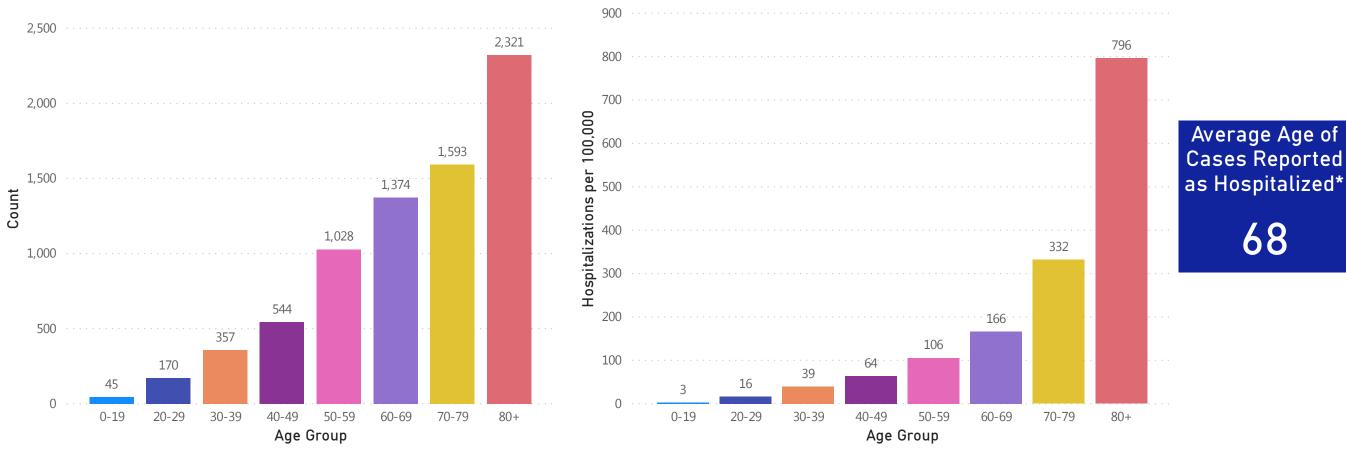
Data Sources: COVID-19 Data provided by the Bureau of Infectious Disease and Laboratory Sciences, Population Estimates 2011-2018: Small Area Population Estimates 2011-2020, version 2018; Tables and Figures created by the Office of Population Health.

Note: all data are cumulative and current as of 10:00am on the date at the top of the page



## Massachusetts Department of Public Health COVID-19 Dashboard - Friday, May 08, 2020 Hospitalizations & Hospitalization Rate by Age Group

Confirmed COVID-19 Cases Reported as Hospitalized\* by Age Group Rate (per 100,000) of Confirmed COVID-19 Cases Reported as Hospitalized\* by Age Group



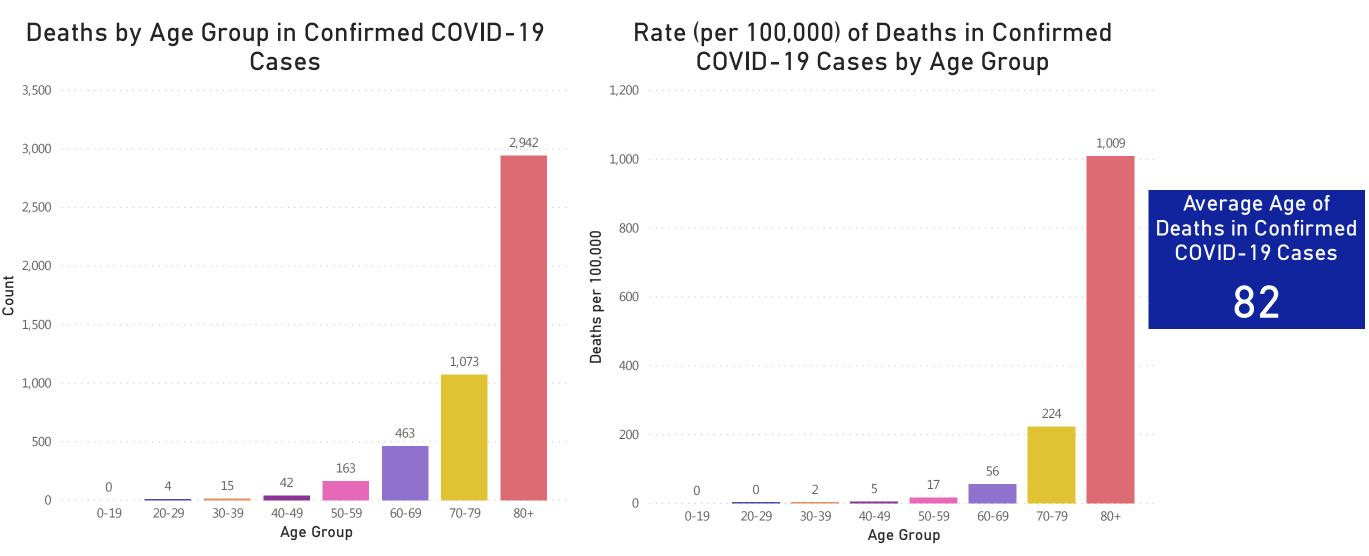
Data Sources: COVID-19 Data provided by the Bureau of Infectious Disease and Laboratory Sciences; Population Estimates 2011-2018: Small Area Population Estimates 2011-2020, version 2018; ; Tables and Figures created by the Office of Population Health.

Notes: all data are cumulative and current as of 10:00am on the date at the top of the page; \*Hospitalization refers to status at any point in time, not necessarily the current status of the patient, demographic data on hospitalized patients collected retrospectively; analysis does not include all hospitalized patients and may not add up to data totals from hospital surveys



Massachusetts Department of Public Health COVID-19 Dashboard - Friday, May 08, 2020

# **Deaths and Death Rate by Age Group**

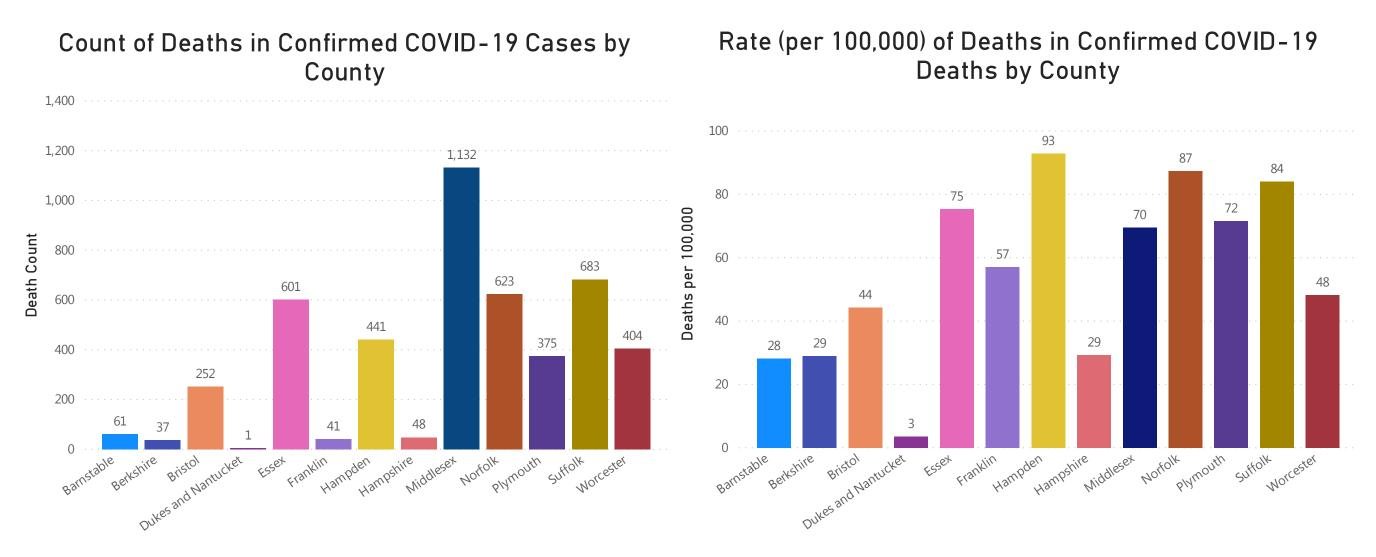


Data Sources: COVID-19 Data provided by the Bureau of Infectious Disease and Laboratory Sciences and the Registry of Vital Records and Statistics; Population Estimates 2011-2018: Small Area Population Estimates 2011-2020, version 2018; Tables and Figures created by the Office of Population Health. Note: all data are cumulative and current as of 10:00am on the date at the top of the page



Massachusetts Department of Public Health COVID-19 Dashboard - Friday, May 08, 2020

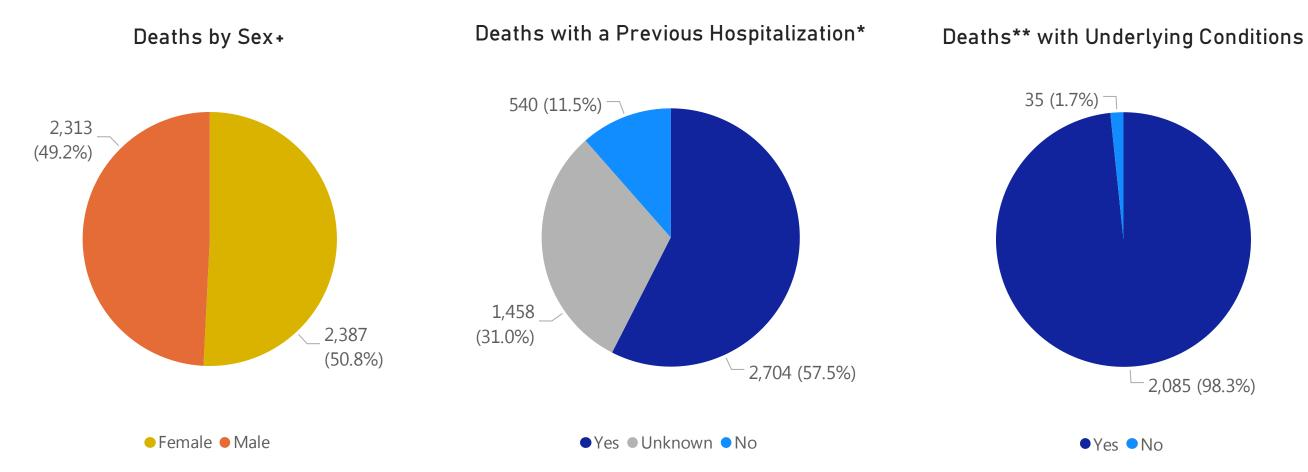
# **Deaths and Death Rate by County**



Data Sources: COVID-19 Data provided by the Bureau of Infectious Disease and Laboratory Sciences; County Population Estimates 2011-2018: Small Area Population Estimates 2011-2020, version 2018, Massachusetts Department of Public Health, Bureau of Environmental Health; Tables and Figures created by the Office of Population Health. Note: all data are cumulative and current as of 10:00am on the date at the top of the page



# Massachusetts Department of Public Health COVID-19 Dashboard - Friday, May 08, 2020 Deaths by Sex, Previous Hospitalization, & Underlying Conditions



Data Sources: COVID-19 Data provided by the Bureau of Infectious Disease and Laboratory Sciences and the Registry of Vital Records and Statistics; Demographic data on hospitalized patients collected retrospectively; analysis does not include all hospitalized patients and may not add up to data totals from hospital survey; Tables and Figures created by the Office of Population Health. Note: all data are cumulative and current as of 10:00am on the date at the top of the page; \*Hospitalized at any point in time, not necessarily the current status; \*\*Only includes data from deaths following completed investigation, figures are updates as additional investigations are completed; + Excludes unknown values



## Massachusetts Department of Public Health COVID-19 Dashboard - Friday, May 08, 2020 Cases, Hospitalizations, & Deaths by Race/Ethnicity

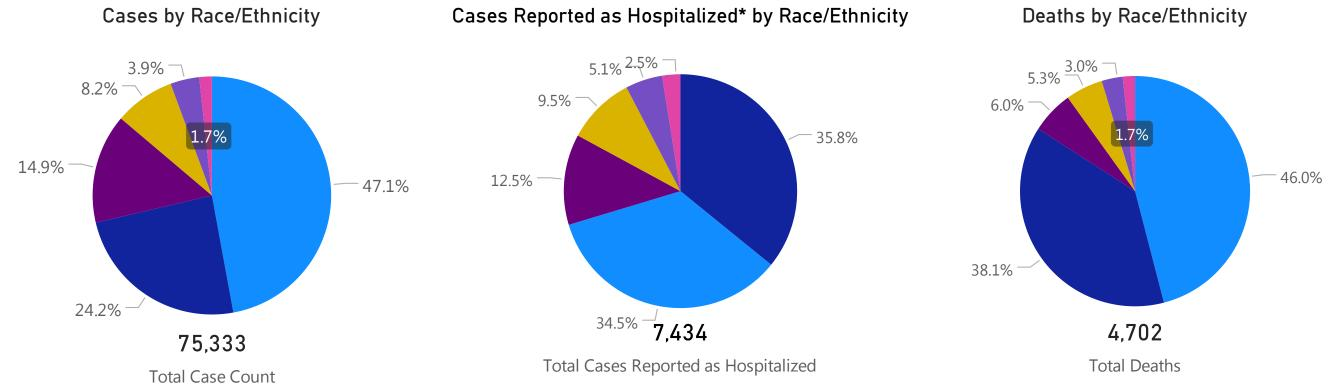
The following caveats apply to these data:

1. Information on race and ethnicity is collected and reported by laboratories, healthcare providers and local boards of health and may or may not reflect self-report by the individual case.

2. If no information is provided by any reporter on a case's race or ethnicity, DPH classifies it as missing.

A classification of unknown indicates the reporter did not know the race and ethnicity of the individual, the individual refused to provide information, or that the originating system does not capture the information.
Other indicates multiple races or that the originating system does not capture the information.

**Note**: COVID-19 testing is currently conducted by dozens of private labs, hospitals, and other partners and the Department of Public Health is working with these organizations and to improve data reporting by race and ethnicity, to better understand where, and on whom, the burden of illness is falling so the Commonwealth can respond more effectively. On 4/8, the Commissioner of Public Health issued an Order related to collecting complete demographic information for all confirmed and suspected COVID-19 patients.



● Hispanic ● Non-Hispanic Asian ● Non-Hispanic Black/African American ● Non-Hispanic Other ● Non-Hispanic White ● Unknown/Missing

Data Sources: COVID-19 Data provided by the Bureau of Infectious Disease and Laboratory Sciences and the Registry of Vital Records and Statistics; Demographic data on hospitalized patients collected retrospectively; analysis does not include all hospitalized patients and may not add up to data totals from hospital survey; Tables and Figures created by the Office of Population Health.

Note: all data are cumulative and current as of 10:00am on the date at the top of the page; \*Hospitalization refers to status at any point in time, not necessarily the current status of the patient/demographic data on hospitalized patients collected retrospectively; analysis does not include all hospitalized patients and may not add up to data totals from hospital surveys



## Massachusetts Department of Public Health COVID-19 Dashboard - Friday, May 08, 2020 COVID-19 Cases in Long-Term Care (LTC) Facilities

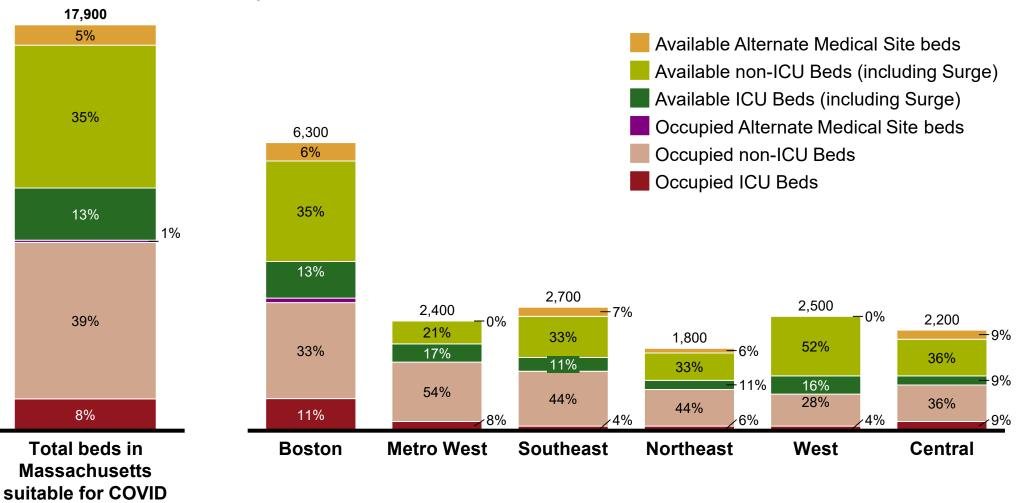


Data Sources: COVID-19 Data provided by the Bureau of Infectious Disease and Laboratory Sciences and the Registry of Vital Records and Statistics; Tables and Figures created by the Office of Population Health Note: all data are cumulative and current as of 10:00am on the date at the top of the page



#### Massachusetts Department of Public Health COVID-19 Dashboard – Friday, May 8, 2020 Total Hospital Capacity by Region

Data collected as of 5/7/2020 5:00pm



Occupancy/ availability as reported by hospitals to DPH.

Regions shown represent EOHHS Regions. Note that total bed estimates may change day-to-day due to hospitals updating surge planning. This data includes 4,700 unstaffed surge beds.



#### Massachusetts Department of Public Health COVID-19 Dashboard – Friday, May 8, 2020 COVID Patient Census by Hospital (1/2)

Data collected as of 5/7/2020 5:00pm

		Hospitalized Total COVID	
	Hospital county	patients - suspected and	Hospitalized COVID Patients in
Hospital Name	and zip code	confirmed (including ICU)	ICU - suspected and confirmed
Addison Gilbert Hospital	Essex - 01930	0	0
Anna Jaques Hospital	Essex - 01950	19	4
Athol Memorial Hospital	Worcester - 01331	0	0
Baystate Franklin Medical Center	Franklin - 01301	3	0
Baystate Medical Center	Hampden - 01199	95	12
Baystate Noble Hospital	Hampden - 01085	3	0
Baystate Wing Hospital	Hampden - 01069	6	0
Berkshire Medical Center	Berkshire - 01201	8	2
Beth Israel Deaconess Hospital - Milton	Norfolk - 02186	27	6
Beth Israel Deaconess Hospital - Needham	Norfolk - 02492	24	4
Beth Israel Deaconess Hospital - Plymouth	Plymouth - 02360	66	6
Beth Israel Deaconess Medical Center	Suffolk - 02215	233	76
Beverly Hospital	Essex - 01915	87	8
Boston Childrens Hospital	Suffolk - 02115	20	3
Boston Medical Center	Suffolk - 02118	219	53
Brigham and Womens - Faulkner	Suffolk - 02130	45	5
Brigham and Womens Hospital	Suffolk - 02115	137	55
Brockton Hospital	Plymouth - 02302	77	13
Cambridge Hospital	Middlesex - 02139	66	13
Cape Cod Hospital	Barnstable - 02601	19	6
Carney Hospital	Suffolk - 02124	52	12
Clinton Hospital	Worcester-01510	0	0
Cooley Dickinson Hospital	Hampshire - 01060	20	3
Emerson Hospital	Middlesex - 01742	44	5
Fairview Hospital	Berkshire - 01230	3	1
Falmouth Hospital	Barnstable - 02540	3	0
Good Samaritan Medical Center	Plymouth - 02301	68	11
Harrington Hospital	Worcester - 01550	5	1
Health Alliance-Leominster	Worcester - 01453	22	3
Heywood Hospital	Worcester - 01440	2	0
Holy Family Hospital	Essex - 01844	68	21
Holyoke Hospital	Hampden - 01040	29	3
Lahey Hospital Burlington	Middlesex - 01805	110	49



#### Massachusetts Department of Public Health COVID-19 Dashboard – Friday, May 8, 2020 COVID Patient Census by Hospital (2/2)

Data collected as of 5/7/2020 5:00pm

	suspected and I (including ICU) 0 71 87	Hospitalized COVID Patients in ICU - suspected and confirmed
Lahey Hospital Peabody Essex - 01960	0 71	0
	71	
Lawrence General Hospital Essex - 01841		
	07	16
Lowell General Hospital Middlesex - 01854	87	24
Marlborough Hospital Middlesex - 01752	26	11
Marthas Vineyard Hospital Dukes - 02557	0	0
Massachusetts Eye and Ear Infirmary Suffolk - 02114	6	0
Massachusetts General Hospital Suffolk - 02114	328	110
Melrose Wakefield Hospital Middlesex - 02176	55	9
Mercy Medical Center Hampden - 01104	35	11
Merrimack Valley Hospital Essex - 01830	0	0
MetroWest Medical Center Framingham Middlesex - 01702	52	4
MetroWest Medical Center Natick Middlesex - 01760	6	1
Milford Regional Medical Center Worcester - 01757	41	7
Morton Hospital Bristol - 02780	54	8
Mount Auburn Hospital Middlesex - 02138	60	9
Nantucket Cottage Hospital Nantucket - 02554	0	0
Nashoba Valley Medical Center Middlesex - 01432	0	0
New England Baptist Hospital Suffolk - 02120	0	0
Newton-Wellesley Hospital Middlesex - 02462	74	10
North Shore Medical Center Salem Essex - 01970	103	24
Norwood Hospital Norfolk - 02062	42	5
Saint Vincent Hospital Worcester - 01608	73	15
Saints Memorial Medical Center Middlesex - 01852	0	0
South Shore Hospital Norfolk - 02190	97	14
Southcoast Charlton Memorial Hospital Bristol - 02720	48	13
St Annes Hospital Bristol - 02721	12	0
St Elizabeths Medical Center Suffolk - 02135	44	20
St Lukes Hospital Bristol - 02740	81	15
Sturdy Memorial Hospital Bristol - 02703	33	5
Tobey Hospital Plymouth - 02571	26	4
Tufts Medical Center Suffolk - 02111	68	39
UMass Memorial-Memorial Campus Worcester - 01605	91	22
UMass Memorial-University Campus Worcester - 01655	96	49
Winchester Hospital Middlesex - 01890	60	6



#### Massachusetts Department of Public Health COVID-19 Dashboard – Friday, May 8, 2020 Nursing Homes, Rest Homes, and Skilled Nursing Facilities With 2+ Known COVID Cases (1/6)

		Total	Number of			Total	Number of
		Licensed	l confirmed			Licensed	confirmed
Facility	County	Beds	cases <sup>1</sup>	Facility	County	Beds	cases <sup>1</sup>
16 Acres Healthcare Center	Hampden County	120	>30	Beaumont at University Campus	Worcester County	164	10-30
Aberjona Nursing Center	Middlesex County	123	>30	Belmont Manor Nursing Home	Middlesex County	156	>30
Academy Manor	Essex County	174	>30	Belvidere Health Center	Middlesex County	115	10-30
Advinia Care	Essex County	123	>30	Benchmark SNR Living at the Commons	Middlesex County	81	10-30
Advinia Care at Wilmington	Middlesex County	142	>30	Benjamin Healthcare Center	Suffolk County	205	>30
Advocate Health Care	Suffolk County	190	>30	Bethany Skilled Nursing Facility	Middlesex County	169	>30
Agawam Health Care	Hampden County	176	<10	Blair House of Milford	Worcester County	73	>30
Alden Court Nursing Care & Rehab	Bristol County	142	10-30	Blaire House at Tewksbury	Middlesex County	131	>30
Alliance Health at Abbott	Essex County	55	10-30	Blaire House of Worcester	Worcester County	75	10-30
Alliance Health at Baldwinville	Worcester County	94	>30	Blue Hills Health and Rehab Stoughton	Norfolk County	92	>30
Alliance Health at Braintree	Norfolk County	101	>30	Blueberry Hill Rehabilitation and Healthcare Center	Essex County	132	>30
Alliance Health at Devereux	Essex County	64	>30	Bostonian Nursing and Rehab	Suffolk County	121	<10
Alliance Health at Marina Bay	Norfolk County	167	>30	Bourne Manor Extended Care Facility	Barnstable County	142	<10
Alliance Health at Rosewood	Essex County	135	>30	Braintree Manor HealthCare	Norfolk County	177	>30
Alliance Health at West Acres	Plymouth County	130	>30	Brandon Woods Dartmouth	Bristol County	118	>30
Armenian Nursing & Rehab Center	Suffolk County	83	>30	Briarwood Rehabilitation & Healthcare Center	Norfolk County	120	>30
Attleboro Health Care	Bristol County	120	>30	Brighton House Rehabiliation & Nursing Center	Suffolk County	78	>30
Baker-Katz Skilled Nursing and Rehab	Essex County	77	>30	Brockton Health Center	Plymouth County	123	>30
Bay Path	Plymouth County	120	<10	Brush Hill Care Center	Norfolk County	160	>30
Baypointe Rehab Center	Plymouth County	169	>30	Buckley-Greenfield Healthcare Center	Franklin County	120	>30
Bear Hill Rehabilitation and Nursing Center	Middlesex County	169	>30	Cambridge Rehab & Nursing Center	Middlesex County	83	>30
Bear Mountain Healthcare at Andover	Essex County	135	>30	Campion Health & Wellness, Inc.	Middlesex County	70	<10
Bear Mountain Healthcare at Reading	Middlesex County	123	>30	Cape Heritage Rehab and Health Care Center	Barnstable County	123	<10
Bear Mountain Healthcare at Sudbury	Middlesex County	142	10-30	Cape Regency Rehabilitation & Health Care Center	Barnstable County	120	>30
Bear Mountain Healthcare at West Springfield	Hampden County	168	>30	Care One at New Bedford	Bristol County	154	<10
Bear Mountain Healthcare at Worcester	Worcester County	173	10-30	CareOne at Brookline	Norfolk County	120	>30
Beaumont Rehab & Skilled Nursing Center - Natick	Middlesex County	53	>30	CareOne at Concord	Middlesex County	135	>30
Beaumont Rehabilitation and Skilled Nursing Center - Northborough	Worcester County	96	>30	CareOne at Essex Park	Essex County	202	>30
Beaumont Rehabilitation and Skilled Nursing Center - Northbridge	Worcester County	154	>30	CareOne at Holyoke	Hampden County	164	>30
Beaumont Rehabilitation and Skilled Nursing Center - Westborough	Worcester County	152	>30	CareOne at Lexington	Middlesex County	211	>30

1. Staff and residents

Note: This list includes Nursing Homes, Rest Homes, and Skilled Nursing Facilities with at least 2 reported COVID-19 cases to date (staff and residents).

Assisted living residences are not currently included. The number of cases for a facility relies on the amount of testing conducted; facilities not included on this list may have COVID-19 cases that have not yet been identified. Some facilities have tested some or all residents only; some have also tested staff. A low number of cases may reflect that not all residents and staff have not been tested, not necessarily low prevalence Source: MAVEN



#### Massachusetts Department of Public Health COVID-19 Dashboard – Friday, May 8, 2020 Nursing Homes, Rest Homes, and Skilled Nursing Facilities With 2+ Known COVID Cases (2/6)

		Total	Number of			Total	Number of
		Licensed	confirmed			Licensed	confirmed
Facility	County	Beds	cases <sup>1</sup>	Facility	County	Beds	cases <sup>1</sup>
CareOne at Lowell	Middlesex County	160	>30	D'Youville Senior Care	Middlesex County	208	>30
CareOne at Millbury	Worcester County	154	>30	Day Brook Village Senior Living	Hampden County	92	>30
CareOne at Newton	Middlesex County	202	>30	Dedham Healthcare	Norfolk County	145	10-30
CareOne at Northampton	Hampshire County	125	>30	Den-Mar Health and Rehab Center	Essex County	76	10-30
CareOne at Peabody	Essex County	150	>30	Dexter House Healthcare	Middlesex County	130	10-30
CareOne at Randolph	Norfolk County	168	>30	Dwyer Home	Norfolk County	50	<10
CareOne at Redstone	Hampden County	254	>30	East Longmeadow Skilled Nursing Center	Hampden County	119	>30
CareOne at Weymouth	Norfolk County	154	>30	Eastpointe Rehabilitation	Suffolk County	195	>30
CareOne at Wilmington	Middlesex County	132	>30	Elaine Center at Hadley	Hampshire County	154	10-30
Carleton-Willard Village	Middlesex County	179	10-30	Eliot Center for Health and Rehab	Middlesex County	114	>30
Carlyle House	Middlesex County	55	>30	Elizabeth Seton Residence	Norfolk County	84	>30
Carvalho Grove Health and Rehab Center	Bristol County	112	<10	Elmhurst Healthcare	Middlesex County	45	10-30
Casa de Ramana Rehabiliation Center	Middlesex County	124	>30	Fairhaven Healthcare Center of Lowell	Middlesex County	169	>30
Catholic Memorial Home	Bristol County	300	<10	Fairview Commons Nursing & Rehabilitation	Berkshire County	146	<10
Cedar View Rehabilitation and Healthcare Center	Essex County	106	>30	Fall River Healthcare	Bristol County	176	>30
Center for Extended Care at Amherst	Hampshire County	134	>30	Fitchburg HealthCare	Worcester County	160	>30
Chapin Center	Hampden County	160	>30	Garden Place Health Care	Bristol County	133	10-30
Charlene Manor & Extended Care Facility	Franklin County	123	10-30	Glen Ridge Nursing Care Center	Middlesex County	164	>30
Chestnut Woods Rehab	Essex County	88	>30	Gloucester HealthCare	Essex County	101	>30
Chetwynde Healthcare	Middlesex County	75	>30	Governor's Center	Hampden County	100	>30
Chicopee Rehab and Nursing Center	Hampden County	68	<10	Greenwood Nursing and Rehab Center	Middlesex County	36	10-30
Christopher House of Worcester	Worcester County	156	10-30	Hancock Park Rehabilitation & Nursing Center	Norfolk County	142	>30
Clifton Rehab and Nursing Center	Bristol County	142	<10	Hannah Duston Healthcare Center	Essex County	128	10-30
Coleman House	Worcester County	22	>30	Harbor House Nursing & Rehab Center	Plymouth County	142	>30
Colony Center for Health & Rehabilitation	Plymouth County	92	>30	Hathaway Manor Extended Care	Bristol County	142	10-30
Commons Residence at Orchard Cove	Norfolk County	45	>30	Hathorne Hill	Essex County	120	10-30
Copley at Stoughton	Norfolk County	123	10-30	Heathwood Healthcare	Middlesex County	73	10-30
Country Gardens Health and Rehab	Bristol County	86	<10	Hellenic Nursing & Rehab Center	Norfolk County	154	>30
Countryside Health Care of Milford	Worcester County	109	10-30	Heritage Hall East	Hampden County	123	>30
Courtyard Nursing Care Center	Middlesex County	224	>30	Heritage Hall North	Hampden County	124	10-30

1. Staff and residents

Note: This list includes Nursing Homes, Rest Homes, and Skilled Nursing Facilities with at least 2 reported COVID-19 cases to date (staff and residents).

Assisted living residences are not currently included. The number of cases for a facility relies on the amount of testing conducted; facilities not included on this list may have COVID-19 cases that have not yet been identified. Some facilities have tested some or all residents only; some have also tested staff. A low number of cases may reflect that not all residents and staff have not been tested, not necessarily low prevalence Source: MAVEN Tatal

Nissen la sur sef



#### Massachusetts Department of Public Health COVID-19 Dashboard – Friday, May 8, 2020 Nursing Homes, Rest Homes, and Skilled Nursing Facilities With 2+ Known COVID Cases (3/6)

Hertage Hall West     Hampder County     164     >30     Life Care Center of Hus Souts Shore     Phymouth County     117     <10	Facility	County	Total Licensed Beds	Number of confirmed cases <sup>1</sup>	Facility	County	Total Licensed Beds	Number of confirmed cases <sup>1</sup>
Highwiger of Northampton     Hampshile County     120     >30     LifeCare Center of West Bridgewater     Phymouth County     150     10.30       Holden Rehabilitation & Nursing Center     Worcester County     113     30     Lifecare Center of West Bridgewater     Suffolk County     123     >30       Mux Insing and Rehabilitation Center     Worcester County     112     >30     Lifecare Center of Nashbab Valley     Middlesx County     132     >30       Jenne Nursing And Rehabilitation Center     Essex County     120     >30     Linden Ponds     BrintsGi County     103     Jams     J	Heritage Hall West	Hampden County	164	>30	Life Care Center of the South Shore	Plymouth County	117	<10
Holden Rehabilitation & Nursing CenterWorcester County123<10Lifecare Center of Nashoba ValleyMiddless County120>30Holy Thinky Nursing and Rehabilitation CenterEssex County113>30Lifecare Center of Nashoba ValleyMiddless County123>30JML Care Center FalmouthBarnstable County132<10	Hermitage Healthcare	Worcester County	101	<10	LifeCare Center of Auburn	Worcester County	154	>30
Holy Trinity Nursing and Rehabilitation CenterWorcester County113> 30Lighthouse Nursing Care CenterSuffix County123> 30Hunt Nursing and Rehabilitation CenterEssex County120> 30Linder PondsPhymoth County13210.30Jacanne Jugan Residence - Little Stater of the PoorMiddlesex County8410.30Longineeadow of TaurtonBristol County15010.30Jeffery and Susan Bruchick Center for LivingEssex County8410.30Lutheran Rehabilitation and Skiled Care CenterWorcester County15010.30Jesimon Nursing HomeEssex County5710.30Lutheran Rehabilitation and Skiled Care CenterWorcester County53<10	Highview of Northampton	Hampshire County	120	>30	LifeCare Center of West Bridgewater	Plymouth County	150	10-30
Hunt Nursing and Rehab CenterEssex County120>30JML Care Center FalmouthBarnstable County13210.30JML Care Center FalmouthBarnstable County13210.30Jeans Jugan Breidence - Little Sisters of the PoorMiddlesex County8410.30Jeans Jugan Breidence - Little Sisters of the PoorMiddlesex County15010.30Jeans Jugan Breidence - Little Sisters of the PoorBarnstable County15010.30Jeans Jugan Breidence - Little Sisters of the PoorMiddlesex County16030Jewish Healthcare Center - WorcesterWorcester County17130John Adams Healthcare CenterNorlok County71<10	Holden Rehabilitation & Nursing Center	Worcester County	123	<10	Lifecare Center of Nashoba Valley	Middlesex County	120	>30
JML Care Center FalmouthBarnstable County132<10Longmeadow of TauntonBristol County100>30Jeanna Jugan Residence - Little Sitters of the PoorMiddlesex County8410-30Loomis Lakeside at Reeds LandingHampden County1510-30Jeffrey and Susan Bruchick Center for LivingEssex County5710-30Lydia Taft HouseWorcester County53<10	Holy Trinity Nursing and Rehabilitation Center	Worcester County	113	>30	Lighthouse Nursing Care Center	Suffolk County	123	>30
Jeanne Jugan Residence - Little Sisters of the PoorMiddlesex County8410-30Jeffery and Susan Brunchic Center for LivingEssex County180>30Loomis Lakeside at Reeds LandingHampden County1510-30Jesmon Nursing HomeEssex County5710-30Jehm Adams Healthcare CenterWorcester County141>30John Adams Healthcare CenterNorolk County71<10	Hunt Nursing and Rehab Center	Essex County	120	>30	Linden Ponds	Plymouth County	132	10-30
Jeffrey and Susan Brudnick Center for LivingEssex County180>30Jesmond Nursing HomeEssex County5710.30Jewish Healthcare CenterWorcester County53<10	JML Care Center Falmouth	Barnstable County	132	<10	Longmeadow of Taunton	Bristol County	100	>30
Jesmond Nursing HomeEssex County5710-30Jewish Healthcare Center - Worcester County141>30John Adams Healthcare Center - Worcester County141>30John Scott House Nursing & RehabNorfolk County138>30Julian J Levitt Family Nursing HomeHampden County200>30Matzman Family Center For LivingSuffolk County120>30Katzman Family Center For LivingSuffolk County120>30Marie Rehab & Skilled Nursing CenterWorcester County8210-30Ladrel Ridge Rehab a Skilled Care CenterSuffolk County120>30Ladrel Ridge Rehab Skilled NursingEssex County65>30Ladrel Ridge Rehab Skilled Nursing and Rehabilitation CenterSuffolk County123>30Liberty CommonsBarnstable County10010-30Marion Mores Nursing RehabMiddlesex County123>30Life Care Center of ActonMiddlesex County155>30Marion Marce Nursing A RehabSuffolk County123>30Life Care Center of ActonMiddlesex County132<10	Jeanne Jugan Residence - Little Sisters of the Poor	Middlesex County	84	10-30	Loomis Lakeside at Reeds Landing	Hampden County	15	10-30
Jewish Healthcare Center - WorcesterWorcester County141>30Mil Nursing and Restorative CenterEssex County250>30John Adams Healthcare CenterNorfolk County71<10	Jeffrey and Susan Brudnick Center for Living	Essex County	180	>30	Lutheran Rehabilitation and Skilled Care Center	Worcester County	150	10-30
John Adams Healthcare CenterNorfolk County71<10Madonna Mannor Nursing HomeBristol County129>30John Scott House Nursing & RehabNorfolk County138>30Maples Rehab & Nursing CenterNorfolk County14410-30Julian J Levitt Family Nursing HomeHampden County200>30Maples Rehab & Skilled CenterNorfolk County120<30	Jesmond Nursing Home	Essex County	57	10-30	Lydia Taft House	Worcester County	53	<10
John Scott House Nursing & RehabNorfolk County13830Maples Rehab & Nursing CenterNorfolk County14410-30Julian J Levitt Family Center For LivingSuffolk County200>30Maples Rehab & Nursing CenterSuffolk County120<10	Jewish Healthcare Center - Worcester	Worcester County	141	>30	MI Nursing and Restorative Center	Essex County	250	>30
Julian J Levitt Family Nursing HomeHampden County200>30Maplewood Rehab and NursingEssex County120<10Katzman Family Center For LivingSuffolk County120>30Marian ManorSuffolk County355>30Lafayette Rehab & Skilled NursingEssex County65>30Marion Manor of TauntonBristol County116<10	John Adams Healthcare Center	Norfolk County	71	<10	Madonna Mannor Nursing Home	Bristol County	129	>30
Katzman Family Center For LivingSuffolk County120>30Knollwood Nursing CenterWorcester County8210-30Ladgette Rehab & Skilled NursingEssex County65>30Laurel Ridge Rehab and Skilled Care CenterSuffolk County12010-30Ledgewood Skilled Nursing and Rehabilitation CenterEssex County12210-30Ledgewood Skilled Nursing and Rehabilitation CenterEssex County123>30Ledgewood Skilled Nursing and Rehabilitation CenterEssex County12310-30Libery CommonsBarnstable County10010-30Markann Morse Nursing & Rehab CenterMiddlesex County123>30Life Care Center of ActonMiddlesex County155>30Mardlower Place Nursing and Rehabilitation & Nursing CenterMiddlesex County123>30Life Care Center of ActonMiddlesex County123>30Mardlower Place Nursing and Rehabilitation & Nursing CenterMiddlesex County123>30Life Care Center of ActonMiddlesex County124>30Mardlow Green Rehabilitation and Nursing CenterMiddlesex County123>30Life Care Center of AttribeoroBristol County123>30Medford Rehabilitation & Nursing CenterMiddlesex County123>30Life Care Center of PlymouthPlymouth County154>30Medford Rehabilitation & Nursing & RehabNorfolk County12310-30Life Care Center of PlymouthPlymouth County154>30Middlesex County123 </td <td>John Scott House Nursing &amp; Rehab</td> <td>Norfolk County</td> <td>138</td> <td>&gt;30</td> <td>Maples Rehab &amp; Nursing Center</td> <td>Norfolk County</td> <td>144</td> <td>10-30</td>	John Scott House Nursing & Rehab	Norfolk County	138	>30	Maples Rehab & Nursing Center	Norfolk County	144	10-30
Knollwood Nursing CenterWorcester County8210-30Lafayette Rehab & Skilled NursingEssex County65>30Laurel Ridge Rehab and Skilled Care CenterSuffolk County12010-30Ledgwood Skilled Nursing and Rehabilitation CenterEssex County12310-30Ledonard Florence Center for LivingSuffolk County10010-30Liberty CommonsBarnstable County132<10	Julian J Levitt Family Nursing Home	Hampden County	200	>30	Maplewood Rehab and Nursing	Essex County	120	<10
Lafayette Rehab & Skilled NursingEssex County65>30Laurel Ridge Rehab and Skilled Care CenterSuffolk County12010-30Ledgewood Skilled Nursing and Rehabilitation CenterEssex County12310-30Ledgewood Skilled Nursing and Rehabilitation CenterEssex County12310-30Liberty CommonsBarnstable County132<10	Katzman Family Center For Living	Suffolk County	120	>30	Marian Manor	Suffolk County	355	>30
Laurel Ridge Rehab and Skilled Care CenterSuffolk County12010-30Ledgewood Skilled Nursing and Rehabilitation CenterEssex County12310-30Leonard Florence Center for LivingSuffolk County10010-30Liberty CommonsBarnstable County132<10	Knollwood Nursing Center	Worcester County	82	10-30	Marion Manor of Taunton	Bristol County	116	<10
Ledgewood Skilled Nursing and Rehabilitation CenterEssex County12310-30Leonard Florence Center for LivingSuffolk County10010-30Liberty CommonsBarnstable County132<10	Lafayette Rehab & Skilled Nursing	Essex County	65	>30	Marist Hill Nursing & Rehabilitation Center	Middlesex County	123	>30
Leonard Florence Center for LivingSuffolk County10010-30Liberty CommonsBarnstable County132<10	Laurel Ridge Rehab and Skilled Care Center	Suffolk County	120	10-30	Marlborough Hills Rehab & Healthcare Center	Middlesex County	196	>30
Liberty CommonsBarnstable County132<10Life Care Center of ActonMiddlesex County155>30Life Care Center of AttleboroBristol County123>30Life Care Center of AttleboroBristol County13310-30Life Care Center of Merrimack ValleyMiddlesex County124>30Life Care Center of PlymouthPlymouth County150>30Life Care Center of RaynhamBristol County154>30Life Care Center of StonehamMiddlesex County154>30Life Care Center of WilbrahamMiddlesex County123>30Life Care Center of WilbrahamMiddlesex County154>30Life Care Center of WilbrahamMiddlesex County123>30Life Care Center of StonehamMiddlesex County123>30Life Care Center of WilbrahamHampden	Ledgewood Skilled Nursing and Rehabilitation Center	Essex County	123	10-30	Mary Ann Morse Nursing & Rehab Center	Middlesex County	124	>30
Life Care Center of ActonMiddlesex County155>30Life Care Center of AttleboroBristol County123>30Life Care Center of LeominsterWorcester County13310-30Life Care Center of Merrimack ValleyMiddlesex County124>30Life Care Center of PlymouthPlymouth County150>30Life Care Center of RaynhamBristol County154>30Life Care Center of StonehamMiddlesex County154>30Life Care Center of WilbrahamHampden County123>30Life Care Center of WilbrahamHampden County123>30	Leonard Florence Center for Living	Suffolk County	100	10-30	Masconomet Healthcare Center	Essex County	123	>30
Life Care Center of AttleboroBristol County123>30Life Care Center of LeominsterWorcester County13310-30Life Care Center of Merrimack ValleyMiddlesex County124>30Life Care Center of PlymouthPlymouth County150>30Life Care Center of RaynhamBristol County154>30Life Care Center of StonehamMiddlesex County154>30Life Care Center of WillbrahamHampden County123>30Mont Marie Rehabilitation & Healthcare CenterHampden County123>30Mont Marie Rehabilitation & Healthcare CenterHampden County123>30	Liberty Commons	Barnstable County	132	<10	Mattapan Health and Rehab	Suffolk County	85	10-30
Life Care Center of LeominsterWorcester County13310-30Life Care Center of Merrimack ValleyMiddlesex County124>30Life Care Center of PlymouthPlymouth County150>30Life Care Center of RaynhamBristol County154>30Life Care Center of WilbrahamMiddlesex County123>30Life Care Center of WilbrahamHampden County123>30Life Care Center of WilbrahamHampden County123>30	Life Care Center of Acton	Middlesex County	155	>30	Mayflower Place Nursing and Rehab West Yarmouth	Barnstable County	72	<10
Life Care Center of Merrimack ValleyMiddlesex County124>30Medway Country Manor Skilled Nursing & RehabNorfolk County12310-30Life Care Center of PlymouthPlymouth County150>30Medway Country Manor Skilled Nursing & RehabModelsex County12310-30Life Care Center of RaynhamBristol County154>30Medway Country Manor Skilled Nursing & RehabMiddlesex County10610-30Life Care Center of StonehamMiddlesex County94>30Merrimack Valley Health CenterEssex County203>30Life Care Center of WilbrahamHampden County123>30Mont Marie Rehabilitation & Healthcare CenterHampden County8410-30	Life Care Center of Attleboro	Bristol County	123	>30	Meadow Green Rehabilitation and Nursing Cente	Middlesex County	123	>30
Life Care Center of PlymouthPlymouth County150>30Life Care Center of RaynhamBristol County154>30Life Care Center of StonehamMiddlesex County154>30Life Care Center of StonehamMiddlesex County94>30Life Care Center of WilbrahamHampden County123>30	Life Care Center of Leominster	Worcester County	133	10-30	Medford Rehabilitation & Nursing Center	Middlesex County	142	>30
Life Care Center of RaynhamBristol County154>30Merrimack Valley Health CenterEssex County203>30Life Care Center of StonehamMiddlesex County94>30Milford CenterWorcester County135>30Life Care Center of WilbrahamHampden County123>30Mont Marie Rehabilitation & Healthcare CenterHampden County8410-30	Life Care Center of Merrimack Valley	Middlesex County	124	>30	Medway Country Manor Skilled Nursing & Rehab	Norfolk County	123	10-30
Life Care Center of StonehamMiddlesex County94>30Milford CenterWorcester County135>30Life Care Center of WilbrahamHampden County123>30Mont Marie Rehabilitation & Healthcare CenterHampden County8410-30	Life Care Center of Plymouth	Plymouth County	150	>30	Melrose Healthcare	Middlesex County	106	10-30
Life Care Center of Wilbraham Hampden County 123 >30 Mont Marie Rehabilitation & Healthcare Center Hampden County 84 10-30	Life Care Center of Raynham	Bristol County	154	>30	Merrimack Valley Health Center	Essex County	203	>30
	Life Care Center of Stoneham	Middlesex County	94	>30	Milford Center	Worcester County	135	>30
Life Care Center of the North Shore Essex County 123 >30 Mt. St. Vincent Nursing Home Hampden County 125 >30	Life Care Center of Wilbraham	Hampden County	123	>30	Mont Marie Rehabilitation & Healthcare Center	Hampden County	84	10-30
	Life Care Center of the North Shore	Essex County	123	>30	Mt. St. Vincent Nursing Home	Hampden County	125	>30

1. Staff and residents

Note: This list includes Nursing Homes, Rest Homes, and Skilled Nursing Facilities with at least 2 reported COVID-19 cases to date (staff and residents).

Assisted living residences are not currently included. The number of cases for a facility relies on the amount of testing conducted; facilities not included on this list may have COVID-19 cases that have not yet been identified. Some facilities have tested some or all residents only; some have also tested staff. A low number of cases may reflect that not all residents and staff have not been tested, not necessarily low prevalence Source: MAVEN



#### Massachusetts Department of Public Health COVID-19 Dashboard – Friday, May 8, 2020 Nursing Homes, Rest Homes, and Skilled Nursing Facilities With 2+ Known COVID Cases (4/6)

Facility	County	Total Licensed Beds	Number of confirmed cases <sup>1</sup>	Facility	County	Total Licensed Beds	Number of confirmed cases <sup>1</sup>
Nemasket Healthcare Center	Plymouth County	102	<10	Presentation Rehabilitation & Skilled Care Center	Suffolk County	122	>30
Neville Center	Middlesex County	112	>30	Queen Anne Nursing Home	Plymouth County	106	>30
Nevins Nursing & Rehab Center	Essex County	153	>30	Quincy Health & Rehabilitation Center	Norfolk County	126	>30
New England Homes for the Deaf, Inc	Essex County	81	10-30	Recuperative Services Unit - Hebrew Rehabiliation Center	Suffolk County	50	>30
NewBridge on the Charles	Norfolk County	48	>30	Rehabilitation and Nursing Center at Everett	Middlesex County	183	>30
Newfield House Convalescent Home	Plymouth County	100	10-30	Reservoir Center for Health & Rehab	Middlesex County	144	10-30
Northwood Rehabilitation and Healthcare Center	Middlesex County	123	>30	Revolution Charlwell	Norfolk County	124	>30
Norwood Healthcare	Norfolk County	170	>30	Revolution Kimwell	Bristol County	124	>30
Notre Dame Long Term Care Center	Worcester County	123	>30	River Terrace Rehab and Healthcare Center	Worcester County	82	>30
Oak Knoll Nursing Home	Middlesex County	123	>30	Riverbend of South Natick	Middlesex County	55	<10
Oakhill Healthcare	Plymouth County	123	10-30	Rivercrest Long Term Care	Middlesex County	42	>30
Oaks Nursing Home	Bristol County	122	<10	Royal Braintree Nursing and Rehab	Norfolk County	204	>30
Odd Fellows Home of Worcester	Worcester County	100	>30	Royal Cape Cod Nursing Center	Barnstable County	99	>30
Our Lady's Haven Skilled Nursing & Rehabilitative Care	Bristol County	117	>30	Royal Meadow View Center	Middlesex County	113	>30
Oxford Rehab & Healthcare	Essex County	120	>30	Royal Megansett Nursing Home	Barnstable County	90	<10
Palm Skilled Nursing Center	Middlesex County	124	>30	Royal Norwell Nursing and Rehabilitation	Plymouth County	86	>30
Park Avenue Health Center	Middlesex County	89	>30	Royal Nursing, LLC	Barnstable County	121	10-30
Park Place Nursing & Rehabilitation Center	Suffolk County	53	10-30	Royal Wood Mill Center	Essex County	94	>30
Parkway Health & Rehabilitation Center	Suffolk County	141	>30	Royal at Wayland Nursing and Rehab Center	Middlesex County	40	10-30
Parsons Hill Rehab and Health Care Center	Worcester County	162	>30	Sachem Center for Health & Rehabilitation	Plymouth County	111	>30
Penacook Place	Essex County	160	>30	Sacred Heart Nursing Home	Bristol County	217	>30
Phillips Manor Nursing Home	Essex County	29	10-30	Sancta Maria Nursing Facility	Middlesex County	141	>30
Pilgrim Rehabilitation and Skilled Nursing Facility	Essex County	152	>30	Sarah Brayton Nursing Center	Bristol County	183	<10
Pine Knoll Nursing	Middlesex County	81	>30	Saugus Rehab and Nursing	Essex County	80	10-30
Pleasant Bay Nursing	Barnstable County	135	>30	Seacoast Nursing and Rehab Center	Essex County	142	<10
Pleasant Street Rest Home	Bristol County	60	10-30	Serenity Hill Nursing Home	Norfolk County	44	10-30
Plymouth Harborside Healthcare	Plymouth County	101	<10	Seven Hills At Groton	Middlesex County	83	<10
Poet's Seat	Franklin County	63	10-30	Sherrill House	Suffolk County	196	>30
Pope Nursing home	Norfolk County	49	>30	Shrewsbury Nursing & Rehab Center	Worcester County	99	10-30
Prescott House	Essex County	126	10-30	Skilled Nursing Facility at North Hill	Norfolk County	72	>30
Dtaff and maildants							

1. Staff and residents

Note: This list includes Nursing Homes, Rest Homes, and Skilled Nursing Facilities with at least 2 reported COVID-19 cases to date (staff and residents).

Assisted living residences are not currently included. The number of cases for a facility relies on the amount of testing conducted; facilities not included on this list may have COVID-19 cases that have not yet been identified. Some facilities have tested some or all residents only; some have also tested staff. A low number of cases may reflect that not all residents and staff have not been tested, not necessarily low prevalence



#### Massachusetts Department of Public Health COVID-19 Dashboard – Friday, May 8, 2020 Nursing Homes, Rest Homes, and Skilled Nursing Facilities With 2+ Known COVID Cases (5/6)

Facility	County	Total Licensed Beds	Number of confirmed cases <sup>1</sup>	Facility	County	Total Licensed Beds	Number of confirmed cases <sup>1</sup>
Soldiers' Home Chelsea	Suffolk County	88	>30	The Newton Wellesley Center for Alzheimers Care	Norfolk County	110	>30
Soldiers' Home in Holyoke	Hampden County	247	>30	The Pavilion	Barnstable County	82	<10
Somerset Ridge Center	Bristol County	135	<10	Thomas Upham House	Norfolk County	42	<10
South Dennis Healthcare Center	Barnstable County	128	10-30	Timberlyn Heights	Berkshire County	71	<10
South Shore Rehabilitation	Plymouth County	96	>30	Town & Country Health Care Center	Middlesex County	80	10-30
Southbridge Rehabilitation and Health Center	Worcester County	144	<10	Tremont Rehabilitation	Plymouth County	104	>30
Southeast Health Care Center	Bristol County	171	>30	Twin Oaks Rehab	Essex County	101	>30
Southpointe Rehab Center	Bristol County	152	>30	Vero Health and Rehab of Hampden	Hampden County	100	<10
Southwood at Norwell Nursing	Plymouth County	142	10-30	Vero Health and Rehab of Wilbraham	Hampden County	135	>30
Spaulding Nursing & Therapy Center - Brighton	Suffolk County	123	10-30	Wachusett Manor	Worcester County	96	>30
St. Camillus Health Center	Worcester County	123	>30	Wakefield Center	Middlesex County	149	>30
St. Francis Rehab and Nursing Center	Worcester County	137	10-30	Walpole Healthcare Nursing Home	Norfolk County	90	>30
St. Joseph Rehabilitation and Nursing	Suffolk County	123	>30	Watertown Health Center	Middlesex County	163	>30
St. Joseph's Manor	Plymouth County	118	>30	Waterview Lodge	Middlesex County	103	10-30
St. Mary Health Care Center	Worcester County	172	>30	Webster Manor Rehabilitation & Health Care Center	Worcester County	135	<10
St. Patrick's Manor	Middlesex County	333	>30	Webster Park Rehabilitation & Healthcare Center	Plymouth County	110	>30
Sterling Village	Worcester County	143	10-30	Wedgemere Healthcare	Bristol County	94	10-30
Stone Rehabilitation & Senior Living	Middlesex County	82	>30	West Newton HealthCare	Middlesex County	123	>30
Stonehedge Rehab	Suffolk County	79	>30	West Revere Health Center	Suffolk County	119	>30
Sudbury Pine Extended Care	Middlesex County	92	10-30	West Roxbury Health and Rehab Center	Suffolk County	76	>30
Sunny Acres Nursing and Rehab	Middlesex County	93	10-30	West Side House	Worcester County	91	10-30
Sutton Hill Center	Essex County	142	>30	Westborough Healthcare	Worcester County	117	>30
The Boston Home	Suffolk County	96	<10	Westfield Center	Hampden County	98	<10
The Brentwood Rehabilitation and Healthcare Center	Essex County	159	>30	Westford House	Middlesex County	123	>30
The Ellis Nursing and Rehabilitation Center	Norfolk County	191	>30	Williamstown Commons	Berkshire County	180	>30
The German Center for Extended Care	Suffolk County	31	>30	Willow Manor	Middlesex County	90	<10
The Guardian Center	Plymouth County	123	>30	Winchester Nursing Center	Middlesex County	121	10-30
The Highlands	Worcester County	168	>30	Windsor Nursing & Retirement Home	Barnstable County	120	<10
The Meadows	Essex County	60	<10	Wingate at Chestnut HIII	Norfolk County	135	>30
The Meadows of Central Massachusetts	Worcester County	135	>30	Wingate at Harwich	Barnstable County	135	>30

1. Staff and residents

Note: This list includes Nursing Homes, Rest Homes, and Skilled Nursing Facilities with at least 2 reported COVID-19 cases to date (staff and residents).

Assisted living residences are not currently included. The number of cases for a facility relies on the amount of testing conducted; facilities not included on this list may have COVID-19 cases that have not yet been identified. Some facilities have tested some or all residents only; some have also tested staff. A low number of cases may reflect that not all residents and staff have not been tested, not necessarily low prevalence Source: MAVEN



#### Massachusetts Department of Public Health COVID-19 Dashboard – Friday, May 8, 2020 Nursing Homes, Rest Homes, and Skilled Nursing Facilities With 2+ Known COVID Cases (6/6)

Facility	County	Total Number of Licensed confirmed Beds cases <sup>1</sup>
Wingate at Haverhill	Essex County	146 >30
Wingate at Needham	Norfolk County	142 >30
Wingate at Sharon	Norfolk County	66 10-30
Wingate at Silver Lake	Plymouth County	164 10-30
Wingate at Weston	Middlesex County	160 >30
Woburn Nursing Center, Inc.	Middlesex County	140 >30
Worcester Health Center	Worcester County	160 >30
Worcester Rehabilitation	Worcester County	160 >30

Note: This list includes Nursing Homes, Rest Homes, and Skilled Nursing Facilities with at least 2 reported COVID-19 cases to date (staff and residents). Assisted living residences are not currently included. The number of cases for a facility relies on the amount of testing conducted; facilities not included on this list may have COVID-19 cases that have not yet been identified. Some facilities have tested some or all residents only; some have also tested staff. A low number of cases may reflect that not all residents and staff have not been tested, not necessarily low prevalence Source: MAVEN



#### Massachusetts Department of Public Health COVID-19 Dashboard – Friday, May 8, 2020 Assisted Living Residences With 2+ Known COVID Cases (1/3)

Data collected as of 5/8/2020 8:00am		Maximum Capacity	Number of confirmed			Maximum Capacity	Number of confirmed
Facility	County		cases <sup>1</sup>	Facility	County		cases <sup>1</sup>
Adelaide of Newton Centre	Middlesex County	61	<10	Bridges by EPOCH at Hingham	Plymouth County	54	<10
All American Assisted Living at Hanson	Plymouth County	96	10-30	Bridges by EPOCH at Pembroke	Plymouth County	54	10-30
All American Assisted Living at Raynham	Bristol County	112	<10	Bridges by EPOCH at Sudbury	Middlesex County	54	10-30
All American Assisted Living at Wareham	Plymouth County	112	<10	Bridges by EPOCH at Westford	Middlesex County	56	10-30
All American Assisted Living at Wrentham	Norfolk County	122	10-30	Bridges by EPOCH at Westwood	Norfolk County	72	<10
Allerton House at Harbor Park	Plymouth County	78	<10	Brigham House	Middlesex County	62	<10
Allerton House at Proprietors Green	Plymouth County	110	<10	Brightview Arlington	Middlesex County	93	<10
Allerton House at The Village at Duxbury	Plymouth County	36	10-30	Brightview Canton	Norfolk County	69	<10
Armbrook Assisted Living	Hampden County	84	>30	Brightview Concord River	Middlesex County	93	<10
Artis Senior Living of Reading	Middlesex County	64	<10	Brightview Danvers	Essex County	84	10-30
Atria Fairhaven	Bristol County	91	10-30	Brightview of North Andover	Essex County	123	10-30
Atria Longmeadow Place	Middlesex County	114	10-30	Brightview Wakefield	Middlesex County	117	<10
Atria Maplewood Place	Middlesex County	105	<10	Broadview	Worcester County	63	10-30
Atria Marina Place	Norfolk County	130	<10	Brookdale Attleboro	Bristol County	151	<10
Atria Marland Place	Essex County	136	<10	Brookdale Cape Cod	Barnstable County	118	<10
Atria Woodbriar Place	Barnstable County	149	<10	Brookdale Cushing Park	Middlesex County	116	<10
Atrium at Faxon Woods	Norfolk County	60	10-30	Brookdale Quincy Bay	Norfolk County	150	<10
Atrium at Veronica Drive	Essex County	62	10-30	Cadbury Commons	Middlesex County	80	>30
Autumn Glen at Dartmouth	Bristol County	87	<10	Cambridge Homes	Middlesex County	44	<10
Avita of Needham	Norfolk County	70	<10	Cape Cod Senior Residences at Pocasset	Barnstable County	60	10-30
Bayberry at Emerald Court	Middlesex County	119	<10	Carmel Terrace	Middlesex County	76	<10
Benchmark Senior Living at Clapboardtree	Norfolk County	115	10-30	Carriage House at Lee's Farm	Middlesex County	63	10-30
Benchmark Senior Living at Forge Hill	Norfolk County	109	<10	Chestnut Knoll at Glenmeadow	Hampden County	34	<10
Benchmark Senior Living at Robbins Brook	Middlesex County	89	<10	Chestnut Park at Cleveland Circle	Suffolk County	88	10-30
Benchmark Senior Living at The Commons in Lincoln	Middlesex County	81	<10	Christopher Heights of Attleboro	Bristol County	81	10-30
Benchmark Senior Living at Woburn	Middlesex County	97	10-30	Christopher Heights of Belchertown	Hampshire County	95	<10
Bertram House of Swampscott	Essex County	70	<10	Christopher Heights of Worcester	Worcester County	80	10-30
Billerica Crossings	Middlesex County	78	10-30	Clifton Assisted Living Community	Bristol County	66	<10
Blaire House at Tewksbury Assisted Living	Middlesex County	35	<10	Cohen Florence Levine Estates	Suffolk County	69	<10
Blaire House of Milford	Worcester County	50	<10	Coleman House	Worcester County	22	<10

1. Staff and residents

Note: This list includes Assisted Living Residences with at least 2 reported COVID-19 cases to date (staff and residents).

The number of cases for a facility relies on the amount of testing conducted; facilities not included on this list may have COVID-19 cases that have not yet been identified.

Some facilities have tested some or all residents only; some have also tested staff. A low number of cases may reflect that not all residents and staff have not been tested, not necessarily low prevalence Source: Self-reported data from ALRs to Office of Elder Affairs



#### Massachusetts Department of Public Health COVID-19 Dashboard – Friday, May 8, 2020 Assisted Living Residences With 2+ Known COVID Cases (2/3)

Data collected as of 5/8/2020	0 8:00am	Maximum Capacity	Number of confirmed			Maximum Capacity	Number of confirmed
Facility	County		cases <sup>1</sup>	Facility	County		cases <sup>1</sup>
Compass on the Bay	Suffolk County	55	10-30	Marguerite's House	Essex County	106	<10
Concord Park	Middlesex County	86	<10	Mason Wright Assisted Living	Hampden County	99	>30
Connemara Senior Living Campello	Plymouth County	109	<10	Methuen Village at Riverwalk Park	Essex County	95	10-30
Cornerstone at Canton	Norfolk County	92	10-30	Neville Place	Middlesex County	73	<10
Cornerstone at Milford	Worcester County	90	10-30	New Horizons at Choate	Middlesex County	40	<10
Country Club Heights	Middlesex County	107	10-30	New Horizons at Marlborough	Middlesex County	200	<10
East Village Place	Hampden County	77	<10	New Pond Village	Norfolk County	34	<10
Evans Park at Newton Corner	Middlesex County	115	<10	NewBridge on the Charles	Norfolk County	94	<10
Florence & Chafetz Home for Specialized Care	Suffolk County	36	<10	Notre Dame du Lac	Worcester County	166	>30
Gery & Emil Eisenberg Residence	Worcester County	80	10-30	Orchard Hill	Middlesex County	80	<10
Glen at Grove Manor	Norfolk County	20	<10	Orchard Valley of Wilbraham	Hampden County	66	<10
Goddard House	Norfolk County	119	10-30	Plymouth Crossings	Plymouth County	70	10-30
Golden Pond Assisted Living	Middlesex County	173	10-30	Providence House	Suffolk County	139	10-30
Grove Manor Estates	Norfolk County	70	>30	Putnam Farm at Danvers	Essex County	84	>30
Harbor Point at Centerville	Barnstable County	68	<10	RiverCourt Residences	Middlesex County	66	10-30
Harriett and Ralph Kaplan Estates	Essex County	133	10-30	Robbie's Place	Middlesex County	22	<10
Haverhill Crossings	Essex County	109	10-30	Rogerson House	Suffolk County	68	<10
Hearthstone at Choate	Middlesex County	25	10-30	Ruggles Assisted Living	Suffolk County	43	<10
Heights Crossing	Plymouth County	107	>30	Ruth's House	Hampden County	82	<10
Heritage at Framingham	Middlesex County	102	<10	Scandinavian Living Center	Middlesex County	40	10-30
Heritage Woods	Hampden County	1115	<10	Springhouse	Suffolk County	85	10-30
Herrick House	Essex County	90	10-30	Stafford Hill Assisted Living	Plymouth County	89	10-30
John Bertram House	Essex County	27	<10	Standish Village at Lower Mills	Suffolk County	108	>30
Landmark at Monastery Heights	Hampden County	120	10-30	Stone Hill at Andover	Essex County	109	<10
Landmark at Ocean View	Essex County	91	>30	Sunrise at Gardner Park	Essex County	62	<10
Laurelwood at The Pinehills	Plymouth County	83	<10	Sunrise of Arlington	Middlesex County	95	>30
Life Care Center of Stoneham	Middlesex County	18	<10	Sunrise of Braintree	Norfolk County	79	10-30
Loomis Lakeside at Reeds Landing	Hampden County	15	<10	Sunrise of Burlington	Middlesex County	126	10-30
Maplewood at Brewster	Barnstable County	153	<10	Sunrise of Leominster	Worcester County	85	<10
Maplewood at Weston	Middlesex County	130	<10	Sunrise of Lynnfield	Essex County	94	10-30

1. Staff and residents

Note: This list includes Assisted Living Residences with at least 2 reported COVID-19 cases to date (staff and residents).

The number of cases for a facility relies on the amount of testing conducted; facilities not included on this list may have COVID-19 cases that have not yet been identified.

Some facilities have tested some or all residents only; some have also tested staff. A low number of cases may reflect that not all residents and staff have not been tested, not necessarily low prevalence Source: Self-reported data from ALRs to Office of Elder Affairs



#### Massachusetts Department of Public Health COVID-19 Dashboard – Friday, May 8, 2020 Assisted Living Residences With 2+ Known COVID Cases (3/3)

Data collected as of 5/8	Maximum Capacity	Number of confirmed		
Facility	County		cases <sup>1</sup>	
Sunrise of Norwood	Norfolk County	88	10-30	
Sunrise of Wayland	Middlesex County	74	10-30	
Sunrise of Weston	Middlesex County	34	<10	
Susan Bailis Assisted Living Community	Suffolk County	136	<10	
The Arbors at Stoneham	Middlesex County	89	10-30	
The Arbors at Stoughton	Norfolk County	91	>30	
The Arbors at Taunton	Bristol County	87	>30	
The Arbors at Westfield	Hampden County	90	10-30	
The Branches of Framingham	Middlesex County	104	<10	
The Branches of Marlboro	Middlesex County	104	10-30	
The Branches of North Attleboro	Bristol County	104	<10	
The Falls at Cordingly Dam	Middlesex County	93	>30	
The Gables at Winchester	Middlesex County	141	<10	
The Inn at Silver Lake	Plymouth County	93	10-30	
The Linden at Danvers	Essex County	116	<10	
The Linden at Dedham	Norfolk County	113	<10	
The Parc at Harbor View Senior Living	Suffolk County	73	<10	
The Reserve at East Longmeadow	Hampden County	126	<10	
The Residence at Five Corners	Bristol County	90	<10	
The Residence at Pearl Street	Middlesex County	89	10-30	
The Residence at Vinnin Square	Essex County	88	<10	
The Rubin Home Assisted Living	Essex County	16	<10	
The Saab Residence	Middlesex County	62	<10	
The Woodlands Inn at Edgewood	Essex County	40	<10	
Traditions of Wayland	Middlesex County	81	10-30	
Village at Willow Crossings	Bristol County	118	>30	
Waltham Crossings	Middlesex County	112	>30	
Waterstone at Wellesley	Norfolk County	52	<10	
White Oak Cottages	Norfolk County	24	<10	
Whitney Place at Natick	Middlesex County	106	10-30	

		Maximum Capacity	Number of confirmed cases <sup>1</sup>	
Facility	County			
Whitney Place at Northborough	Worcester County	83	<10	
Whitney Place at Sharon	Norfolk County	91	10-30	
Windrose at Weymouth	Norfolk County	53	>30	
Windrose at Woburn	Middlesex County	33	10-30	
Windsor Place of Wilmington	Middlesex County	101	10-30	
Wingate Residences at Boylston Place	Norfolk County	48	<10	
Wingate Residences at Haverhill	Essex County	69	10-30	
Wingate Residences at Needham	Norfolk County	101	>30	
Wood Haven Senior Living	Middlesex County	58	10-30	
Youville House Assisted Living Residence, Inc.	Middlesex County	143	10-30	
Youville Place	Middlesex County	101	>30	
Zelma Lacey House	Suffolk County	83	<10	

1. Staff and residents

Note: This list includes Assisted Living Residences with at least 2 reported COVID-19 cases to date (staff and residents).

The number of cases for a facility relies on the amount of testing conducted; facilities not included on this list may have COVID-19 cases that have not yet been identified.

Some facilities have tested some or all residents only; some have also tested staff. A low number of cases may reflect that not all residents and staff have not been tested, not necessarily low prevalence Source: Self-reported data from ALRs to Office of Elder Affairs



## Massachusetts Department of Public Health COVID-19 Dashboard – Friday, May 8, 2020 Daily nursing home, rest home, assisted living residence and EHS testing program

**Mobile Testing Program Key Metrics** 

		Day before yesterday	Yesterday	Today (planned)
	Daily facilities visited	22	16	17
Mobile on-site testing for NH, RH, and ALRs	Total facilities visited to date	589	605	622
	Total unique facilities visited <sup>1</sup>	329	340	353
	Daily tests completed	1,652	1,423	1,707
	Total tests completed to date	33,503	34,926	36,633
EMS on-site testing at EHS facilities <sup>1</sup>	Daily facilities visited	32	51	
	Total facilities visited to date	996	1,047	
	Daily tests completed	805	963	
	Total tests completed to date	16,741	17,704	

1 Data from prior days may change due to adjustments for data quality and data consistency



#### Massachusetts Department of Public Health COVID-19 Dashboard – Friday, May 8, 2020 PPE Distribution by Recipient Type and Geography

	Cumulative PPE distribution as of May 8, 2020 at 9:00am	N95s/KN95s	Masks	Gowns	Gloves	Ventilators
PPE Distribution Summary – By Entity Type	Nursing home/Senior living	313,105	694,600	55,109	599,300	-
	Hospital	219,340	198,400	29,906	124,500	675
	Community health center	49,310	85,950	8,089	70,200	-
	Local Municipalities (e.g. Fire, Police, Public EMS)	270,908	343,096	137,332	1,224,350	-
	Public safety (30-day supply)	167,325	-	-	-	-
	EMS (Private)	30,640	28,300	1,668	35,000	-
	Local BOH	10,725	21,500	786	38,000	-
	State agency	66,159	303,952	52,336	1,944,580	-
	Other (e.g. home and pediatric care)	163,471	774,298	63,683	1,648,104	-
	Total distributions	1,290,983	2,450,096	348,909	5,684,034	675
<b>PPE Distribution</b>	Southeastern Massachusetts	277,503	533,285	83,940	938,220	79
Summary – By Region	Metro West	300,560	502,082	57,437	625,730	136
	Western Massachusetts	204,921	370,047	54,049	380,730	60
	Central Massachusetts	173,784	308,267	47,110	818,550	79
	Metro Boston	120,333	169,100	27,956	541,892	204
	Northeastern Massachusetts	152,647	272,113	28,309	465,232	117
	State agency	61,236	295,202	50,108	1,913,680	-
	Total distributions	1,290,983	2,450,096	348,909	5,684,034	675



#### Massachusetts Department of Public Health COVID-19 Dashboard – Friday, May 8, 2020 PPE Distribution by Recipient Type and Geography

Region	Entity	N95s/KN95s	Masks	Gowns	Gloves	Ventilators	Region	Entity	N95s/KN95s	Masks	Gowns	Gloves	Ventilators
Massachusetts	Nursing home/Senior living	313,105	694,600	55,109	599,300	-	Central 675 Massachusetts	Nursing home/Senior living	40,140	103,000	5,229	84,800	-
	Hospital	219,340	198,400	29,906	124,500	675		Hospital	23,120	11,600	2,466	2,200	79
	Community health center	49,310	85,950	8,089	70,200	-		Community health center	9,740	24,100	1,158	15,600	-
	Local municilapities <sup>1</sup>	270,908	343,096	137,332	1,224,350	-		Local municilapities <sup>1</sup>	55,515	50,084	28,099	222,550	-
	Public safety (30 day supply)	167,325	-	-	-	-		Public safety (30 day supply)	14,450	-	-	-	-
	EMS (Private)	30,640	28,300	1,668	35,000	-		EMS (Private)	3,800	1,300	180	5,000	-
	Local BOH	10,725	21,500	786	38,000	-		Local BOH	1,340	3,000	90	8,000	-
	State agency	66,159	303,952	52,336	1,944,580	-		State agency	-	2,300	-	400	-
	Other (e.g. home and pediatric care)	163,471	774,298	63,683	1,648,104	-		Other (e.g. home and pediatric care)	25,679	112,883	9,888	480,000	-
	Total	1,290,983	2,450,096	348,909	5,684,034	675		Total	173,784	308,267	47,110	818,550	79
Southeastern	n Nursing home/Senior living 78,380 156,900 18,246 199,400 - Metro Boston	Metro Boston	Nursing home/Senior living	17,870	50,950	2,766	35,100	-					
Massachusetts	Hospital	51,500	42,800	11,240	47,000	79		Hospital	34,110	30,300	5,580	60,500	204
maccacinacotto	Community health center	9,030	17,400	285	11,200	-		Community health center	9,960	14,700	3,030	17,000	-
	Local municilapities <sup>1</sup>	52,066	79,755	32,882	235,520	-		Local municilapities <sup>1</sup>	31,288	17,200	12,870	259,120	-
	Public safety (30 day supply)	37,800	-	-	-	-		Public safety (30 day supply)	6,455	-	-	-	-
	EMS (Private)	3,360	2,600	186	8,000	-		EMS (Private)	5,000	-	-	-	-
	Local BOH	320	2,000	96	6,000	-		Local BOH	3,720	1,000	300	6,000	-
	State agency	1,720	1,600	480	3,800	-		State agency	1,200	1,050	108	17,000	-
	Other (e.g. home and pediatric care)	43,327	230,230	20,525	427,300	-		Other (e.g. home and pediatric care)	10,730	53,900	3,302	147,172	-
	Total	277,503	533,285	83,940	938,220	79		Total	120,333	169,100	27,956	541,892	204
Metro West	Nursing home/Senior living	84,590	155,500	11,880	118,200	-	Northeastern Massachusetts	Nursing home/Senior living	41,805	103,900	6,766	80,800	-
	Hospital	48,220	29,400	4,374	3,200	136		Hospital	29,230	32,800	2,242	11,600	117
	Community health center	12,140	14,350	2,154	6,000	-		Community health center	1,680	3,300	396	5,000	-
	Local municilapities <sup>1</sup>	58,381	76,802	23,908	151,580	-		Local municilapities <sup>1</sup>	25,431	42,058	11,901	216,000	-
	Public safety (30 day supply)	42,785	-	-	-	-		Public safety (30 day supply)	32,820	-	-	-	-
	EMS (Private)	7,920	10,600	240	-	-		EMS (Private)	1,520	6,900	120	5,000	-
	Local BOH	1,560	11,500	-	6,000	-		Local BOH	1,600	2,000	-	7,000	-
	State agency	2,003	3,800	1,590	9,500	-		State agency	-	-	-	-	-
	Other (e.g. home and pediatric care)	42,961	200,130	13,291	331,250	-		Other (e.g. home and pediatric care)	18,561	81,155	6,884	139,832	-
	Total	300,560	502,082	57,437	625,730	136		Total	152,647	272,113	28,309	465,232	117
Western	Nursing home/Senior living	50,320	124,350	10,222	81,000	-	State agency	Nursing home/Senior living	-	-	-	-	-
Massachusetts	Hospital	33,160	51,500	4,004	-	60		Hospital	-	-	-	-	-
maccacinacotto	Community health center	6,760	12,100	1,066	15,400	-		Community health center	-	-	-	-	-
	Local municilapities <sup>1</sup>	48,228	77,197	27,672	139,580	-		Local municilapities <sup>1</sup>	-	-	-	-	-
	Public safety (30 day supply)	33,015	-	-	-	-		Public safety (30 day supply)	-	-	-	-	-
	EMS (Private)	9,040	6,900	942	17,000	-		EMS (Private)	-	-	-	-	-
	Local BOH	2,185	2,000	300	5,000	-		Local BOH	-	-	-	-	
	State agency	-	-	50	200	-		State agency	61,236	295,202	50,108	1,913,680	-
	Other (e.g. home and pediatric care)	22,213	96,000	9,793	122,550	-		Other (e.g. home and pediatric care)	-	-	-	-	-
	Total	204,921	370,047	54,049	380,730	60		Total	61,236	295,202	50,108	1,913,680	-

Note: Total distributions include those from DPH and MEMA. Those state agencies which are not linked to specific geographies are tagged as state agencies 1. Includes police, fire, EMS