

Overview

This COVID-19 dashboard presents data in an easy to interpret way and enhances the information provided in the previous daily reports with trends and situational insights into the epidemic. While this dashboard includes the same information from the daily reports, it presents new visuals of data and displays trends over time.

Newly Reported Cases Today

1,000

Confirmed Cases

69,087

Newly Reported Deaths Today

86

Deaths of Confirmed COVID-19 Cases

4,090

Percent of All Cases Currently Hospitalized

5%

Count of Cases Currently in ICU

908

New Tests Reported Today

9,622

Total Tests Performed

324,268

Data Sources: COVID-19 Data provided by the Bureau of Infectious Disease and Laboratory Sciences, the Registry of Vital Records and Statistics, and MDPH survey of hospitals (hospital survey data are self-reported); Tables and Figures created by the Office of Population Health.



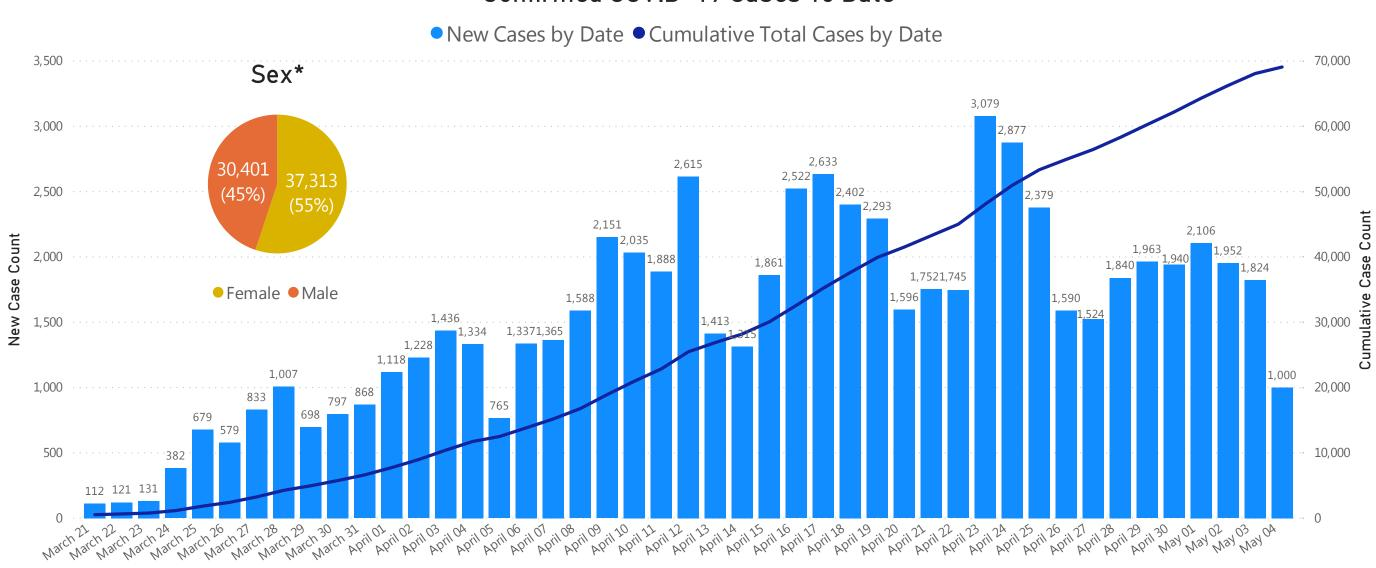
Table of Contents

Daily and Cumulative Confirmed Cases	Page 3
Daily and Cumulative Confirmed Cases	Page 4
Cases and Case Growth by County	Page 5
Prevalence by County	Page 6
Daily and Cumulative COVID-19 Hospitalizations	Page 7
Daily and Cumulative Deaths	Page 8
Cases and Case Rate by Age Group	Page 9
Hospitalizations & Hospitalization Rate by Age Group	Page 10
Deaths and Death Rate by Age Group	Page 1
Deaths and Death Rate by County	Page 12
Deaths by Sex, i revious hospitalization, & onderlying Conditions	aye I
Cases, Hospitalizations, & Deaths by Race/Ethnicity	Page 1
COVID-19 Cases in Long-Term Care (LTC) Facilities	Page 1!
Total Hospital Capacity by Region	Page 10
COVID Patient Census by Hospital	Page 17
Nursing Homes, Rest Homes, and Skilled Nursing Facilities with 2+ Known COVID Cases	Page 19
Assisted Living Residences with 2+ Known COVID Cases	Page 2
Daily Nursing Home, Rest Home, and Assisted Living Residence Testing ProgramProgram	Page 2
PPE Distribution by Recipient Type and Geography	Page 2



Daily and Cumulative Confirmed Cases

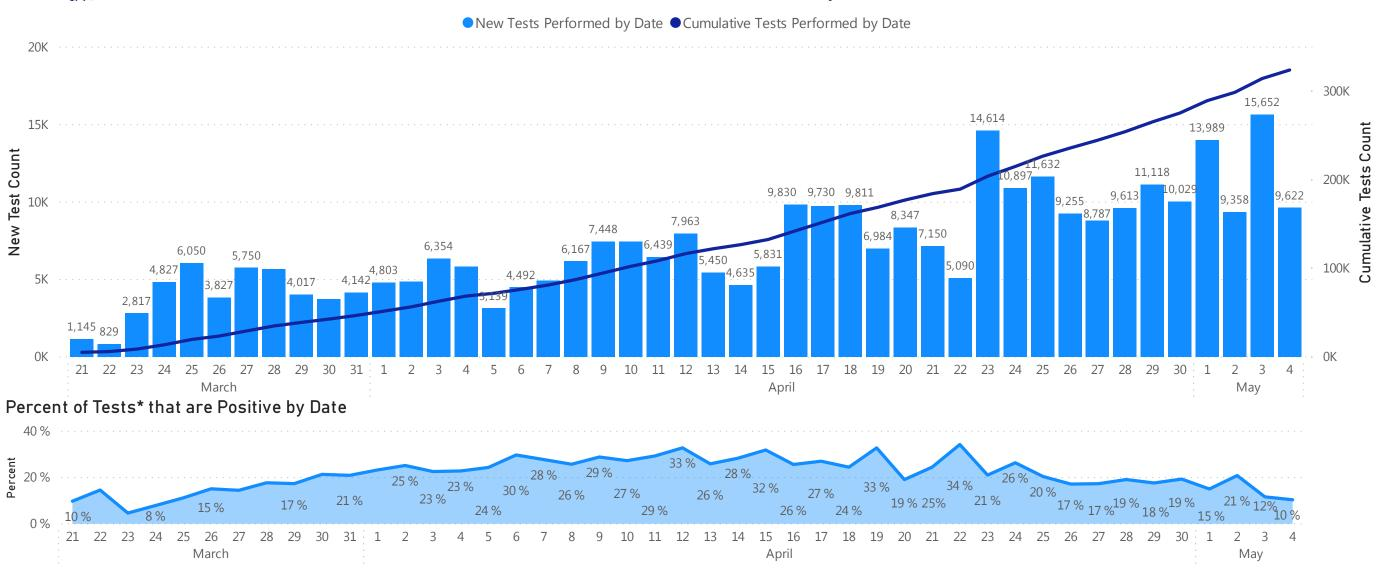
Confirmed COVID-19 Cases To Date





Testing by Date

Number of Tests* Performed by Date



Data Sources: COVID-19 Data provided by the Bureau of Infectious Disease and Laboratory Sciences; Tables and Figures created by the Office of Population Health.

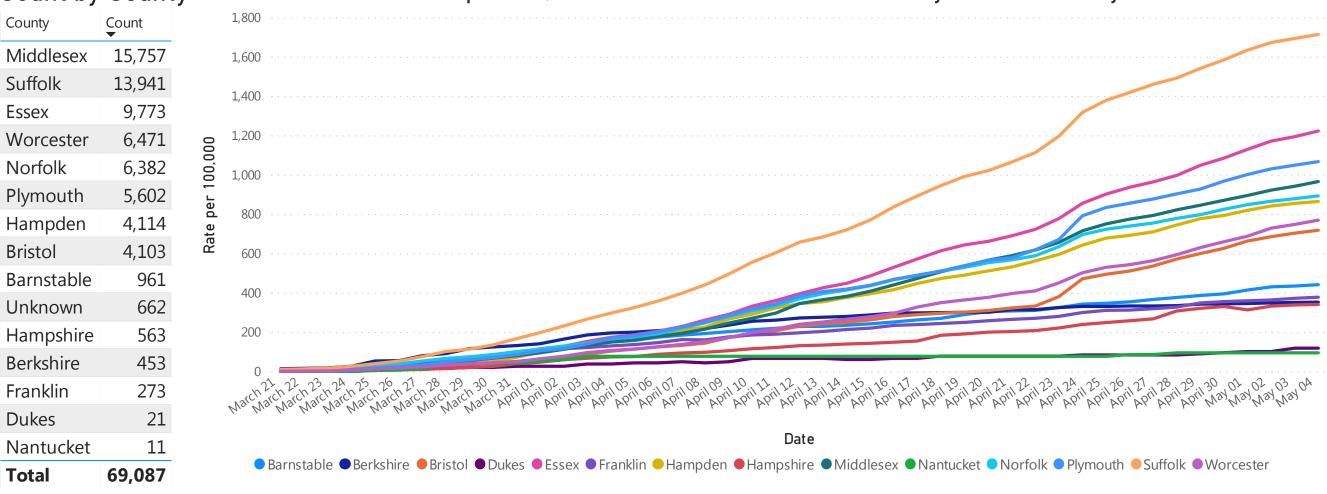
Note: all data are cumulative and current as of 10:00am on the date at the top of the page; *The on-site mobile testing (nursing homes, assisted living residence, etc.) program launched as a pilot on 3/31, increasing daily capacity throughout the first week of April, and began testing at full facilities on April 9th.



Cases and Case Growth by County

Count by County

Rate (per 100,000) of Confirmed COVID-19 Cases by Date and County



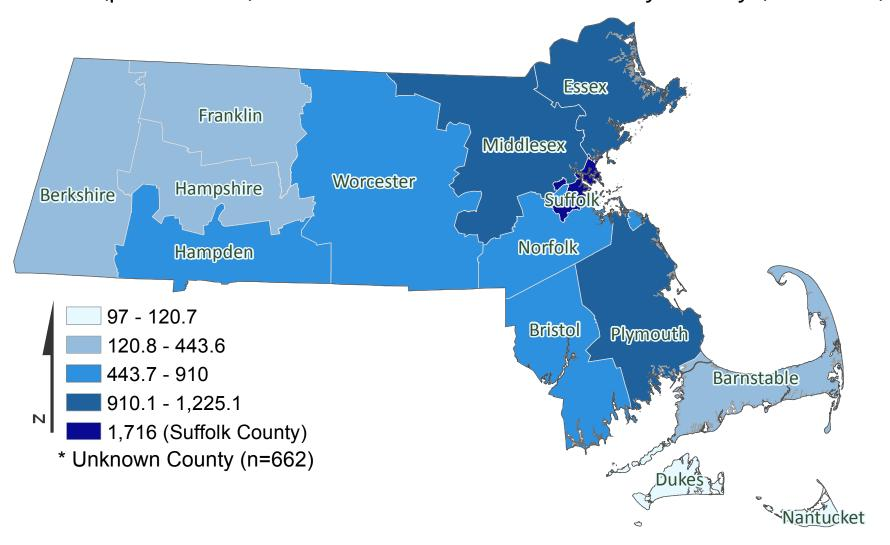
Data Sources: COVID-19 Data provided by the Bureau of Infectious Disease and Laboratory Sciences; County Population Estimates 2011-2018: Small Area Population Estimates 2011-2020, version 2018, Massachusetts Department of Public Health, Bureau of Environmental Health; Tables and Figures created by the Office of Population Health.

Note: all data are cumulative and current as of 10:00am on the date at the top of the page.



Massachusetts Department of Public Health COVID-19 Dashboard - Monday, May 4, 2020 **Prevalence by County**

Rate (per 100,000) of Confirmed COVID-19 Cases by County (n=69,087)*

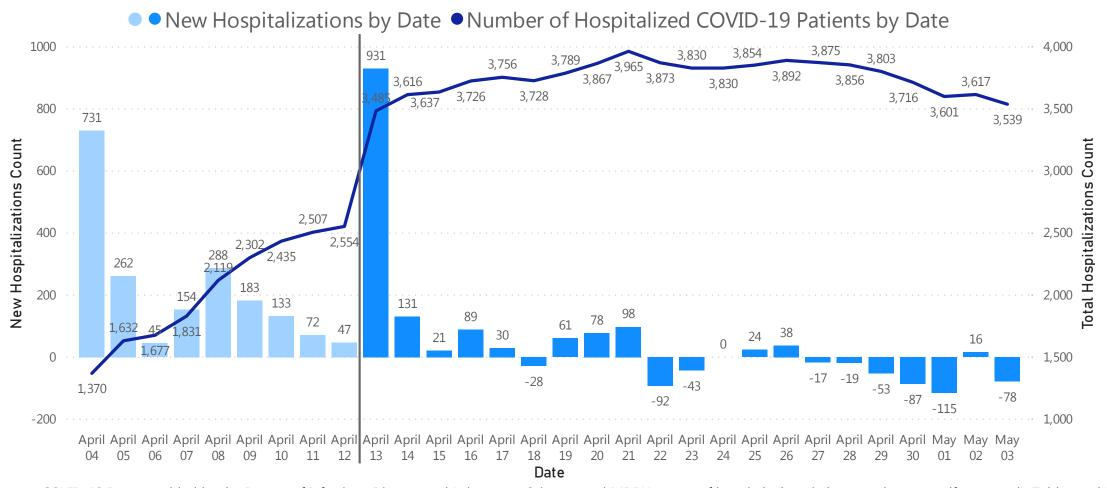


Data Sources: COVID-19 Data provided by the Bureau of Infectious Disease and Laboratory Sciences; Map created by the Office of Population Health; County Population Estimates 2011-2018: Small Area Population Estimates 2011-2020, version 2018, Massachusetts Department of Public Health, Bureau of Environmental Health; Note: All data are cumulative and current as of 10:00 am on the date at the top of the page.



Daily and Cumulative COVID-19 Hospitalizations

Patients Reported as Hospitalized* with COVID-19 by Date



COVID-19 Cases Currently Hospitalized

3,539

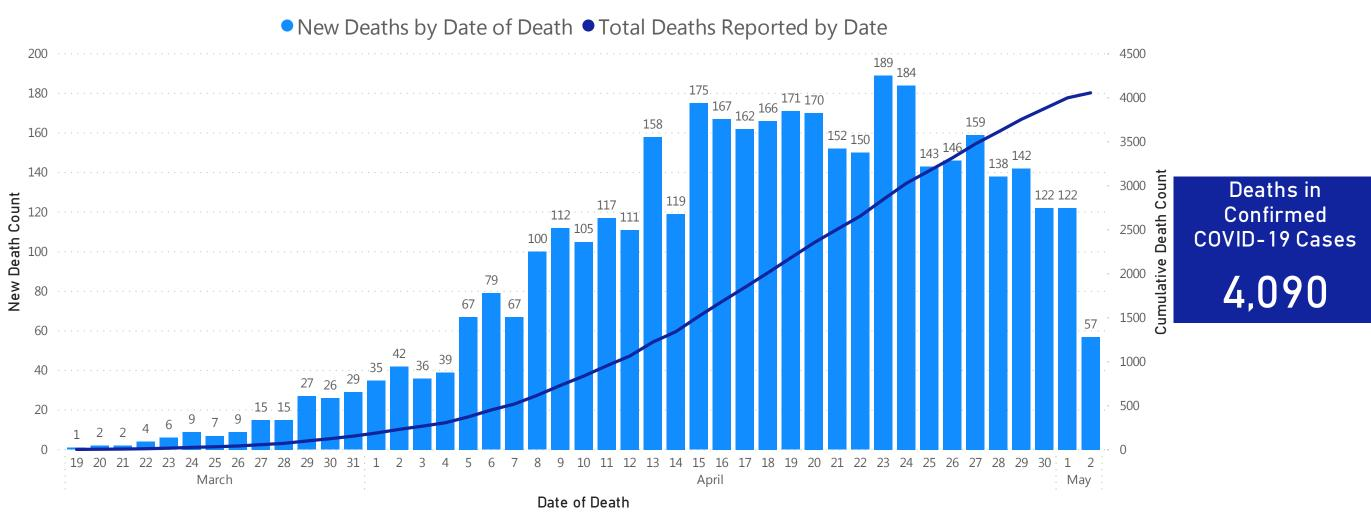
Data Sources: COVID-19 Data provided by the Bureau of Infectious Disease and Laboratory Sciences and MDPH survey of hospitals (hospital survey data are self-reported); Tables and Figures created by the Office of Population Health.

Notes: data are current as of 12:00pm on the date at the top of the page; *prior to 4/13 only confirmed cases were included in the hospitalization count data (light blue bars); starting 4/13 both confirmed and suspected cases are included (dark blue bars).



Daily and Cumulative Deaths

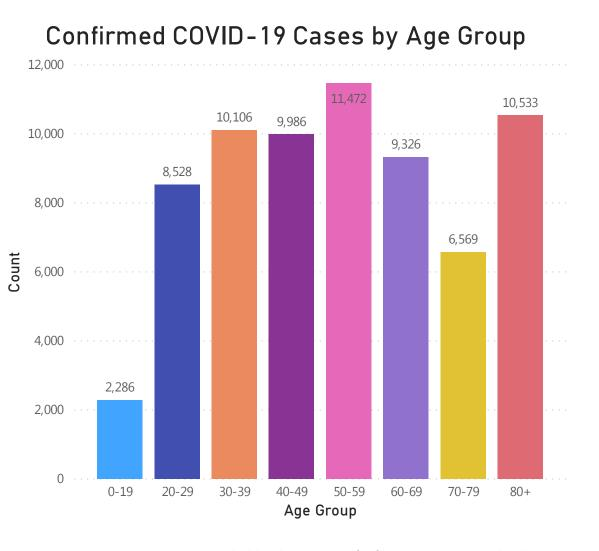
Deaths* in Confirmed COVID-19 Cases by Date of Death



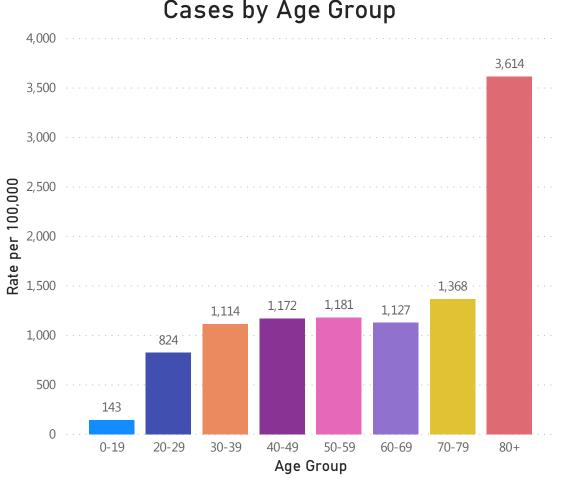
Data Sources: COVID-19 Data provided by the Bureau of Infectious Disease and Laboratory Sciences and the Registry of Vital Records and Statistics; Tables and Figures created by the Office of Population Health Note: all data are cumulative and current as of 10:00am on the date at the top of the page; *Counts on the trend chart do not match total number of deaths reported, as there is a several day lag in reporting by date of death.



Cases and Case Rate by Age Group







Average age of COVID-19 Cases

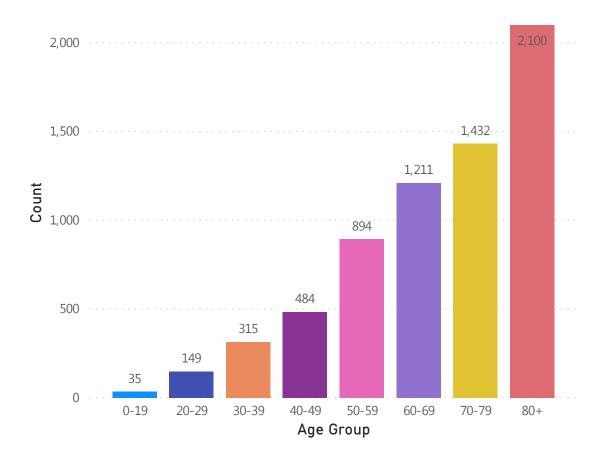
53

Data Sources: COVID-19 Data provided by the Bureau of Infectious Disease and Laboratory Sciences, Population Estimates 2011-2018: Small Area Population Estimates 2011-2020, version 2018; Tables and Figures created by the Office of Population Health.

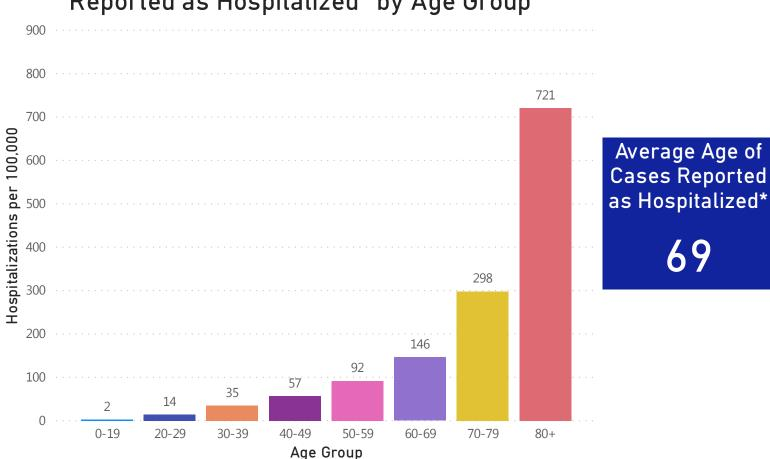


Hospitalizations & Hospitalization Rate by Age Group

Confirmed COVID-19 Cases Reported as Hospitalized* by Age Group



Rate (per 100,000) of Confirmed COVID-19 Cases Reported as Hospitalized* by Age Group

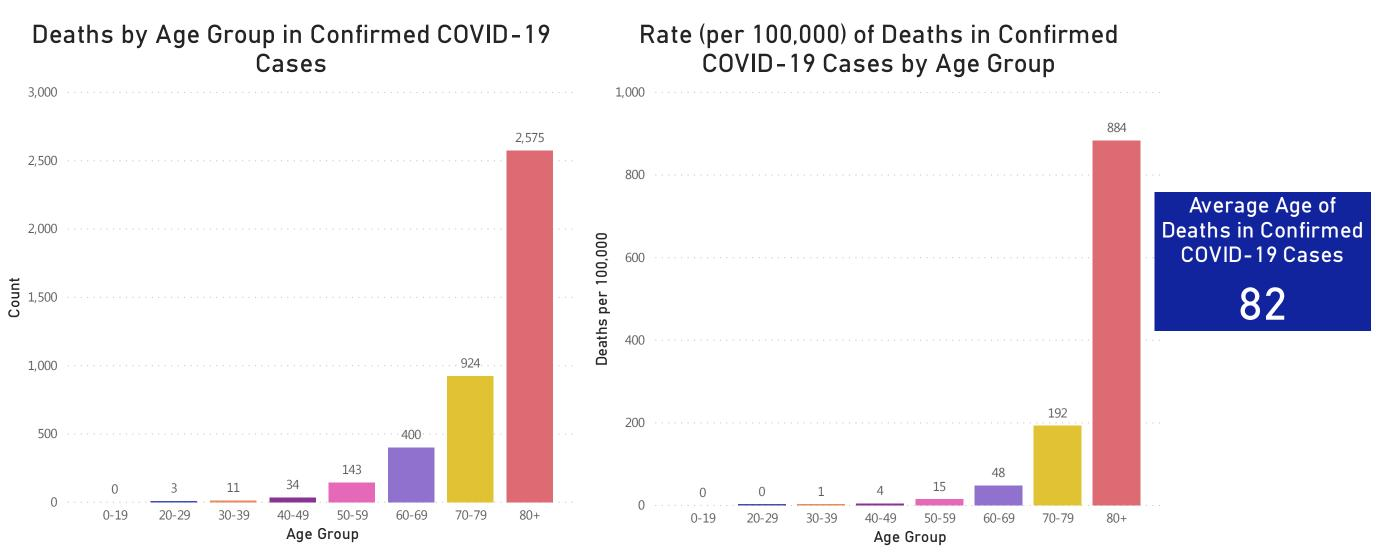


Data Sources: COVID-19 Data provided by the Bureau of Infectious Disease and Laboratory Sciences; Population Estimates 2011-2018: Small Area Population Estimates 2011-2020, version 2018; ; Tables and Figures created by the Office of Population Health.

Notes: all data are cumulative and current as of 10:00am on the date at the top of the page; *Hospitalization refers to status at any point in time, not necessarily the current status of the patient, demographic data on hospitalized patients collected retrospectively; analysis does not include all hospitalized patients and may not add up to data totals from hospital surveys



Deaths and Death Rate by Age Group



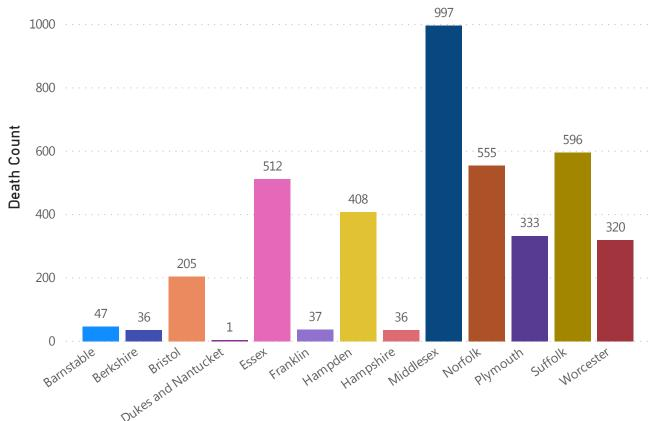
Data Sources: COVID-19 Data provided by the Bureau of Infectious Disease and Laboratory Sciences and the Registry of Vital Records and Statistics; Population Estimates 2011-2018: Small Area Population Estimates 2011-2020, version 2018; Tables and Figures created by the Office of Population Health. 11

Note: all data are cumulative and current as of 10:00am on the date at the top of the page

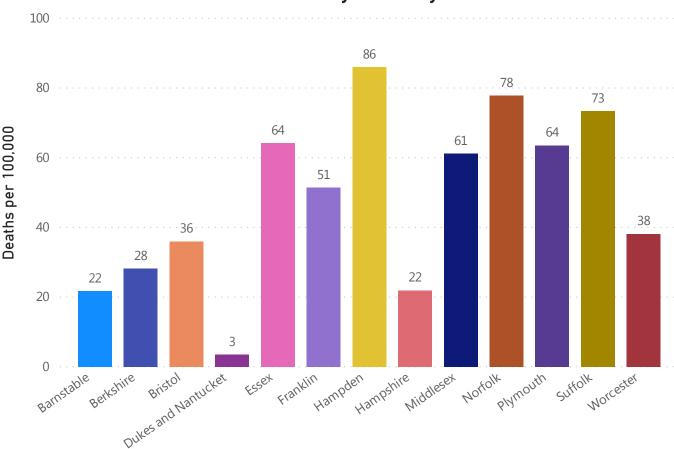


Deaths and Death Rate by County





Rate (per 100,000) of Deaths in Confirmed COVID-19 Deaths by County



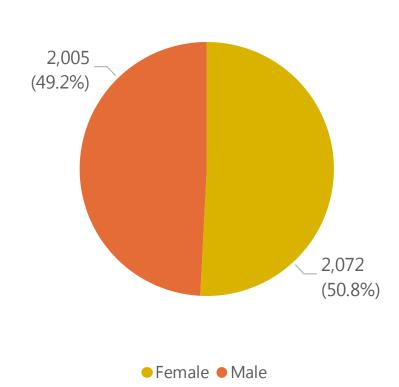
Data Sources: COVID-19 Data provided by the Bureau of Infectious Disease and Laboratory Sciences; County Population Estimates 2011-2018: Small Area Population Estimates 2011-2020, version 2018, Massachusetts Department of Public Health, Bureau of Environmental Health; Tables and Figures created by the Office of Population Health.

Note: all data are cumulative and current as of 10:00am on the date at the top of the page

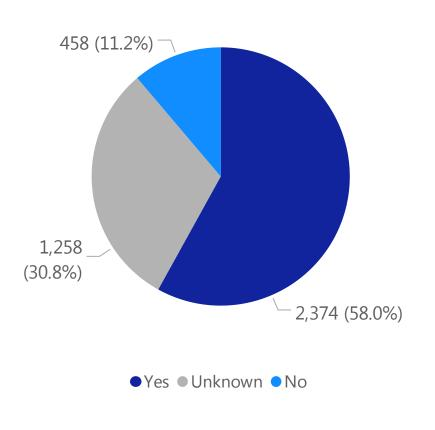


Deaths by Sex, Previous Hospitalization, & Underlying Conditions

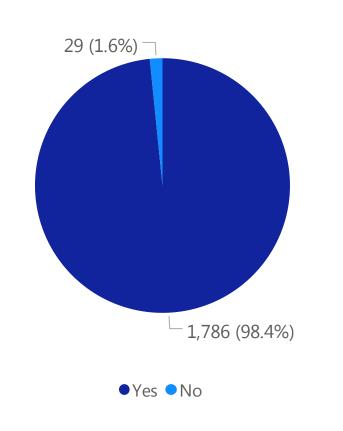
Deaths by Sex+



Deaths with a Previous Hospitalization*



Deaths** with Underlying Conditions



Data Sources: COVID-19 Data provided by the Bureau of Infectious Disease and Laboratory Sciences and the Registry of Vital Records and Statistics; Demographic data on hospitalized patients collected retrospectively; analysis does not include all hospitalized patients and may not add up to data totals from hospital survey; Tables and Figures created by the Office of Population Health.

Note: all data are cumulative and current as of 10:00am on the date at the top of the page; *Hospitalized at any point in time, not necessarily the current status; **Only includes data from deaths following completed investigation, figures are updates as additional investigations are completed; + Excludes unknown values

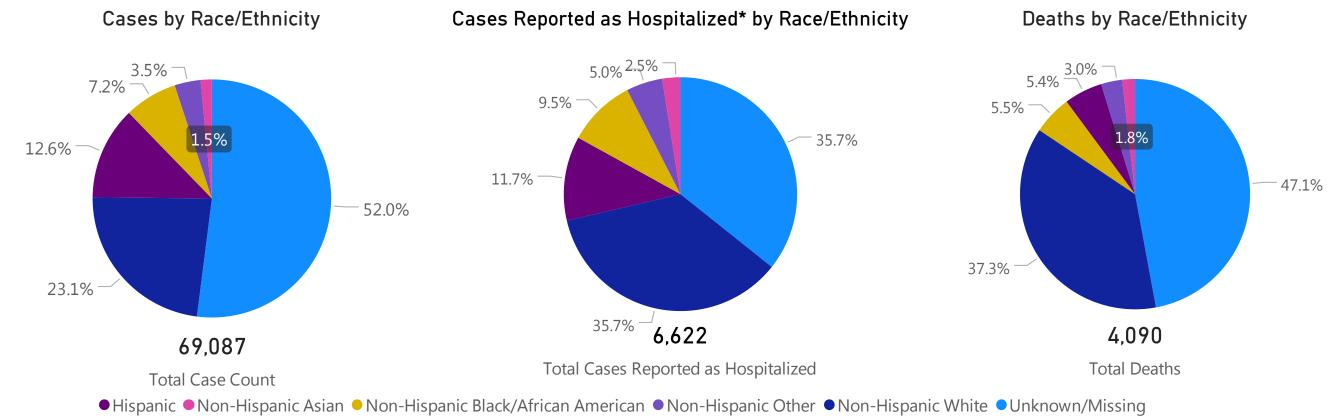


Cases, Hospitalizations, & Deaths by Race/Ethnicity

The following caveats apply to these data:

- 1. Information on race and ethnicity is collected and reported by laboratories, healthcare providers and local boards of health and may or may not reflect self-report by the individual case.
- 2. If no information is provided by any reporter on a case's race or ethnicity, DPH classifies it as missing.
- 3. A classification of unknown indicates the reporter did not know the race and ethnicity of the individual, the individual refused to provide information, or that the originating system does not capture the information.
- 4. Other indicates multiple races or that the originating system does not capture the information.

Note: COVID-19 testing is currently conducted by dozens of private labs, hospitals, and other partners and the Department of Public Health is working with these organizations and to improve data reporting by race and ethnicity, to better understand where, and on whom, the burden of illness is falling so the Commonwealth can respond more effectively. On 4/8, the Commissioner of Public Health issued an Order related to collecting complete demographic information for all confirmed and suspected COVID-19 patients.



Data Sources: COVID-19 Data provided by the Bureau of Infectious Disease and Laboratory Sciences and the Registry of Vital Records and Statistics; Demographic data on hospitalized patients collected retrospectively; analysis does not include all hospitalized patients and may not add up to data totals from hospital survey; Tables and Figures created by the Office of Population Health.

Note: all data are cumulative and current as of 10:00am on the date at the top of the page; *Hospitalization refers to status at any point in time, not necessarily the current status of the patient/demographic data on hospitalized patients collected retrospectively; analysis does not include all hospitalized patients and may not add up to data totals from hospital surveys



COVID-19 Cases in Long-Term Care (LTC) Facilities

Residents/Healthcare
Workers of Long-Term Care
Facilities with COVID-19

13,708

Long-Term Care Facilities
Reporting At Least One Case
of COVID-19

325

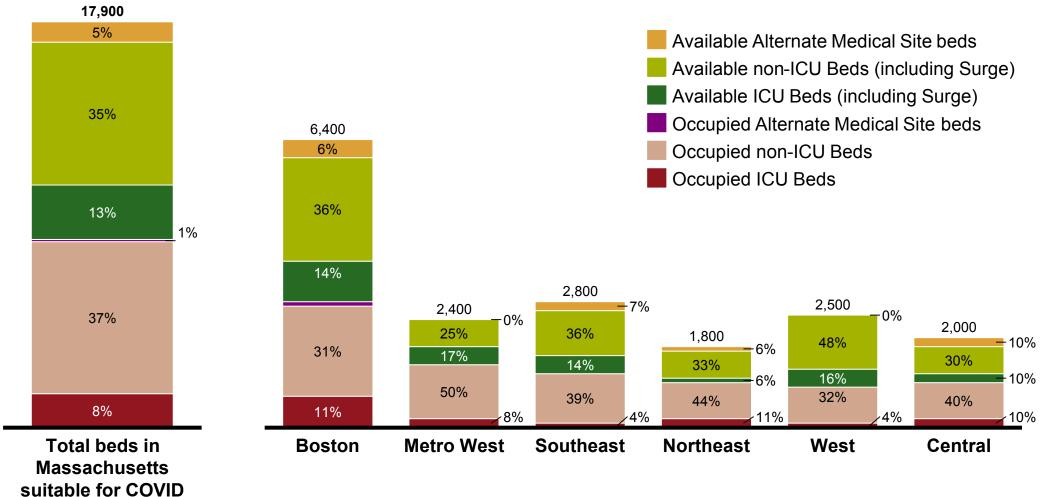
COVID-19 Deaths Reported in Long-Term Care Facilities

2,428



Total Hospital Capacity by Region

Data collected as of 5/3/2020 5:00pm



Occupancy/ availability as reported by hospitals to DPH.

Regions shown represent EOHHS Regions. Note that total bed estimates may change day-to-day due to hospitals updating surge planning. This data includes 4,900 unstaffed surge beds.



COVID Patient Census by Hospital (1/2)

Data collected as of 5/3/2020 5:00pm

		Hospitalized Total COVID	
	Hospital county	patients - suspected and	Hospitalized COVID Patients in
Hospital Name	and zip code	confirmed (including ICU)	ICU - suspected and confirmed
Addison Gilbert Hospital	Essex - 01930	0	0
Anna Jaques Hospital	Essex - 01950	19	4
Athol Memorial Hospital	Worcester - 01331	0	0
Baystate Franklin Medical Center	Franklin - 01301	7	1
Baystate Medical Center	Hampden - 01199	91	15
Baystate Noble Hospital	Hampden - 01085	3	0
Baystate Wing Hospital	Hampden - 01069	9	0
Berkshire Medical Center	Berkshire - 01201	4	2
Beth Israel Deaconess Hospital - Milton	Norfolk - 02186	44	6
Beth Israel Deaconess Hospital - Needham	Norfolk - 02492	22	3
Beth Israel Deaconess Hospital - Plymouth	Plymouth - 02360	66	2
Beth Israel Deaconess Medical Center	Suffolk - 02215	258	86
Beverly Hospital	Essex - 01915	91	8
Boston Childrens Hospital	Suffolk - 02115	5	2
Boston Medical Center	Suffolk - 02118	227	54
Brigham and Womens - Faulkner	Suffolk - 02130	53	6
Brigham and Womens Hospital	Suffolk - 02115	155	71
Brockton Hospital	Plymouth - 02302	72	13
Cambridge Hospital	Middlesex - 02139	66	22
Cape Cod Hospital	Barnstable - 02601	16	4
Carney Hospital	Suffolk - 02124	66	15
Clinton Hospital	Worcester- 01510	1	0
Cooley Dickinson Hospital	Hampshire - 01060	24	6
Emerson Hospital	Middlesex - 01742	38	3
Fairview Hospital	Berkshire - 01230	3	0
Falmouth Hospital	Barnstable - 02540	5	2
Good Samaritan Medical Center	Plymouth - 02301	80	11
Harrington Hospital	Worcester - 01550	9	2
Health Alliance-Leominster	Worcester - 01453	24	3
Heywood Hospital	Worcester - 01440	11	0
Holy Family Hospital	Essex - 01844	67	25
Holyoke Hospital	Hampden - 01040	37	3
Lahey Hospital Burlington	Middlesex - 01805	127	50



COVID Patient Census by Hospital (2/2)

Data collected as of 5/3/2020 5:00pm

		Hospitalized Total COVID	
	Hospital county	patients - suspected and	Hospitalized COVID Patients in
Hospital Name	and zip code	confirmed (including ICU)	ICU - suspected and confirmed
Lahey Hospital Peabody	Essex - 01960	0	0
Lawrence General Hospital	Essex - 01841	60	20
Lowell General Hospital	Middlesex - 01854	81	21
Marlborough Hospital	Middlesex - 01752	21	10
Marthas Vineyard Hospital	Dukes - 02557	0	0
Massachusetts General Hospital	Suffolk - 02114	360	125
Melrose Wakefield Hospital	Middlesex - 02176	51	10
Mercy Medical Center	Hampden - 01104	35	11
Merrimack Valley Hospital	Essex - 01830	0	0
MetroWest Medical Center Framingham	Middlesex - 01702	58	7
MetroWest Medical Center Natick	Middlesex - 01760	15	2
Milford Regional Medical Center	Worcester - 01757	44	8
Morton Hospital	Bristol - 02780	75	12
Mount Auburn Hospital	Middlesex - 02138	67	10
Nantucket Cottage Hospital	Nantucket - 02554	0	0
Nashoba Valley Medical Center	Middlesex - 01432	0	0
New England Baptist Hospital	Suffolk - 02120	0	2
Newton-Wellesley Hospital	Middlesex - 02462	77	13
North Shore Medical Center Salem	Essex - 01970	122	28
Norwood Hospital	Norfolk - 02062	42	7
Saint Vincent Hospital	Worcester - 01608	66	14
Saints Memorial Medical Center	Middlesex - 01852	0	0
South Shore Hospital	Norfolk - 02190	101	10
Southcoast Charlton Memorial Hospital	Bristol - 02720	44	9
St Annes Hospital	Bristol - 02721	13	0
St Elizabeths Medical Center	Suffolk - 02135	48	20
St Lukes Hospital	Bristol - 02740	59	16
Sturdy Memorial Hospital	Bristol - 02703	40	4
Tobey Hospital	Plymouth - 02571	20	5
Tufts Medical Center	Suffolk - 02111	95	51
UMass Memorial-Memorial Campus	Worcester - 01605	77	18
UMass Memorial-University Campus	Worcester - 01655	107	50
Winchester Hospital	Middlesex - 01890	61	6



Nursing Homes, Rest Homes, and Skilled Nursing Facilities With 2+ Known COVID Cases (1/5)

		Total	Number of
		Licensed	confirmed
Facility	County	Beds	cases ¹
16 Acres Healthcare Center	Hampden County	120	>30
Aberjona Nursing Center	Middlesex County	123	>30
Academy Manor	Essex County	174	>30
Advinia Care	Essex County	123	>30
Advinia Care at Wilmington	Middlesex County	142	>30
Advocate Health Care	Suffolk County	190	>30
Agawam Health Care	Hampden County	176	<10
Alden Court Nursing Care & Rehab	Bristol County	142	10-30
Alliance Health at Abbott	Essex County	55	10-30
Alliance Health at Baldwinville	Worcester County	94	>30
Alliance Health at Braintree	Norfolk County	101	>30
Alliance Health at Devereux	Essex County	64	>30
Alliance Health at Marina Bay	Norfolk County	167	>30
Alliance Health at Rosewood	Essex County	135	>30
Alliance Health at West Acres	Plymouth County	130	>30
Armenian Nursing & Rehab Center	Suffolk County	83	>30
Attleboro Health Care	Bristol County	120	>30
Baker-Katz Skilled Nursing and Rehab	Essex County	77	<10
Bay Path	Plymouth County	120	<10
Baypointe Rehab Center	Plymouth County	169	>30
Bear Hill Rehabilitation and Nursing Center	Middlesex County	169	>30
Bear Mountain Healthcare at Andover	Essex County	135	>30
Bear Mountain Healthcare at Reading	Middlesex County	123	>30
Bear Mountain Healthcare at Sudbury	Middlesex County	142	10-30
Bear Mountain Healthcare at Worcester	Worcester County	173	10-30
Beaumont Rehab & Skilled Nursing Center - Natick	Middlesex County	53	>30
Beaumont Rehabilitation and Skilled Nursing Center - Northborough	Worcester County	96	>30
Beaumont Rehabilitation and Skilled Nursing Center - Northbridge	Worcester County	154	>30
Beaumont Rehabilitation and Skilled Nursing Center - Westborough	Worcester County	152	>30
Beaumont at University Campus	Worcester County	164	10-30

		ıotai	number of
		Licensed	confirmed
Facility	County	Beds	cases1
Belmont Manor Nursing Home	Middlesex County	156	>30
Belvidere Health Center	Middlesex County	115	10-30
Benchmark SNR Living at the Commons	Middlesex County	81	10-30
Benjamin Healthcare Center	Suffolk County	205	>30
Bethany Skilled Nursing Facility	Middlesex County	169	>30
Blair House of Milford	Worcester County	73	>30
Blaire House at Tewksbury	Middlesex County	131	<10
Blaire House of Worcester	Worcester County	75	10-30
Blue Hills Health and Rehab Stoughton	Norfolk County	92	>30
Blueberry Hill Rehabilitation and Healthcare Center	Essex County	132	>30
Bostonian Nursing and Rehab	Suffolk County	121	<10
Bourne Manor Extended Care Facility	Barnstable County	142	<10
Braintree Manor HealthCare	Norfolk County	177	>30
Brandon Woods Dartmouth	Bristol County	118	>30
Briarwood Rehabilitation & Healthcare Center	Norfolk County	120	>30
Brighton House Rehabiliation & Nursing Center	Suffolk County	78	>30
Brockton Health Center	Plymouth County	123	>30
Brush Hill Care Center	Norfolk County	160	10-30
Buckley-Greenfield Healthcare Center	Franklin County	120	>30
Cambridge Rehab & Nursing Center	Middlesex County	83	>30
Campion Health & Wellness, Inc.	Middlesex County	70	<10
Cape Heritage Rehab and Health Care Center	Barnstable County	123	<10
Cape Regency Rehabilitation & Health Care Center	Barnstable County	120	>30
Care One at New Bedford	Bristol County	154	<10
CareOne at Brookline	Norfolk County	120	>30
CareOne at Concord	Middlesex County	135	>30
CareOne at Essex Park	Essex County	202	>30
CareOne at Holyoke	Hampden County	164	>30
CareOne at Lexington	Middlesex County	211	>30
CareOne at Lowell	Middlesex County	160	>30

Source: MAVEN

Number of

Staff and residents



Nursing Homes, Rest Homes, and Skilled Nursing Facilities With 2+ Known COVID Cases (2/5)

		Total	Number of
		Licensed	confirmed
Facility	County	Beds	cases ¹
CareOne at Millbury	Worcester County	154	>30
CareOne at Newton	Middlesex County	202	>30
CareOne at Northampton	Hampshire County	125	>30
CareOne at Peabody	Essex County	150	>30
CareOne at Randolph	Norfolk County	168	>30
CareOne at Redstone	Hampden County	254	>30
CareOne at Weymouth	Norfolk County	154	>30
CareOne at Wilmington	Middlesex County	132	>30
Carleton-Willard Village	Middlesex County	179	10-30
Carlyle House	Middlesex County	55	>30
Casa de Ramana Rehabiliation Center	Middlesex County	124	>30
Catholic Memorial Home	Bristol County	300	<10
Cedar View Rehabilitation and Healthcare Center	Essex County	106	>30
Center for Extended Care at Amherst	Hampshire County	134	>30
Chapin Center	Hampden County	160	>30
Charlene Manor & Extended Care Facility	Franklin County	123	10-30
Chestnut Woods Rehab	Essex County	88	>30
Chetwynde Healthcare	Middlesex County	75	10-30
Chicopee Rehab and Nursing Center	Hampden County	68	<10
Christopher House of Worcester	Worcester County	156	<10
Clifton Rehab and Nursing Center	Bristol County	142	<10
Coleman House	Worcester County	22	>30
Colony Center for Health & Rehabilitation	Plymouth County	92	>30
Commons Residence at Orchard Cove	Norfolk County	45	>30
Copley at Stoughton	Norfolk County	123	10-30
Countryside Health Care of Milford	Worcester County	109	<10
Courtyard Nursing Care Center	Middlesex County	224	>30
D'Youville Senior Care	Middlesex County	208	>30
Day Brook Village Senior Living	Hampden County	92	>30
Dedham Healthcare	Norfolk County	145	10-30

		Total	Number of
		Licensed	confirmed
Facility	County	Beds	cases ¹
Den-Mar Health and Rehab Center	Essex County	76	10-30
Dexter House Healthcare	Middlesex County	130	10-30
East Longmeadow Skilled Nursing Center	Hampden County	119	>30
Eastpointe Rehabilitation	Suffolk County	195	>30
Elaine Center at Hadley	Hampshire County	154	10-30
Eliot Center for Health and Rehab	Middlesex County	114	>30
Elizabeth Seton Residence	Norfolk County	84	>30
Elmhurst Healthcare	Middlesex County	45	10-30
Fairhaven Healthcare Center of Lowell	Middlesex County	169	>30
Fairview Commons Nursing & Rehabilitation	Berkshire County	146	<10
Fall River Healthcare	Bristol County	176	10-30
Fitchburg HealthCare	Worcester County	160	>30
Garden Place Health Care	Bristol County	133	10-30
Glen Ridge Nursing Care Center	Middlesex County	164	>30
Gloucester HealthCare	Essex County	101	>30
Governor's Center	Hampden County	100	>30
Greenwood Nursing and Rehab Center	Middlesex County	36	10-30
Hancock Park Rehabilitation & Nursing Center	Norfolk County	142	>30
Hannah Duston Healthcare Center	Essex County	128	<10
Harbor House Nursing & Rehab Center	Plymouth County	142	10-30
Hathaway Manor Extended Care	Bristol County	142	10-30
Hathorne Hill	Essex County	120	10-30
Heathwood Healthcare	Middlesex County	73	10-30
Hellenic Nursing & Rehab Center	Norfolk County	154	>30
Heritage Hall East	Hampden County	123	>30
Heritage Hall North	Hampden County	124	10-30
Heritage Hall West	Hampden County	164	>30
Hermitage Healthcare	Worcester County	101	<10
Highview of Northampton	Hampshire County	120	10-30
Holy Trinity Nursing and Rehabilitation Center	Worcester County	113	>30

Staff and residents



Nursing Homes, Rest Homes, and Skilled Nursing Facilities With 2+ Known COVID Cases (3/5)

Total Number of

	1 1	
	Licensea	confirmed
County	Beds	cases ¹
Essex County	120	>30
Barnstable County	132	<10
Middlesex County	84	<10
Essex County	180	>30
Essex County	57	10-30
Worcester County	141	>30
Norfolk County	71	<10
Norfolk County	138	>30
Hampden County	200	>30
Suffolk County	120	>30
Worcester County	82	<10
Essex County	65	10-30
Suffolk County	120	10-30
Essex County	123	10-30
Suffolk County	100	10-30
Barnstable County	132	<10
Middlesex County	155	10-30
Bristol County	123	>30
Worcester County	133	<10
Middlesex County	124	>30
Plymouth County	150	10-30
Bristol County	154	>30
Middlesex County	94	>30
Hampden County	123	10-30
Essex County	123	>30
Plymouth County	117	<10
Worcester County	154	<10
Plymouth County	150	10-30
Middlesex County	120	>30
Suffolk County	123	>30
	Essex County Barnstable County Middlesex County Essex County Essex County Worcester County Norfolk County Norfolk County Hampden County Suffolk County Worcester County Essex County Suffolk County Essex County Suffolk County Essex County Suffolk County Barnstable County Middlesex County Worcester County Bristol County Worcester County Middlesex County Hiddlesex County Plymouth County Bristol County Worcester County Middlesex County Plymouth County Hampden County Essex County Plymouth County Plymouth County Worcester County Plymouth County Middlesex County Plymouth County Middlesex County	County Beds Essex County 120 Barnstable County 132 Middlesex County 84 Essex County 180 Essex County 57 Worcester County 141 Norfolk County 71 Norfolk County 138 Hampden County 200 Suffolk County 120 Worcester County 82 Essex County 65 Suffolk County 120 Essex County 123 Suffolk County 100 Barnstable County 132 Middlesex County 155 Bristol County 123 Worcester County 124 Plymouth County 150 Bristol County 154 Middlesex County 123 Essex County 123 Plymouth County 117 Worcester County 154 Middlesex County 123 Plymouth County 150 Middle

		Total	Number of confirmed
Facility	County	Beds	cases ¹
Linden Ponds	Plymouth County	132	10-30
Longmeadow of Taunton	Bristol County	100	10-30
Loomis Lakeside at Reeds Landing	Hampden County	15	10-30
Lutheran Rehabilitation and Skilled Care Center	Worcester County	150	<10
Lydia Taft House	Worcester County	53	<10
MI Nursing and Restorative Center	Essex County	250	>30
Madonna Mannor Nursing Home	Bristol County	129	>30
Maples Rehab & Nursing Center	Norfolk County	144	<10
Maplewood Rehab and Nursing	Essex County	120	<10
Marian Manor	Suffolk County	355	>30
Marion Manor of Taunton	Bristol County	116	<10
Marist Hill Nursing & Rehabilitation Center	Middlesex County	123	>30
Marlborough Hills Rehab & Healthcare Center	Middlesex County	196	>30
Mary Ann Morse Nursing & Rehab Center	Middlesex County	124	>30
Masconomet Healthcare Center	Essex County	123	>30
Mattapan Health and Rehab	Suffolk County	85	10-30
Mayflower Place Nursing and Rehab West Yarmouth	Barnstable County	72	<10
Meadow Green Rehabilitation and Nursing Cente	Middlesex County	123	>30
Medford Rehabilitation & Nursing Center	Middlesex County	142	>30
Medway Country Manor Skilled Nursing & Rehab	Norfolk County	123	10-30
Melrose Healthcare	Middlesex County	106	10-30
Merrimack Valley Health Center	Essex County	203	10-30
Milford Center	Worcester County	135	>30
Mont Marie Rehabilitation & Healthcare Center	Hampden County	84	10-30
Mt. St. Vincent Nursing Home	Hampden County	125	>30
Neville Center	Middlesex County	112	>30
Nevins Nursing & Rehab Center	Essex County	153	>30
New England Homes for the Deaf, Inc	Essex County	81	10-30
NewBridge on the Charles	Norfolk County	48	>30
Newfield House Convalescent Home	Plymouth County	100	10-30

^{1.} Staff and residents



Nursing Homes, Rest Homes, and Skilled Nursing Facilities With 2+ Known COVID Cases (4/5)

Total Number of

		i Otai	Humber of
		Licensed	confirmed
Facility	County	Beds	cases ¹
Northwood Rehabilitation and Healthcare Center	Middlesex County	123	>30
Norwood Healthcare	Norfolk County	170	>30
Notre Dame Long Term Care Center	Worcester County	123	>30
Oak Knoll Nursing Home	Middlesex County	123	>30
Oakhill Healthcare	Plymouth County	123	10-30
Oaks Nursing Home	Bristol County	122	<10
Our Lady's Haven Skilled Nursing & Rehabilitative Care	Bristol County	117	>30
Oxford Rehab & Healthcare	Essex County	120	>30
Palm Skilled Nursing Center	Middlesex County	124	>30
Park Avenue Health Center	Middlesex County	89	>30
Park Place Nursing & Rehabilitation Center	Suffolk County	53	10-30
Parkway Health & Rehabilitation Center	Suffolk County	141	>30
Parsons Hill Rehab and Health Care Center	Worcester County	162	>30
Penacook Place	Essex County	160	>30
Phillips Manor Nursing Home	Essex County	29	10-30
Pilgrim Rehabilitation and Skilled Nursing Facility	Essex County	152	>30
Pine Knoll Nursing	Middlesex County	81	>30
Pleasant Bay Nursing	Barnstable County	135	>30
Pleasant Street Rest Home	Bristol County	60	10-30
Plymouth Harborside Healthcare	Plymouth County	101	<10
Poet's Seat	Franklin County	63	10-30
Pope Nursing home	Norfolk County	49	>30
Prescott House	Essex County	126	10-30
Presentation Rehabilitation & Skilled Care Center	Suffolk County	122	>30
Queen Anne Nursing Home	Plymouth County	106	>30
Quincy Health & Rehabilitation Center	Norfolk County	126	>30
Recuperative Services Unit - Hebrew Rehabiliation Center	Suffolk County	50	>30
Rehabilitation and Nursing Center at Everett	Middlesex County	183	>30
Reservoir Center for Health & Rehab	Middlesex County	144	10-30
Revolution Charlwell	Norfolk County	124	>30
toff and and the fo			

		Total	Number of
		Licensed	confirmed
Facility	County	Beds	cases ¹
Revolution Kimwell	Bristol County	124	>30
River Terrace Rehab and Healthcare Center	Worcester County	82	>30
Rivercrest Long Term Care	Middlesex County	42	>30
Royal Braintree Nursing and Rehab	Norfolk County	204	>30
Royal Cape Cod Nursing Center	Barnstable County	99	>30
Royal Meadow View Center	Middlesex County	113	>30
Royal Norwell Nursing and Rehabilitation	Plymouth County	86	>30
Royal Nursing, LLC	Barnstable County	121	<10
Royal Wood Mill Center	Essex County	94	>30
Sachem Center for Health & Rehabilitation	Plymouth County	111	>30
Sacred Heart Nursing Home	Bristol County	217	>30
Sancta Maria Nursing Facility	Middlesex County	141	>30
Sarah Brayton Nursing Center	Bristol County	183	<10
Saugus Rehab and Nursing	Essex County	80	10-30
Seacoast Nursing and Rehab Center	Essex County	142	<10
Serenity Hill Nursing Home	Norfolk County	44	10-30
Seven Hills At Groton	Middlesex County	83	<10
Sherrill House	Suffolk County	196	>30
Shrewsbury Nursing & Rehab Center	Worcester County	99	10-30
Skilled Nursing Facility at North Hill	Norfolk County	72	>30
Soldiers' Home Chelsea	Suffolk County	88	>30
Soldiers' Home in Holyoke	Hampden County	247	>30
Somerset Ridge Center	Bristol County	135	<10
South Dennis Healthcare Center	Barnstable County	128	10-30
South Shore Rehabilitation	Plymouth County	96	>30
Southeast Health Care Center	Bristol County	171	>30
Southpointe Rehab Center	Bristol County	152	>30
Southwood at Norwell Nursing	Plymouth County	142	10-30
Spaulding Nursing & Therapy Center - Brighton	Suffolk County	123	10-30
St. Camillus Health Center	Worcester County	123	<10

Staff and residents



Nursing Homes, Rest Homes, and Skilled Nursing Facilities With 2+ Known COVID Cases (5/5)

		Total	Number of
		Licensed	confirmed
Facility	County	Beds	cases ¹
St. Joseph Rehabilitation and Nursing	Suffolk County	123	>30
St. Joseph's Manor	Plymouth County	118	>30
St. Mary Health Care Center	Worcester County	172	>30
St. Patrick's Manor	Middlesex County	333	>30
Sterling Village	Worcester County	143	10-30
Stone Rehabilitation & Senior Living	Middlesex County	82	>30
Stonehedge Rehab	Suffolk County	79	>30
Sudbury Pine Extended Care	Middlesex County	92	10-30
Sunny Acres Nursing and Rehab	Middlesex County	93	10-30
Sutton Hill Center	Essex County	142	10-30
The Boston Home	Suffolk County	96	<10
The Brentwood Rehabilitation and Healthcare Center	Essex County	159	>30
The Ellis Nursing and Rehabilitation Center	Norfolk County	191	>30
The German Center for Extended Care	Suffolk County	31	>30
The Guardian Center	Plymouth County	123	>30
The Highlands	Worcester County	168	>30
The Meadows	Essex County	60	<10
The Meadows of Central Massachusetts	Worcester County	135	>30
The Newton Wellesley Center for Alzheimers Care	Norfolk County	110	>30
The Pavilion	Barnstable County	82	<10
Timberlyn Heights	Berkshire County	71	<10
Town & Country Health Care Center	Middlesex County	80	10-30
Tremont Rehabilitation	Plymouth County	104	>30
Twin Oaks Rehab	Essex County	101	>30
VA Brockton Hospital (subacute rehab and nursing center)	Plymouth County	36	10-30
Vero Health and Rehab of Hampden	Hampden County	100	<10
Vero Health and Rehab of Wilbraham	Hampden County	135	>30
Wachusett Manor	Worcester County	96	>30
Wakefield Center	Middlesex County	149	>30
Walpole Healthcare Nursing Home	Norfolk County	90	>30
toff and rasidanta			

		Total	Number of
		Licensed	confirmed
Facility	County	Beds	cases ¹
Watertown Health Center	Middlesex County	163	>30
Waterview Lodge	Middlesex County	103	10-30
Webster Manor Rehabilitation & Health Care Center	Worcester County	135	<10
Webster Park Rehabilitation & Healthcare Center	Plymouth County	110	>30
Wedgemere Healthcare	Bristol County	94	10-30
West Newton HealthCare	Middlesex County	123	10-30
West Revere Health Center	Suffolk County	119	>30
West Roxbury Health and Rehab Center	Suffolk County	76	>30
West Side House	Worcester County	91	10-30
Westborough Healthcare	Worcester County	117	>30
Westford House	Middlesex County	123	>30
Williamstown Commons	Berkshire County	180	>30
Willow Manor	Middlesex County	90	<10
Winchester Nursing Center	Middlesex County	121	10-30
Windsor Nursing & Retirement Home	Barnstable County	120	<10
Wingate at Chestnut HIII	Norfolk County	135	>30
Wingate at Harwich	Barnstable County	135	<10
Wingate at Haverhill	Essex County	146	>30
Wingate at Needham	Norfolk County	142	>30
Wingate at Sharon	Norfolk County	66	<10
Wingate at Silver Lake	Plymouth County	164	10-30
Wingate at Weston	Middlesex County	160	>30
Woburn Nursing Center, Inc.	Middlesex County	140	>30
Worcester Health Center	Worcester County	160	>30
Worcester Rehabilitation	Worcester County	160	>30

Staff and residents



Assisted Living Residences With 2+ Known COVID

Cases (1/3)

Data collected as of 5/4/20	Maximum Capacity	Number of confirmed	
Facility	County		cases ¹
Adelaide of Newton Centre	Middlesex County	61	<10
All American Assisted Living at Hanson	Plymouth County	96	10-30
All American Assisted Living at Raynham	Bristol County	112	<10
All American Assisted Living at Wrentham	Norfolk County	122	10-30
Allerton House at Harbor Park	Plymouth County	78	<10
Allerton House at Proprietors Green	Plymouth County	110	<10
Allerton House at The Village at Duxbury	Plymouth County	36	<10
Armbrook Assisted Living	Hampden County	84	>30
Artis Senior Living of Reading	Middlesex County	64	<10
Atria Fairhaven	Bristol County	91	10-30
Atria Longmeadow Place	Middlesex County	114	<10
Atria Maplewood Place	Middlesex County	105	<10
Atria Marina Place	Norfolk County	130	<10
Atria Marland Place	Essex County	136	<10
Atria Woodbriar Place	Barnstable County	149	<10
Atrium at Faxon Woods	Norfolk County	60	10-30
Atrium at Veronica Drive	Essex County	62	10-30
Autumn Glen at Dartmouth	Bristol County	87	<10
Avita of Needham	Norfolk County	70	<10
Bayberry at Emerald Court	Middlesex County	119	<10
Benchmark Senior Living at Clapboardtree	Norfolk County	115	10-30
Benchmark Senior Living at Forge Hill	Norfolk County	109	<10
Benchmark Senior Living at Robbins Brook	Middlesex County	89	<10
Benchmark Senior Living at The Commons in Lincoln	Middlesex County	81	<10
Benchmark Senior Living at Woburn	Middlesex County	97	10-30
Bertram House of Swampscott	Essex County	70	10-30
Billerica Crossings	Middlesex County	78	<10
Blaire House at Tewksbury Assisted Living	Middlesex County	35	<10
Bridges by EPOCH at Hingham	Plymouth County	54	<10
Bridges by EPOCH at Pembroke	Plymouth County	54	<10

Facility	County	Maximum Capacity	Number of confirmed cases ¹
Bridges by EPOCH at Sudbury	Middlesex County	54	10-30
Bridges by EPOCH at Westford	Middlesex County	56	10-30
Bridges by EPOCH at Westwood	Norfolk County	72	<10
Brigham House	Middlesex County	62	<10
Brightview Arlington	Middlesex County	93	<10
Brightview Concord River	Middlesex County	93	<10
Brightview Danvers	Essex County	84	10-30
Brightview of North Andover	Essex County	123	10-30
Broadview	Worcester County	63	10-30
Brookdale Attleboro	Bristol County	151	<10
Brookdale Cape Cod	Barnstable County	118	<10
Brookdale Cushing Park	Middlesex County	116	<10
Brookdale Quincy Bay	Norfolk County	150	<10
Cadbury Commons	Middlesex County	80	>30
Cape Cod Senior Residences at Pocasset	Barnstable County	60	10-30
Carmel Terrace	Middlesex County	76	<10
Carriage House at Lee's Farm	Middlesex County	63	10-30
Chestnut Knoll at Glenmeadow	Hampden County	34	<10
Chestnut Park at Cleveland Circle	Suffolk County	88	<10
Christopher Heights of Attleboro	Bristol County	81	10-30
Christopher Heights of Belchertown	Hampshire County	95	<10
Christopher Heights of Worcester	Worcester County	80	10-30
Clifton Assisted Living Community	Bristol County	66	<10
Cohen Florence Levine Estates	Suffolk County	69	<10
Coleman House	Worcester County	22	<10
Compass on the Bay	Suffolk County	55	10-30
Concord Park	Middlesex County	86	<10
Connemara Senior Living Campello	Plymouth County	109	<10
Cornerstone at Canton	Norfolk County	92	10-30
Cornerstone at Milford	Worcester County	90	10-30

Staff and residents



Assisted Living Residences With 2+ Known COVID

Cases (2/3)

Data collected as of 5/4	Maximum Capacity	Number of confirmed		
Facility	County		cases ¹	
Country Club Heights	Middlesex County	107	10-30	
East Village Place	Hampden County	77	<10	
Evans Park at Newton Corner	Middlesex County	115	<10	
Florence & Chafetz Home for Specialized Care	Suffolk County	36	<10	
Gery & Emil Eisenberg Residence	Worcester County	80	10-30	
Goddard House	Norfolk County	119	10-30	
Golden Pond Assisted Living	Middlesex County	173	10-30	
Grove Manor Estates	Norfolk County	70	<10	
Harriett and Ralph Kaplan Estates	Essex County	133	10-30	
Haverhill Crossings	Essex County	109	<10	
Hearthstone at Choate	Middlesex County	25	10-30	
Heights Crossing	Plymouth County	107	>30	
Heritage at Framingham	Middlesex County	102	<10	
Heritage Woods	Hampden County	1115	<10	
Herrick House	Essex County	90	10-30	
John Bertram House	Essex County	27	<10	
Landmark at Monastery Heights	Hampden County	120	10-30	
Landmark at Ocean View	Essex County	91	>30	
Laurelwood at The Pinehills	Plymouth County	83	<10	
Life Care Center of Stoneham	Middlesex County	18	<10	
Loomis Lakeside at Reeds Landing	Hampden County	15	<10	
Maplewood at Brewster	Barnstable County	153	<10	
Maplewood at Weston	Middlesex County	130	<10	
Marguerite's House	Essex County	106	<10	
Mason Wright Assisted Living	Hampden County	99	>30	
Methuen Village at Riverwalk Park	Essex County	95	10-30	
Neville Place	Middlesex County	73	<10	
New Horizons at Choate	Middlesex County	40	<10	
New Pond Village	Norfolk County	34	<10	
NewBridge on the Charles	Norfolk County	94	<10	

		Maximum Capacity	Number of confirmed	
Facility	County		cases ¹	
Notre Dame du Lac	Worcester County	166	>30	
Orchard Hill	Middlesex County	80	<10	
Orchard Valley of Wilbraham	Hampden County	66	<10	
Plymouth Crossings	Plymouth County	70	10-30	
Providence House	Suffolk County	139	10-30	
Putnam Farm at Danvers	Essex County	84	>30	
RiverCourt Residences	Middlesex County	66	<10	
Robbie's Place	Middlesex County	22	<10	
Rogerson House	Suffolk County	68	<10	
Ruggles Assisted Living	Suffolk County	43	<10	
Ruth's House	Hampden County	82	<10	
Scandinavian Living Center	Middlesex County	40	10-30	
Springhouse	Suffolk County	85	10-30	
Stafford Hill Assisted Living	Plymouth County	89	10-30	
Standish Village at Lower Mills	Suffolk County	108	>30	
Stone Hill at Andover	Essex County	109	<10	
Sunrise at Gardner Park	Essex County	62	<10	
Sunrise of Arlington	Middlesex County	95	>30	
Sunrise of Braintree	Norfolk County	79	10-30	
Sunrise of Burlington	Middlesex County	126	10-30	
Sunrise of Leominster	Worcester County	85	<10	
Sunrise of Lynnfield	Essex County	94	10-30	
Sunrise of Norwood	Norfolk County	88	10-30	
Sunrise of Wayland	Middlesex County	74	10-30	
Sunrise of Weston	Middlesex County	34	<10	
Susan Bailis Assisted Living Community	Suffolk County	136	<10	
The Arbors at Stoneham	Middlesex County	89	10-30	
The Arbors at Stoughton	Norfolk County	91	>30	
The Arbors at Taunton	Bristol County	87	>30	
The Arbors at Westfield	Hampden County	90	10-30	

Staff and residents



Assisted Living Residences With 2+ Known COVID

Cases (3/3)

Data collected as of 5/4/2020 8	Maximum Capacity	Number of confirmed	
Facility	County		cases ¹
The Branches of Framingham	Middlesex County	104	<10
The Branches of Marlboro	Middlesex County	104	10-30
The Branches of North Attleboro	Bristol County	104	<10
The Falls at Cordingly Dam	Middlesex County	93	>30
The Gables at Winchester	Middlesex County	141	<10
The Inn at Silver Lake	Plymouth County	93	10-30
The Linden at Danvers	Essex County	116	<10
The Linden at Dedham	Norfolk County	113	<10
The Parc at Harbor View Senior Living	Suffolk County	73	<10
The Residence at Five Corners	Bristol County	90	<10
The Residence at Pearl Street	Middlesex County	89	10-30
The Residence at Vinnin Square	Essex County	88	<10
The Rubin Home Assisted Living	Essex County	16	<10
The Saab Residence	Middlesex County	62	<10
The Woodlands Inn at Edgewood	Essex County	40	<10
Traditions of Wayland	Middlesex County	81	10-30
Village at Willow Crossings	Bristol County	118	>30
Waltham Crossings	Middlesex County	112	>30
Waterstone at Wellesley	Norfolk County	52	<10
White Oak Cottages	Norfolk County	24	<10
Whitney Place at Natick	Middlesex County	106	10-30
Whitney Place at Northborough	Worcester County	83	<10
Whitney Place at Northbridge	Worcester County	30	<10
Whitney Place at Sharon	Norfolk County	91	<10
Windrose at Weymouth	Norfolk County	53	10-30
Windrose at Woburn	Middlesex County	33	10-30
Windsor Place of Wilmington	Middlesex County	101	<10
Wingate Residences at Boylston Place	Norfolk County	48	<10
Wingate Residences at Haverhill	Essex County	69	10-30
Wingate Residences at Needham	Norfolk County	101	>30

Facility	County	Maximum Capacity	Number of confirmed cases ¹
Wood Haven Senior Living	Middlesex County	58	10-30
Youville House Assisted Living Residence, Inc.	Middlesex County	143	10-30
Youville Place	Middlesex County	101	10-30
Zelma Lacey House	Suffolk County	83	<10

^{1.} Staff and residents



Daily nursing home, rest home, assisted living residence and EHS testing program

Mobile Testing Program Key Metrics

MA National
Guard on-site
testing of NH,
RH, and ALRs

EMS on-site

facilities1

testing at EHS

	yesterday	Yesterday	(planned)
Daily facilities visited	24	15	11
Total facilities visited to date	527	542	553
Total unique facilities visited ¹	323	336	347
Daily tests completed	1,817	1,208	1,968
Total tests completed to date	28,209	29,417	31,385
Daily facilities visited	11	56	
Total facilities visited to date	865	921	
Daily tests completed	554	420	
Total tests completed to date	14,378	14,798	

Day before

Today



PPE Distribution by Recipient Type and Geography

PPE	Distr	ibution
Sun	nmary	_
By E	Entity	Type

PPE Distribution

Summary – By Region

at 9:00am	N95s/KN95s	Masks	Gowns	Gloves	Ventilators
Nursing home/Senior living	295,845	664,600	54,475	566,700	-
Hospital	213,540	190,400	28,706	120,900	675
Community health center	47,090	79,750	8,013	59,400	-
Local Municipalities (e.g. Fire, Police, Public EMS)	255,984	307,991	131,492	1,135,450	-
Public safety (30-day supply)	167,325	-	-	-	-
EMS (Private)	30,240	26,300	1,668	34,000	-
Local BOH	10,725	21,500	786	38,000	-
State agency	59,976	266,750	50,061	1,688,680	-
Other (e.g. home and pediatric care)	124,975	624,513	54,796	1,046,204	-
Total distributions	1,205,700	2,181,804	329,997	4,689,334	675
Southeastern Massachusetts	262,647	463,085	77,792	804,720	79
Metro West	274,940	435,762	52,607	458,730	136
Western Massachusetts	194,375	345,392	52,573	350,430	60
Central Massachusetts	163,460	282,217	46,432	484,950	79
Metro Boston	114,642	144,300	27,956	530,892	204
Northeastern Massachusetts	140,000	250,798	24,404	399,632	117
State agency	55,636	260,250	48,233	1,659,980	-
Total distributions	1,205,700	2,181,804	329,997	4,689,334	675

Cumulative PPE distribution as of May 4, 2020



PPE Distribution by Recipient Type and Geography

Region	Entity	N95s/KN95s	Masks	Gowns	Gloves	Ventilators	Region	Entity	N95s/KN95s	Masks	Gowns	Gloves	Ventilators
Massachusetts	Nursing home/Senior living	295,845	664,600	54,475	566,700	_	Central	Nursing home/Senior living	38,140	103,000	5,229	82,400	-
	Hospital	213,540	190,400	28,706	120,900	675	Massachusetts	Hospital	23,120	11,600	2,466	2,200	79
	Community health center	47,090	79,750	8,013	59,400	_	maooaomaootto	Community health center	8,420	20,100	1,158	12,000	
	Local municilapities ¹	255,984	307,991	131,492	1,135,450	_		Local municilapities ¹	54,615	45,284	27,609	211,450	
	Public safety (30 day supply)	167,325	-	-	-	-		Public safety (30 day supply)	14,450	-	-	-	-
	EMS (Private)	30,240	26,300	1,668	34,000	-		EMS (Private)	3,800	1,300	180	5,000	-
	Local BOH	10,725	21,500	786	38,000	-		Local BOH	1,340	3,000	90	8,000	-
	State agency	59,976	266,750	50,061	1,688,680	-		State agency	-	2,300	-	400	-
	Other (e.g. home and pediatric care)	124,975	624,513	54,796	1,046,204	-		Other (e.g. home and pediatric care)	19,575	95,633	9,700	163,500	-
	Total	1,205,700	2,181,804	329,997	4,689,334	675		Total	163,460	282,217	46,432	484,950	79
Southeastern	Nursing home/Senior living	74,340	146,900	17,812	184,400	-	Metro Boston	Nursing home/Senior living	17,370	48,950	2,766	32,700	-
Massachusetts	Hospital	51,200	42,800	10,440	47,000	79		Hospital	32,110	26,300	5,580	60,500	204
	Community health center	9,030	15,200	285	8,400	-		Community health center	9,960	14,700	3,030	17,000	-
	Local municilapities ¹	51,650	66,105	30,602	199,620	-		Local municilapities ¹	29,597	17,200	12,870	259,120	-
	Public safety (30 day supply)	37,800	-	-	-	-		Public safety (30 day supply)	6,455	-	-	-	-
	EMS (Private)	3,360	2,600	186	8,000	-		EMS (Private)	5,000	-	-	-	-
	Local BOH	320	2,000	96	6,000	-		Local BOH	3,720	1,000	300	6,000	-
	State agency	1,720	1,400	280	3,800	-	<u>-</u>	State agency	1,200	1,000	108	16,800	-
	Other (e.g. home and pediatric care)	33,227	186,080	18,091	347,500	-		Other (e.g. home and pediatric care)	9,230	35,150	3,302	138,772	-
	Total	262,647	463,085	77,792	804,720	79		Total	114,642	144,300	27,956	530,892	204
Metro West	Nursing home/Senior living	77,410	147,500	11,680	111,200	_	Northeastern	Nursing home/Senior living	39,265	97,900	6,766		
	Hospital	47,720	27,400	4,374		136	Massachusetts	Hospital	27,230	30,800	1,842		117
	Community health center	12,140	14,350	2,154	6,000			Community health center	1,680	3,300	396		
	Local municilapities ¹	53,124	69,002	22,528	133,580			Local municilapities ¹	23,170	39,358	11,351	200,000	
	Public safety (30 day supply)	42,785	-	-				Public safety (30 day supply)	32,820	-	-		
	EMS (Private)	7,520	8,600	240				EMS (Private)	1,520	6,900	120		
	Local BOH	1,560	11,500	-	6,000			Local BOH	1,600	2,000	-	7,000	
	State agency	1,420	1,800	1,390				State agency	-	-	-	-	
	Other (e.g. home and pediatric care)	31,261	155,610	10,241	192,450			Other (e.g. home and pediatric care)	12,715	70,540	3,929		
	Total	274,940	435,762	52,607	458,730	136		Total	140,000	250,798	24,404	399,632	117
Western	Nursing home/Senior living	49,320	120,350	10,222	78,800	-	State agency	Nursing home/Senior living	-	-	-	-	
Massachusetts	Hospital	32,160	51,500	4,004	-	60		Hospital	-	-	-	-	_
	Community health center	5,860	12,100	990	11,000	-		Community health center	-	-	-	-	
	Local municilapities ¹	43,828	71,042	26,532	131,680			Local municilapities ¹	-	-	-	-	_
	Public safety (30 day supply)	33,015	-	-	-			Public safety (30 day supply)	-	-	-	-	
	EMS (Private)	9,040	6,900					EMS (Private)	-	-	-	-	
	Local BOH	2,185	2,000	300	-,			Local BOH	-	-	-	-	
	State agency	-	-	50				State agency	55,636	260,250	48,233	1,659,980	
	Other (e.g. home and pediatric care)	18,967	81,500	9,533				Other (e.g. home and pediatric care)	-	-	-	-	
	Total	194,375	345,392	52,573	350,430	60		Total	55,636	260,250	48,233	1,659,980	- 29