

Overview

This COVID-19 dashboard presents data in an easy to interpret way and enhances the information provided in the previous daily reports with trends and situational insights into the epidemic. While this dashboard includes the same information from the daily reports, it presents new visuals of data and displays trends over time.

Newly Reported Cases Today

1,685

Confirmed Cases

82,182

Newly Reported Deaths Today

167

Deaths of Confirmed COVID-19 Cases

5,482

Percent of All Cases Currently Hospitalized
3%

Count of Cases Currently in ICU

781

New Tests Reported Today

14,329

Total Tests Performed

424,361

Data Sources: COVID-19 Data provided by the Bureau of Infectious Disease and Laboratory Sciences, the Registry of Vital Records and Statistics, and MDPH survey of hospitals (hospital survey data are self-reported); Tables and Figures created by the Office of Population Health.



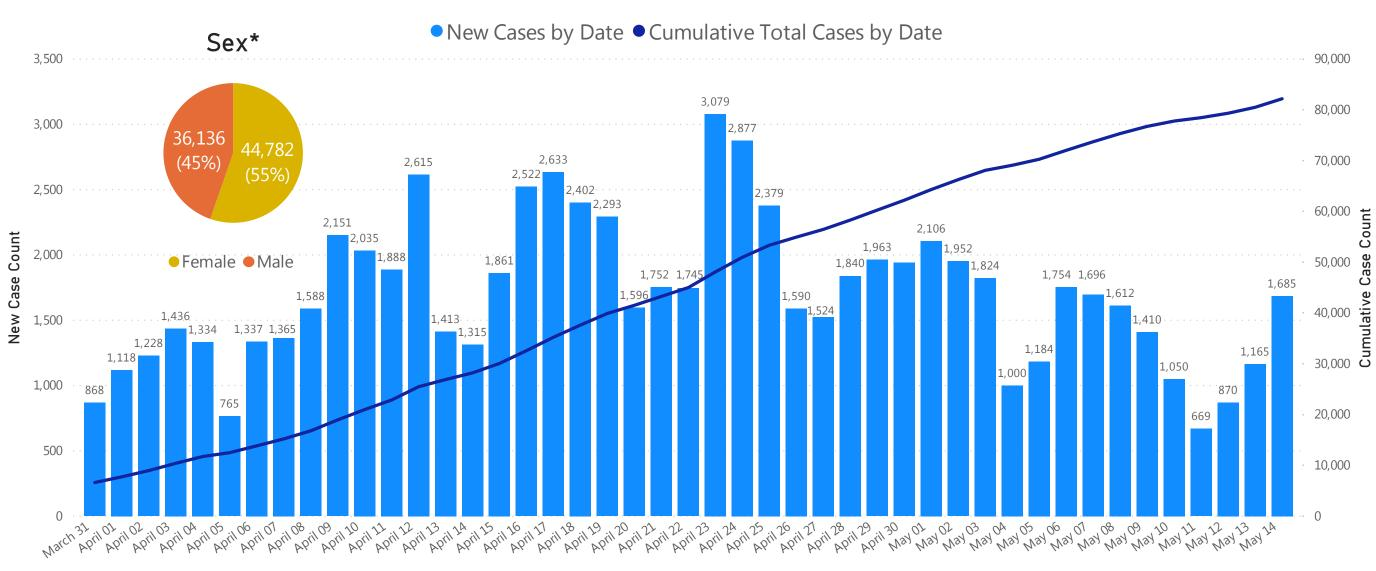
Table of Contents

Daily and Cumulative Confirmed Cases	Page 3
Daily and Cumulative Confirmed Cases Testing by Date Cases and Case Growth by County Prevalence by County	Page 4
Cases and Case Growth by County	Page 5
Prevalence by County	Page 6
Daily and Cumulative COVID-19 Hospitalizations	Page 7
Daily and Cumulative Deaths	
Cases and Case Rate by Age Group	Page 9
Hospitalizations & Hospitalization Rate by Age Group	Page 10
Deaths and Death Rate by Age Group	Page 11
Deaths and Death Rate by Age Group Deaths and Death Rate by County	Page 12
Deaths by Sex, Previous Hospitalization, & Underlying Conditions	Page 13
Cases, Hospitalizations, & Deaths by Race/Ethnicity	Page 14
COVID-19 Cases in Long-Term Care (LTC) Facilities	Page 15
Total Hospital Capacity by Region	Page 16
COVID Patient Census by Hospital	Page 17
Nursing Homes, Rest Homes, and Skilled Nursing Facilities with 2+ Known COVID Cases	Page 19
Assisted Living Residences with 2+ Known COVID Cases	Page 25
Daily Nursing Home, Rest Home, Assisted Living Residence and EHS Testing Program	Page 28
PPE Distribution by Recipient Type and Geography	
Department of Corrections on-site testing program	



Daily and Cumulative Confirmed Cases

Confirmed COVID-19 Cases To Date



Data Sources: COVID-19 Data provided by the Bureau of Infectious Disease and Laboratory Sciences; Tables and Figures created by the Office of Population Health. Note: all data are current as of 10:00am on the date at the top of the page; *Excludes unknown values



Testing by Date

Number of Tests* Performed by Date



Data Sources: COVID-19 Data provided by the Bureau of Infectious Disease and Laboratory Sciences; Tables and Figures created by the Office of Population Health.

Note: all data are current as of 10:00am on the date at the top of the page; *The on-site mobile testing (nursing homes, assisted living residence, etc.) program launched as a pilot on 3/31, increasing daily capacity throughout the first week of April, and began testing at full facilities on April 9th.

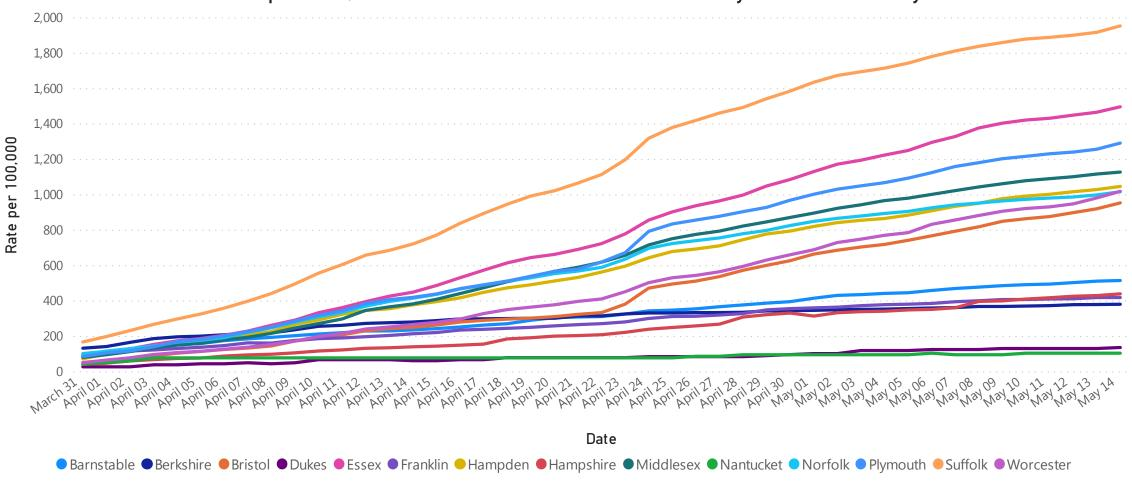


Cases and Case Growth by County

Count by County

County Count Middlesex 18,381 Suffolk 15,881 11,950 Essex Worcester 8,555 Norfolk 7,258 Plymouth 6,774 Bristol 5,440 4,974 Hampden Barnstable 1,119 Hampshire 724 Berkshire 488 Franklin 302 Unknown 300 Dukes 24 Nantucket 12 82,182 **Total**





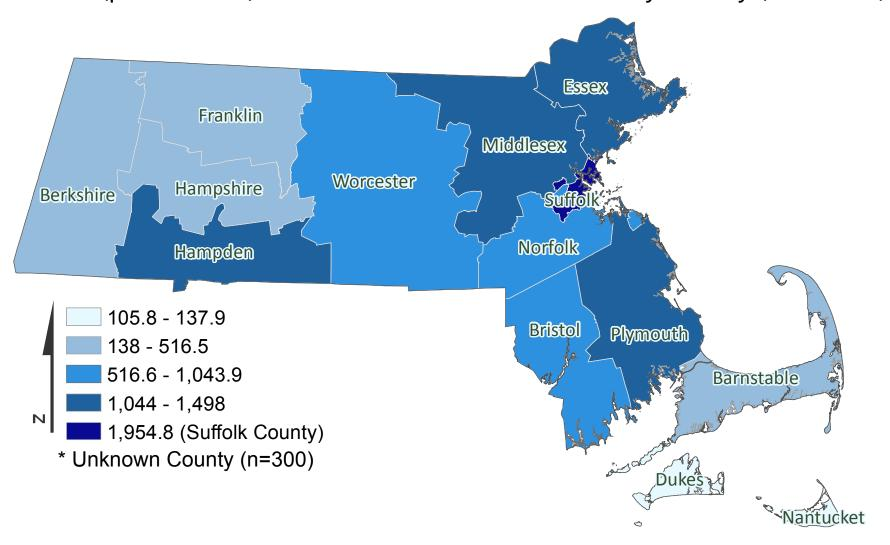
Data Sources: COVID-19 Data provided by the Bureau of Infectious Disease and Laboratory Sciences; County Population Estimates 2011-2018: Small Area Population Estimates 2011-2020, version 2018, Massachusetts Department of Public Health, Bureau of Environmental Health; Tables and Figures created by the Office of Population Health. 5

Note: all data are cumulative and current as of 10:00am on the date at the top of the page.



Massachusetts Department of Public Health COVID-19 Dashboard - Thursday, May 14, 2020 **Prevalence by County**

Rate (per 100,000) of Confirmed COVID-19 Cases by County (n=82,182)*

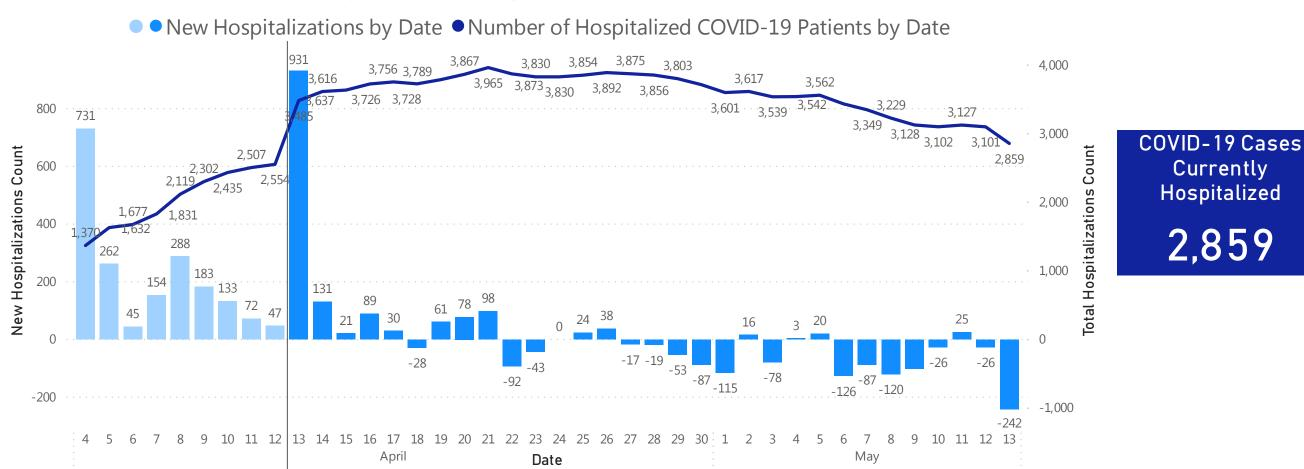


Data Sources: COVID-19 Data provided by the Bureau of Infectious Disease and Laboratory Sciences; Map created by the Office of Population Health; County Population Estimates 2011-2018: Small Area Population Estimates 2011-2020, version 2018, Massachusetts Department of Public Health, Bureau of Environmental Health; Note: All data are cumulative and current as of 10:00 am on the date at the top of the page.



Daily and Cumulative COVID-19 Hospitalizations

Patients Reported as Hospitalized* with COVID-19 by Date



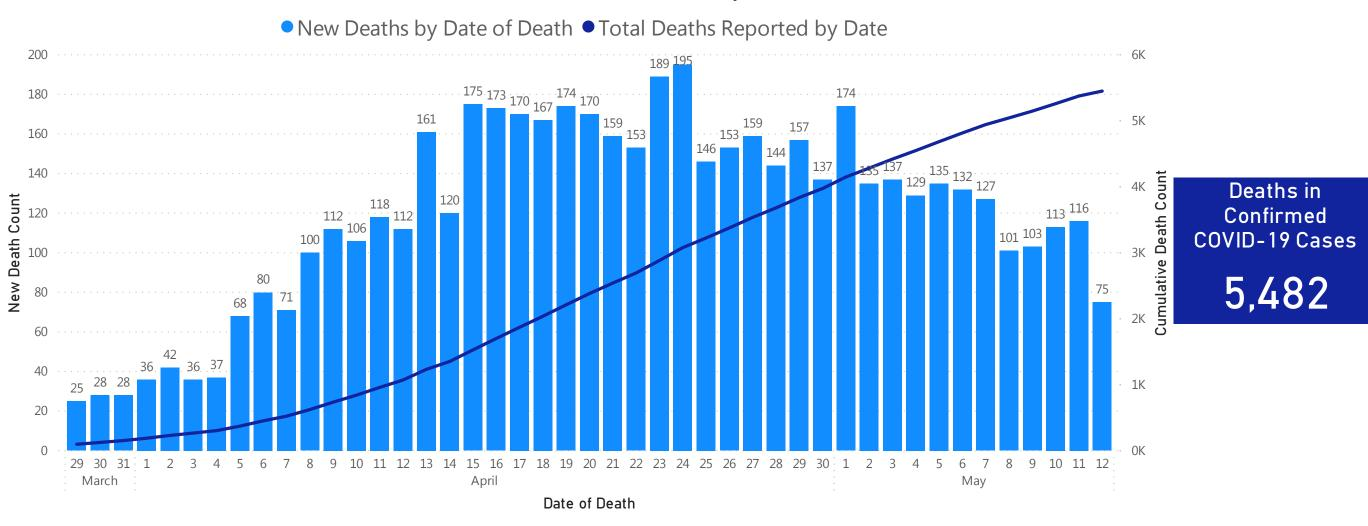
Data Sources: COVID-19 Data provided by the Bureau of Infectious Disease and Laboratory Sciences and MDPH survey of hospitals (hospital survey data are self-reported); Tables and Figures created by the Office of Population Health.

Notes: data are current as of 12:00pm on the date at the top of the page; *prior to 4/13 only confirmed cases were included in the hospitalization count data (light blue bars); starting 4/13 both confirmed and suspected cases are included (dark blue bars). Today's chart indicates fewer hospitalized cases of COVID-19. This is partially due to yesterday's clarification in the definition of a "suspected" case leading hospitals to report fewer numbers of suspected COVID-19 cases.



Daily and Cumulative Deaths

Deaths* in Confirmed COVID-19 Cases by Date of Death

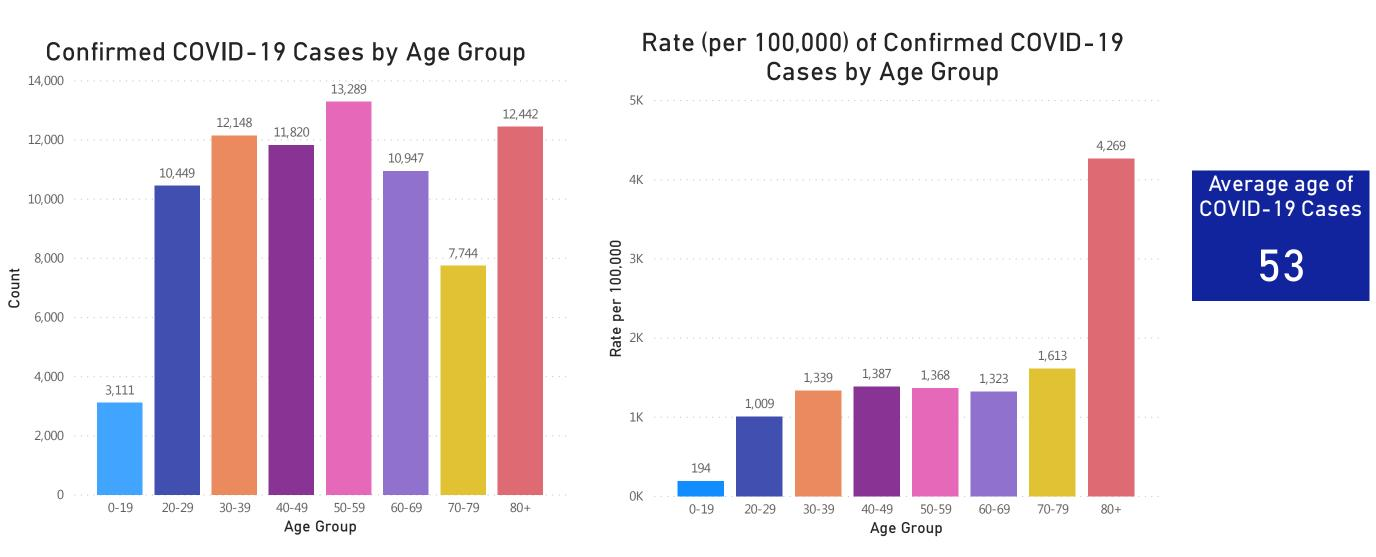


Data Sources: COVID-19 Data provided by the Bureau of Infectious Disease and Laboratory Sciences and the Registry of Vital Records and Statistics; Tables and Figures created by the Office of Population Health Note: all data are current as of 10:00am on the date at the top of the page; *Counts on the trend chart do not match total number of deaths reported, as there is a several day lag in reporting by date of death.

3



Cases and Case Rate by Age Group

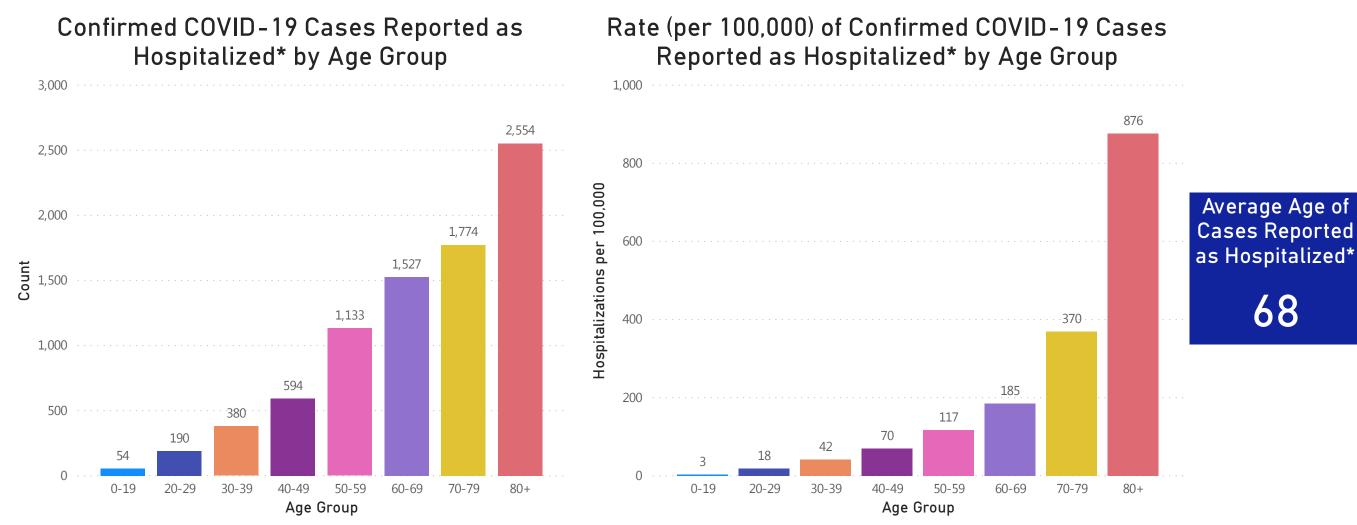


Data Sources: COVID-19 Data provided by the Bureau of Infectious Disease and Laboratory Sciences, Population Estimates 2011-2018: Small Area Population Estimates 2011-2020, version 2018; Tables and Figures created by the Office of Population Health.

Note: all data are cumulative and current as of 10:00am on the date at the top of the page



Hospitalizations & Hospitalization Rate by Age Group

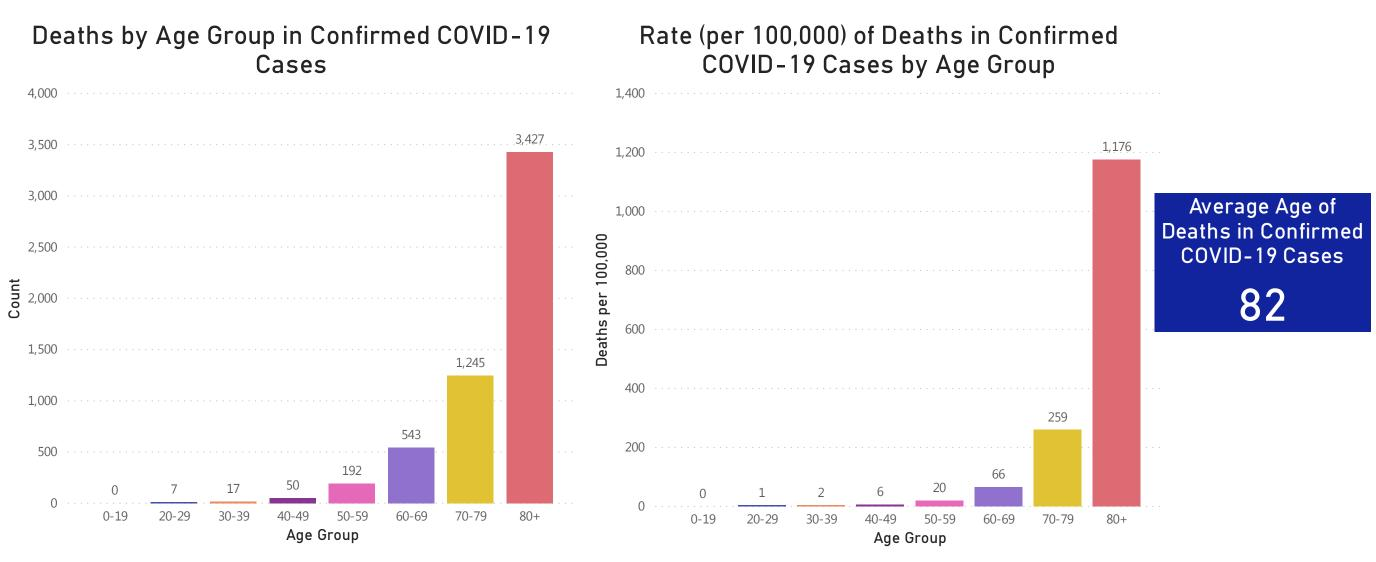


Data Sources: COVID-19 Data provided by the Bureau of Infectious Disease and Laboratory Sciences; Population Estimates 2011-2018: Small Area Population Estimates 2011-2020, version 2018; ; Tables and Figures created by the Office of Population Health.

Notes: all data are cumulative and current as of 10:00am on the date at the top of the page; *Hospitalization refers to status at any point in time, not necessarily the current status of the patient, demographic data on hospitalized patients collected retrospectively; analysis does not include all hospitalized patients and may not add up to data totals from hospital surveys



Deaths and Death Rate by Age Group

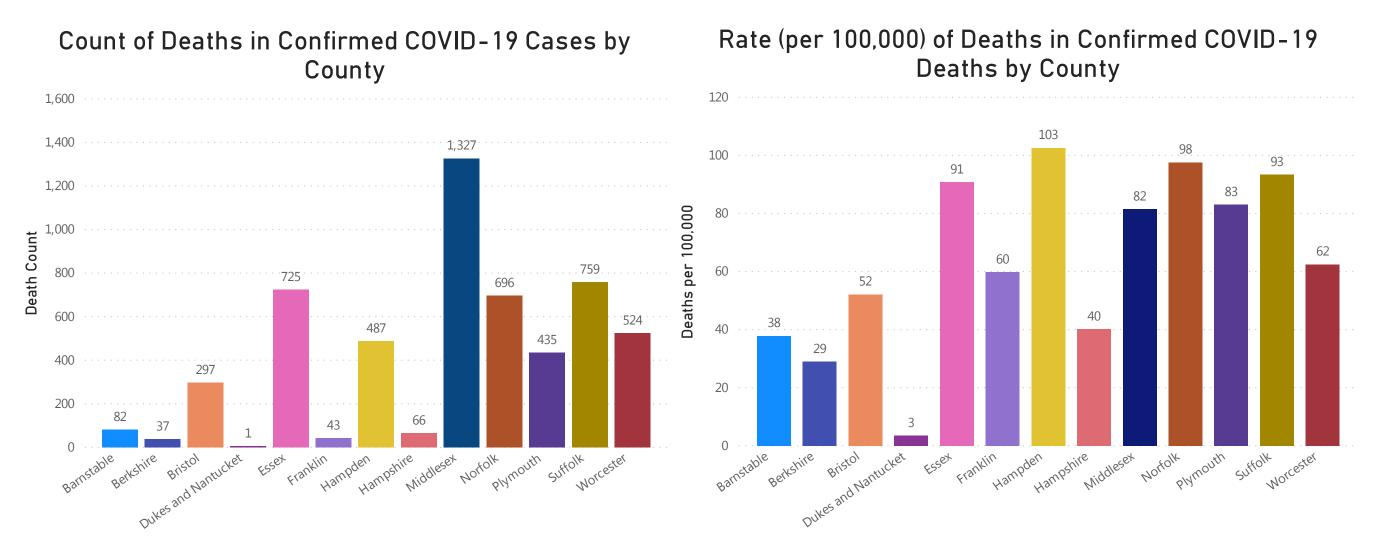


Data Sources: COVID-19 Data provided by the Bureau of Infectious Disease and Laboratory Sciences and the Registry of Vital Records and Statistics; Population Estimates 2011-2018: Small Area Population Estimates 2011-2020, version 2018; Tables and Figures created by the Office of Population Health. 11

Note: all data are cumulative and current as of 10:00am on the date at the top of the page



Deaths and Death Rate by County



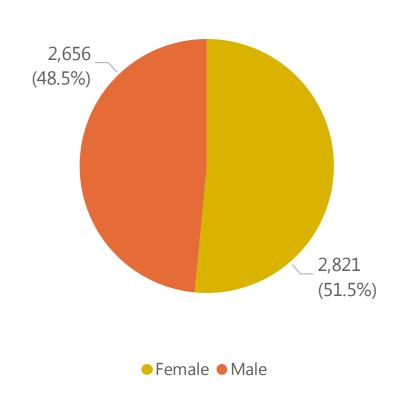
Data Sources: COVID-19 Data provided by the Bureau of Infectious Disease and Laboratory Sciences; County Population Estimates 2011-2018: Small Area Population Estimates 2011-2020, version 2018, Massachusetts Department of Public Health, Bureau of Environmental Health; Tables and Figures created by the Office of Population Health.

Note: all data are cumulative and current as of 10:00am on the date at the top of the page

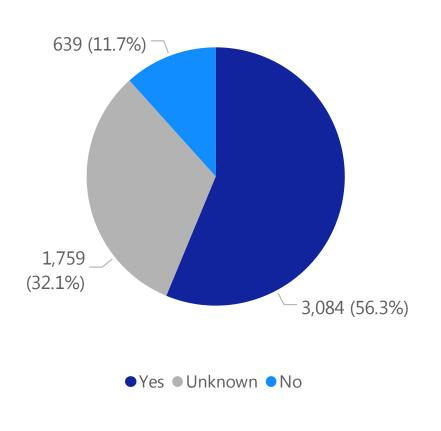


Deaths by Sex, Previous Hospitalization, & Underlying Conditions

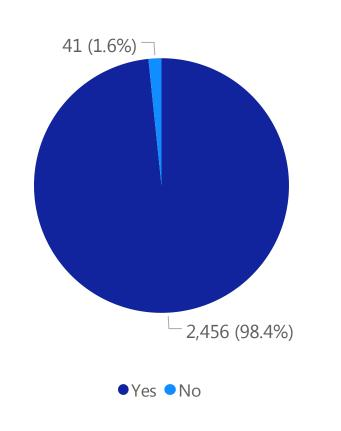
Deaths by Sex+



Deaths with a Previous Hospitalization*



Deaths** with Underlying Conditions



Data Sources: COVID-19 Data provided by the Bureau of Infectious Disease and Laboratory Sciences and the Registry of Vital Records and Statistics; Demographic data on hospitalized patients collected retrospectively; analysis does not include all hospitalized patients and may not add up to data totals from hospital survey; Tables and Figures created by the Office of Population Health.

Note: all data are cumulative and current as of 10:00am on the date at the top of the page; *Hospitalized at any point in time, not necessarily the current status; **Only includes data from deaths following completed investigation, figures are updates as additional investigations are completed; + Excludes unknown values

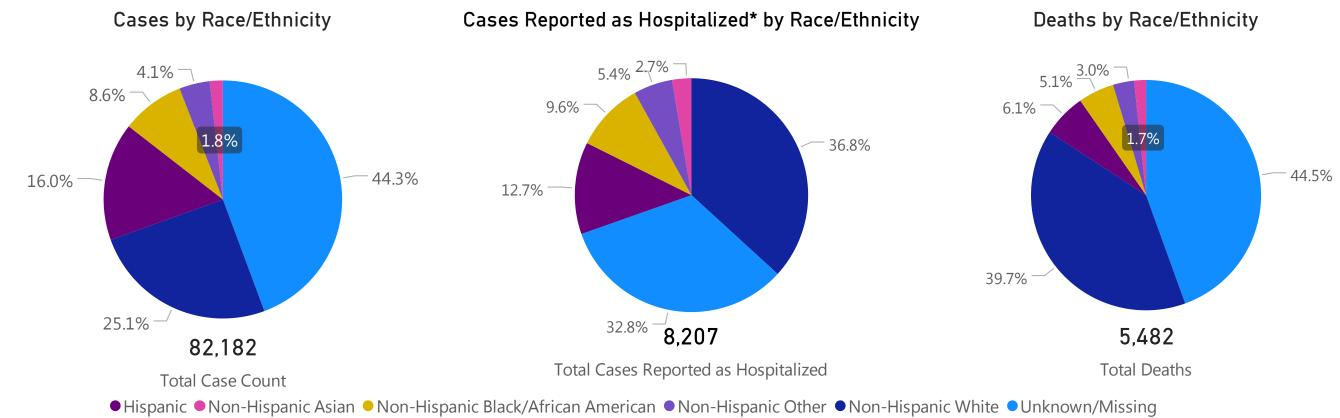


Cases, Hospitalizations, & Deaths by Race/Ethnicity

The following caveats apply to these data:

- 1. Information on race and ethnicity is collected and reported by laboratories, healthcare providers and local boards of health and may or may not reflect self-report by the individual case.
- 2. If no information is provided by any reporter on a case's race or ethnicity, DPH classifies it as missing.
- 3. A classification of unknown indicates the reporter did not know the race and ethnicity of the individual, the individual refused to provide information, or that the originating system does not capture the information.
- 4. Other indicates multiple races or that the originating system does not capture the information.

Note: COVID-19 testing is currently conducted by dozens of private labs, hospitals, and other partners and the Department of Public Health is working with these organizations and to improve data reporting by race and ethnicity, to better understand where, and on whom, the burden of illness is falling so the Commonwealth can respond more effectively. On 4/8, the Commissioner of Public Health issued an Order related to collecting complete demographic information for all confirmed and suspected COVID-19 patients.



Data Sources: COVID-19 Data provided by the Bureau of Infectious Disease and Laboratory Sciences and the Registry of Vital Records and Statistics; Demographic data on hospitalized patients collected retrospectively; analysis does not include all hospitalized patients and may not add up to data totals from hospital survey; Tables and Figures created by the Office of Population Health.

Note: all data are cumulative and current as of 10:00am on the date at the top of the page; *Hospitalization refers to status at any point in time, not necessarily the current status of the patient/demographic data on hospitalized patients collected retrospectively; analysis does not include all hospitalized patients and may not add up to data totals from hospital surveys



COVID-19 Cases in Long-Term Care (LTC) Facilities

Residents/Healthcare
Workers of Long-Term Care
Facilities with COVID-19

17,477

Long-Term Care Facilities
Reporting At Least One Case
of COVID-19

340

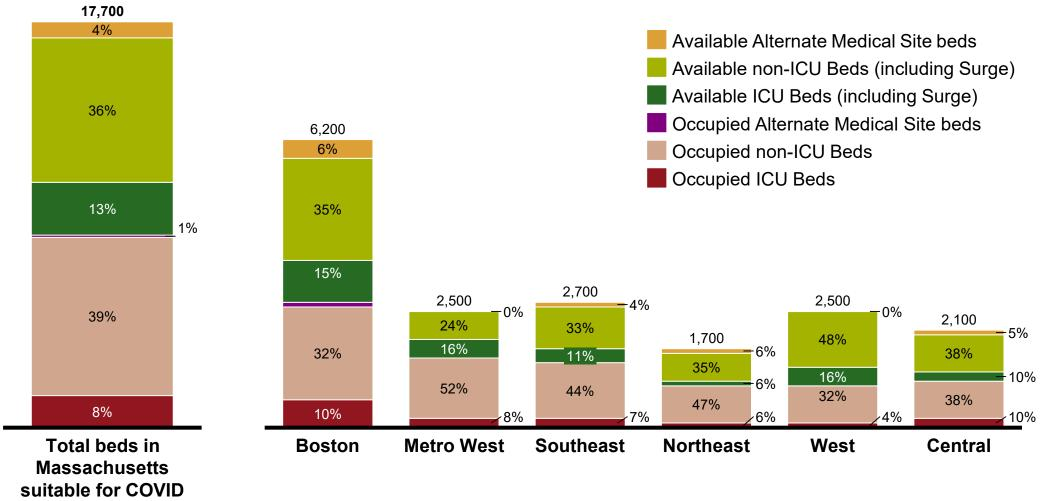
COVID-19 Deaths Reported in Long-Term Care Facilities

3,338



Total Hospital Capacity by Region

Data collected as of 5/13/2020 5:00pm



Occupancy/ availability as reported by hospitals to DPH.



COVID Patient Census by Hospital (1/2)

Data collected as of 5/13/2020 5:00pm

		Hospitalized Total COVID	
	Hospital county	patients - suspected and	Hospitalized COVID Patients in
Hospital Name	and zip code	confirmed (including ICU)	ICU - suspected and confirmed
Addison Gilbert Hospital	Essex - 01930	0	0
Anna Jaques Hospital	Essex - 01950	19	4
Athol Memorial Hospital	Worcester - 01331	0	0
Baystate Franklin Medical Center	Franklin - 01301	1	0
Baystate Medical Center	Hampden - 01199	82	17
Baystate Noble Hospital	Hampden - 01085	3	0
Baystate Wing Hospital	Hampden - 01069	5	0
Berkshire Medical Center	Berkshire - 01201	5	2
Beth Israel Deaconess Hospital - Milton	Norfolk - 02186	48	7
Beth Israel Deaconess Hospital - Needham	Norfolk - 02492	16	1
Beth Israel Deaconess Hospital - Plymouth	Plymouth - 02360	65	8
Beth Israel Deaconess Medical Center	Suffolk - 02215	172	71
Beverly Hospital	Essex - 01915	85	9
Boston Childrens Hospital*	Suffolk - 02115	12	3
Boston Medical Center	Suffolk - 02118	119	33
Brigham and Womens - Faulkner	Suffolk - 02130	49	6
Brigham and Womens Hospital	Suffolk - 02115	159	59
Brockton Hospital	Plymouth - 02302	49	14
Cambridge Hospital	Middlesex - 02139	62	12
Cape Cod Hospital	Barnstable - 02601	19	3
Carney Hospital	Suffolk - 02124	38	15
Clinton Hospital	Worcester- 01510	1	0
Cooley Dickinson Hospital	Hampshire - 01060	26	4
Dana Farber Cancer Institute*	Suffolk - 02215	0	0
Emerson Hospital	Middlesex - 01742	46	6
Fairview Hospital	Berkshire - 01230	1	0
Falmouth Hospital	Barnstable - 02540	10	4
Good Samaritan Medical Center	Plymouth - 02301	57	11
Harrington Hospital	Worcester - 01550	8	3
Health Alliance-Leominster	Worcester - 01453	30	8
Heywood Hospital	Worcester - 01440	7	1
Holy Family Hospital	Essex - 01844	46	18
Holyoke Hospital	Hampden - 01040	22	1
Lahey Hospital Burlington	Middlesex - 01805	103	37



COVID Patient Census by Hospital (2/2)

Data collected as of 5/13/2020 5:00pm

Hospital Name and zip code confirmed (including ICU) Lahey Hospital Peabody Essex - 01960 0 Lawrence General Hospital Essex - 01841 60 Lowell General Hospital Middlesex - 01854 71 Marlborough Hospital Middlesex - 01752 26 Marthas Vineyard Hospital Dukes - 02557 0 Massachusetts Eye and Ear Infirmary* Suffolk - 02114 6	Hospitalized COVID Patients in ICU - suspected and confirmed
Lahey Hospital Peabody Essex - 01960 0 Lawrence General Hospital Essex - 01841 60 Lowell General Hospital Middlesex - 01854 71 Marlborough Hospital Middlesex - 01752 26 Marthas Vineyard Hospital Dukes - 02557 0 Massachusetts Eye and Ear Infirmary* Suffolk - 02114 6	0
Lawrence General HospitalEssex - 0184160Lowell General HospitalMiddlesex - 0185471Marlborough HospitalMiddlesex - 0175226Marthas Vineyard HospitalDukes - 025570Massachusetts Eye and Ear Infirmary*Suffolk - 021146	-
Lowell General HospitalMiddlesex - 0185471Marlborough HospitalMiddlesex - 0175226Marthas Vineyard HospitalDukes - 025570Massachusetts Eye and Ear Infirmary*Suffolk - 021146	
Marlborough HospitalMiddlesex - 0175226Marthas Vineyard HospitalDukes - 025570Massachusetts Eye and Ear Infirmary*Suffolk - 021146	14
Marthas Vineyard HospitalDukes - 025570Massachusetts Eye and Ear Infirmary*Suffolk - 021146	26
Massachusetts Eye and Ear Infirmary* Suffolk - 02114 6	8
	0
	0
Massachusetts General Hospital Suffolk - 02114 292	95
Melrose Wakefield Hospital Middlesex - 02176 34	5
Mercy Medical Center Hampden - 01104 23	8
Merrimack Valley Hospital Essex - 01830 0	0
MetroWest Medical Center Framingham Middlesex - 01702 55	13
MetroWest Medical Center Natick Middlesex - 01760 16	2
Milford Regional Medical Center Worcester - 01757 27	5
Morton Hospital Bristol - 02780 47	9
Mount Auburn Hospital Middlesex - 02138 32	6
Nantucket Cottage Hospital Nantucket - 02554 0	0
Nashoba Valley Medical Center Middlesex - 01432 0	0
New England Baptist Hospital Suffolk - 02120 0	0
Newton-Wellesley Hospital Middlesex - 02462 79	21
North Shore Medical Center Salem Essex - 01970 103	18
Norwood Hospital Norfolk - 02062 38	6
Saint Vincent Hospital Worcester - 01608 55	19
Saints Memorial Medical Center Middlesex - 01852 0	0
South Shore Hospital Norfolk - 02190 89	18
Southcoast Charlton Memorial Hospital Bristol - 02720 33	10
St Annes Hospital Bristol - 02721 0	0
St Elizabeths Medical Center Suffolk - 02135 34	16
St Lukes Hospital Bristol - 02740 57	18
Sturdy Memorial Hospital Bristol - 02703 37	7
Tobey Hospital Plymouth - 02571 13	4
Tufts Medical Center Suffolk - 02111 67	33
UMass Memorial-Memorial Campus Worcester - 01605 84	16
UMass Memorial-University Campus Worcester - 01655 89	42
Winchester Hospital Middlesex - 01890 27	5



Nursing Homes, Rest Homes, and Skilled Nursing Facilities With 2+ Known COVID Cases (1/6)

Facility	County	Total Licensed Beds	Number of confirmed cases ¹
16 Acres Healthcare Center	Hampden County	120	>30
Aberjona Nursing Center	Middlesex County	123	>30
Academy Manor	Essex County	174	>30
Advinia Care	Essex County	123	>30
Advinia Care at Wilmington	Middlesex County	142	>30
Advocate Health Care	Suffolk County	190	>30
Agawam Health Care	Hampden County	176	>30
Alden Court Nursing Care & Rehab	Bristol County	142	10-30
Alliance Health at Abbott	Essex County	55	10-30
Alliance Health at Baldwinville	Worcester County	94	>30
Alliance Health at Braintree	Norfolk County	101	>30
Alliance Health at Devereux	Essex County	64	>30
Alliance Health at Marina Bay	Norfolk County	167	>30
Alliance Health at Rosewood	Essex County	135	>30
Alliance Health at West Acres	Plymouth County	130	>30
Apple Valley Center	Middlesex County	123	<10
Armenian Nursing & Rehab Center	Suffolk County	83	>30
Attleboro Health Care	Bristol County	120	>30
Baker-Katz Skilled Nursing and Rehab	Essex County	77	>30
Bay Path	Plymouth County	120	10-30
Baypointe Rehab Center	Plymouth County	169	>30
Bear Hill Rehabilitation and Nursing Center	Middlesex County	169	>30
Bear Mountain Healthcare at Andover	Essex County	135	>30
Bear Mountain Healthcare at Reading	Middlesex County	123	>30
Bear Mountain Healthcare at Sudbury	Middlesex County	142	>30
Bear Mountain Healthcare at West Springfield	Hampden County	168	>30
Bear Mountain Healthcare at Worcester	Worcester County	173	10-30
Beaumont Rehab & Skilled Nursing Center - Natick	Middlesex County	53	>30
Beaumont Rehabilitation and Skilled Nursing Center - Northborough	Worcester County	96	>30
Beaumont Rehabilitation and Skilled Nursing Center - Northbridge	Worcester County	154	>30

		Total	Number of
		Licensed	confirmed
Facility	County	Beds	cases ¹
Beaumont Rehabilitation and Skilled Nursing Center - Westboro	oughWorcester County	152	>30
Beaumont at University Campus	Worcester County	164	10-30
Belmont Manor Nursing Home	Middlesex County	156	>30
Belvidere Health Center	Middlesex County	115	10-30
Benchmark SNR Living at the Commons	Middlesex County	81	10-30
Benjamin Healthcare Center	Suffolk County	205	>30
Bethany Skilled Nursing Facility	Middlesex County	169	>30
Blair House of Milford	Worcester County	73	>30
Blaire House at Tewksbury	Middlesex County	131	>30
Blaire House of Worcester	Worcester County	75	10-30
Blue Hills Health and Rehab Stoughton	Norfolk County	92	>30
Blueberry Hill Rehabilitation and Healthcare Center	Essex County	132	>30
Bostonian Nursing and Rehab	Suffolk County	121	<10
Bourne Manor Extended Care Facility	Barnstable County	142	<10
Braintree Manor HealthCare	Norfolk County	177	>30
Brandon Woods Dartmouth	Bristol County	118	>30
Briarwood Rehabilitation & Healthcare Center	Norfolk County	120	>30
Brighton House Rehabiliation & Nursing Center	Suffolk County	78	>30
Brockton Health Center	Plymouth County	123	>30
Brush Hill Care Center	Norfolk County	160	>30
Buckley-Greenfield Healthcare Center	Franklin County	120	>30
Cambridge Rehab & Nursing Center	Middlesex County	83	>30
Campion Health & Wellness, Inc.	Middlesex County	70	<10
Cape Heritage Rehab and Health Care Center	Barnstable County	123	<10
Cape Regency Rehabilitation & Health Care Center	Barnstable County	120	>30
Care One at New Bedford	Bristol County	154	<10
CareOne at Brookline	Norfolk County	120	>30
CareOne at Concord	Middlesex County	135	>30
CareOne at Essex Park	Essex County	202	>30
CareOne at Holyoke	Hampden County	164	>30

Source: MAVEN

^{1.} Staff and residents



Nursing Homes, Rest Homes, and Skilled Nursing Facilities With 2+ Known COVID Cases (2/6)

Total Number of

		i Otai	Mullipel Of
		Licensed	confirmed
Facility	County	Beds	cases ¹
CareOne at Lexington	Middlesex County	211	>30
CareOne at Lowell	Middlesex County	160	>30
CareOne at Millbury	Worcester County	154	>30
CareOne at Newton	Middlesex County	202	>30
CareOne at Northampton	Hampshire County	125	>30
CareOne at Peabody	Essex County	150	>30
CareOne at Randolph	Norfolk County	168	>30
CareOne at Redstone	Hampden County	254	>30
CareOne at Weymouth	Norfolk County	154	>30
CareOne at Wilmington	Middlesex County	132	>30
Carleton-Willard Village	Middlesex County	179	10-30
Carlyle House	Middlesex County	55	>30
Carvalho Grove Health and Rehab Center	Bristol County	112	<10
Casa de Ramana Rehabiliation Center	Middlesex County	124	>30
Catholic Memorial Home	Bristol County	300	<10
Cedar View Rehabilitation and Healthcare Center	Essex County	106	>30
Center for Extended Care at Amherst	Hampshire County	134	>30
Chapin Center	Hampden County	160	>30
Charlene Manor & Extended Care Facility	Franklin County	123	10-30
Chestnut Woods Rehab	Essex County	88	>30
Chetwynde Healthcare	Middlesex County	75	>30
Chicopee Rehab and Nursing Center	Hampden County	68	<10
Christopher House of Worcester	Worcester County	156	>30
Clifton Rehab and Nursing Center	Bristol County	142	<10
Coleman House	Worcester County	22	>30
Colony Center for Health & Rehabilitation	Plymouth County	92	>30
Commons Residence at Orchard Cove	Norfolk County	45	>30
Copley at Stoughton	Norfolk County	123	10-30
Country Gardens Health and Rehab	Bristol County	86	<10
Countryside Health Care of Milford	Worcester County	109	10-30

		Total	Number of
		Licensed	confirmed
Facility	County	Beds	cases ¹
Courtyard Nursing Care Center	Middlesex County	224	>30
D'Youville Senior Care	Middlesex County	208	>30
Day Brook Village Senior Living	Hampden County	92	>30
Dedham Healthcare	Norfolk County	145	10-30
Den-Mar Health and Rehab Center	Essex County	76	>30
Dexter House Healthcare	Middlesex County	130	10-30
Dwyer Home	Norfolk County	50	<10
East Longmeadow Skilled Nursing Center	Hampden County	119	>30
Eastpointe Rehabilitation	Suffolk County	195	>30
Elaine Center at Hadley	Hampshire County	154	10-30
Eliot Center for Health and Rehab	Middlesex County	114	>30
Elizabeth Seton Residence	Norfolk County	84	>30
Elmhurst Healthcare	Middlesex County	45	10-30
Fairhaven Healthcare Center of Lowell	Middlesex County	169	>30
Fairview Commons Nursing & Rehabilitation	Berkshire County	146	<10
Fall River Healthcare	Bristol County	176	>30
Fitchburg HealthCare	Worcester County	160	>30
Garden Place Health Care	Bristol County	133	>30
Glen Ridge Nursing Care Center	Middlesex County	164	>30
Gloucester HealthCare	Essex County	101	>30
Governor's Center	Hampden County	100	>30
Greenwood Nursing and Rehab Center	Middlesex County	36	10-30
Hancock Park Rehabilitation & Nursing Center	Norfolk County	142	>30
Hannah Duston Healthcare Center	Essex County	128	10-30
Harbor House Nursing & Rehab Center	Plymouth County	142	>30
Hathaway Manor Extended Care	Bristol County	142	>30
Hathorne Hill	Essex County	120	10-30
Heathwood Healthcare	Middlesex County	73	>30
Hellenic Nursing & Rehab Center	Norfolk County	154	>30
Heritage Hall East	Hampden County	123	>30

^{1.} Staff and residents



Nursing Homes, Rest Homes, and Skilled Nursing Facilities With 2+ Known COVID Cases (3/6)

Total Number of

		iotai	Number of	
		Licensed	confirmed	
Facility	County	Beds	cases ¹	
Heritage Hall North	Hampden County	124	10-30	
Heritage Hall West	Hampden County	164	>30	
Hermitage Healthcare	Worcester County	101	<10	
Highview of Northampton	Hampshire County	120	>30	
Holden Rehabilitation & Nursing Center	Worcester County	123	<10	
Holy Trinity Nursing and Rehabilitation Center	Worcester County	113	>30	
Hunt Nursing and Rehab Center	Essex County	120	>30	
JML Care Center Falmouth	Barnstable County	132	<10	
Jeanne Jugan Residence - Little Sisters of the Poor	Middlesex County	84	10-30	
Jeffrey and Susan Brudnick Center for Living	Essex County	180	>30	
Jesmond Nursing Home	Essex County	57	10-30	
Jewish Healthcare Center - Worcester	Worcester County	141	>30	
John Adams Healthcare Center	Norfolk County	71	<10	
John Scott House Nursing & Rehab	Norfolk County	138	>30	
Julian J Levitt Family Nursing Home	Hampden County	200	>30	
Katzman Family Center For Living	Suffolk County	120	>30	
Knollwood Nursing Center	Worcester County	82	<10	
Lafayette Rehab & Skilled Nursing	Essex County	65	>30	
Laurel Ridge Rehab and Skilled Care Center	Suffolk County	120	10-30	
Ledgewood Skilled Nursing and Rehabilitation Center	Essex County	123	10-30	
Leonard Florence Center for Living	Suffolk County	100	10-30	
Liberty Commons	Barnstable County	132	<10	
Life Care Center of Acton	Middlesex County	155	>30	
Life Care Center of Attleboro	Bristol County	123	>30	
Life Care Center of Leominster	Worcester County	133	>30	
Life Care Center of Merrimack Valley	Middlesex County	124	>30	
Life Care Center of Plymouth	Plymouth County	150	>30	
Life Care Center of Raynham	Bristol County	154	>30	
Life Care Center of Stoneham	Middlesex County	94	>30	
Life Care Center of Wilbraham	Hampden County	123	>30	

		Total	Number of	
		Licensed	confirmed	
Facility	County	Beds	cases ¹	
Life Care Center of the North Shore	Essex County	123	>30	
Life Care Center of the South Shore	Plymouth County	117	>30	
LifeCare Center of Auburn	Worcester County	154	>30	
LifeCare Center of West Bridgewater	Plymouth County	150	>30	
Lifecare Center of Nashoba Valley	Middlesex County	120	>30	
Lighthouse Nursing Care Center	Suffolk County	123	>30	
Linden Ponds	Plymouth County	132	10-30	
Longmeadow of Taunton	Bristol County	100	>30	
Loomis Lakeside at Reeds Landing	Hampden County	42	10-30	
Lutheran Rehabilitation and Skilled Care Center	Worcester County	150	>30	
Lydia Taft House	Worcester County	53	<10	
MI Nursing and Restorative Center	Essex County	250	>30	
Madonna Mannor Nursing Home	Bristol County	129	>30	
Maples Rehab & Nursing Center	Norfolk County	144	>30	
Maplewood Rehab and Nursing	Essex County	120	<10	
Marian Manor	Suffolk County	355	>30	
Marion Manor of Taunton	Bristol County	116	10-30	
Marist Hill Nursing & Rehabilitation Center	Middlesex County	123	>30	
Marlborough Hills Rehab & Healthcare Center	Middlesex County	196	>30	
Mary Ann Morse Nursing & Rehab Center	Middlesex County	124	>30	
Mary's Meadow at Providence Place	Hampden County	40	<10	
Masconomet Healthcare Center	Essex County	123	>30	
Mattapan Health and Rehab	Suffolk County	85	10-30	
Mayflower Place Nursing and Rehab West Yarmouth	Barnstable County	72	<10	
Meadow Green Rehabilitation and Nursing Cente	Middlesex County	123	>30	
Medford Rehabilitation & Nursing Center	Middlesex County	142	>30	
Medway Country Manor Skilled Nursing & Rehab	Norfolk County	123	>30	
Melrose Healthcare	Middlesex County	106	10-30	
Merrimack Valley Health Center	Essex County	203	>30	
Milford Center	Worcester County	135	>30	

Staff and residents



Nursing Homes, Rest Homes, and Skilled Nursing Facilities With 2+ Known COVID Cases (4/6)

Total Number of

		i Otai	Mullipel Of
		Licensed	confirmed
Facility	County	Beds	cases ¹
Mont Marie Rehabilitation & Healthcare Center	Hampden County	84	10-30
Mt. St. Vincent Nursing Home	Hampden County	125	>30
Nemasket Healthcare Center	Plymouth County	102	>30
Neville Center	Middlesex County	112	>30
Nevins Nursing & Rehab Center	Essex County	153	>30
New England Homes for the Deaf, Inc	Essex County	81	>30
NewBridge on the Charles	Norfolk County	48	>30
Newfield House Convalescent Home	Plymouth County	100	10-30
North End Rehab and Healthcare	Suffolk County	100	<10
Northwood Rehabilitation and Healthcare Center	Middlesex County	123	>30
Norwood Healthcare	Norfolk County	170	>30
Notre Dame Long Term Care Center	Worcester County	123	>30
Oak Knoll Nursing Home	Middlesex County	123	>30
Oakhill Healthcare	Plymouth County	123	>30
Oaks Nursing Home	Bristol County	122	<10
Odd Fellows Home of Worcester	Worcester County	100	>30
Our Lady's Haven Skilled Nursing & Rehabilitative Care	Bristol County	117	>30
Oxford Rehab & Healthcare	Essex County	120	>30
Palm Skilled Nursing Center	Middlesex County	124	>30
Park Avenue Health Center	Middlesex County	89	>30
Park Place Nursing & Rehabilitation Center	Suffolk County	53	10-30
Parkway Health & Rehabilitation Center	Suffolk County	141	>30
Parsons Hill Rehab and Health Care Center	Worcester County	162	>30
Penacook Place	Essex County	160	>30
Phillips Manor Nursing Home	Essex County	29	10-30
Pilgrim Rehabilitation and Skilled Nursing Facility	Essex County	152	>30
Pine Knoll Nursing	Middlesex County	81	>30
Pleasant Bay Nursing	Barnstable County	135	>30
Pleasant Street Rest Home	Bristol County	60	10-30
Plymouth Harborside Healthcare	Plymouth County	101	10-30
toff and residents			

Facility	County	Total Licensed Beds	Number of confirmed cases ¹
Poet's Seat	Franklin County	63	10-30
Pope Nursing home	Norfolk County	49	>30
Prescott House	Essex County	126	10-30
Presentation Rehabilitation & Skilled Care Center	Suffolk County	122	>30
Queen Anne Nursing Home	Plymouth County	106	>30
Quincy Health & Rehabilitation Center	Norfolk County	126	>30
Recuperative Services Unit - Hebrew Rehabiliation Center	Suffolk County	50	>30
Rehabilitation and Nursing Center at Everett	Middlesex County	183	>30
Renaissance Manor	Hampden County	61	<10
Reservoir Center for Health & Rehab	Middlesex County	144	10-30
Revolution Charlwell	Norfolk County	124	>30
Revolution Kimwell	Bristol County	124	>30
River Terrace Rehab and Healthcare Center	Worcester County	82	>30
Riverbend of South Natick	Middlesex County	55	<10
Rivercrest Long Term Care	Middlesex County	42	>30
Royal Braintree Nursing and Rehab	Norfolk County	204	>30
Royal Cape Cod Nursing Center	Barnstable County	99	>30
Royal Meadow View Center	Middlesex County	113	>30
Royal Megansett Nursing Home	Barnstable County	90	<10
Royal Norwell Nursing and Rehabilitation	Plymouth County	86	>30
Royal Nursing, LLC	Barnstable County	121	10-30
Royal Wood Mill Center	Essex County	94	>30
Royal at Wayland Nursing and Rehab Center	Middlesex County	40	>30
Sachem Center for Health & Rehabilitation	Plymouth County	111	>30
Sacred Heart Nursing Home	Bristol County	217	>30
Sancta Maria Nursing Facility	Middlesex County	141	>30
Sarah Brayton Nursing Center	Bristol County	183	10-30
Saugus Rehab and Nursing	Essex County	80	>30
Seacoast Nursing and Rehab Center	Essex County	142	<10
Serenity Hill Nursing Home	Norfolk County	44	10-30

Source: MAVEN

^{1.} Staff and residents



Nursing Homes, Rest Homes, and Skilled Nursing Facilities With 2+ Known COVID Cases (5/6)

Number of

		ıotai	number of	
		Licensed	confirmed	
Facility	County	Beds	cases1	
Seven Hills At Groton	Middlesex County	83	<10	
Sherrill House	Suffolk County	196	>30	
Shrewsbury Nursing & Rehab Center	Worcester County	99	10-30	
Skilled Nursing Facility at North Hill	Norfolk County	72	>30	
Soldiers' Home Chelsea	Suffolk County	88	>30	
Soldiers' Home in Holyoke	Hampden County	247	>30	
Somerset Ridge Center	Bristol County	135	<10	
South Dennis Healthcare Center	Barnstable County	128	>30	
South Shore Rehabilitation	Plymouth County	96	>30	
Southbridge Rehabilitation and Health Center	Worcester County	144	10-30	
Southeast Health Care Center	Bristol County	171	>30	
Southpointe Rehab Center	Bristol County	152	>30	
Southwood at Norwell Nursing	Plymouth County	142	10-30	
Spaulding Nursing & Therapy Center - Brighton	Suffolk County	123	10-30	
St. Camillus Health Center	Worcester County	123	>30	
St. Francis Rehab and Nursing Center	Worcester County	137	10-30	
St. Joseph Rehabilitation and Nursing	Suffolk County	123	>30	
St. Joseph's Manor	Plymouth County	118	>30	
St. Mary Health Care Center	Worcester County	172	>30	
St. Patrick's Manor	Middlesex County	333	>30	
Sterling Village	Worcester County	143	>30	
Stone Rehabilitation & Senior Living	Middlesex County	82	>30	
Stonehedge Rehab	Suffolk County	79	>30	
Sudbury Pine Extended Care	Middlesex County	92	>30	
Sunny Acres Nursing and Rehab	Middlesex County	93	10-30	
Sutton Hill Center	Essex County	142	>30	
The Boston Home	Suffolk County	96	<10	
The Brentwood Rehabilitation and Healthcare Center	Essex County	159	>30	
The Ellis Nursing and Rehabilitation Center	Norfolk County	191	>30	
The German Center for Extended Care	Suffolk County	31	>30	

		Total	Number of
		Licensed	confirmed
Facility	County	Beds	cases ¹
The Guardian Center	Plymouth County	123	>30
The Highlands	Worcester County	168	>30
The Meadows	Essex County	60	10-30
The Meadows of Central Massachusetts	Worcester County	135	>30
The Newton Wellesley Center for Alzheimers Care	Norfolk County	110	>30
The Pavilion	Barnstable County	82	<10
Thomas Upham House	Norfolk County	42	<10
Timberlyn Heights	Berkshire County	71	<10
Town & Country Health Care Center	Middlesex County	80	10-30
Tremont Rehabilitation	Plymouth County	104	>30
Twin Oaks Rehab	Essex County	101	>30
Vero Health and Rehab of Hampden	Hampden County	100	10-30
Vero Health and Rehab of Wilbraham	Hampden County	135	>30
Wachusett Manor	Worcester County	96	>30
Wakefield Center	Middlesex County	149	>30
Walpole Healthcare Nursing Home	Norfolk County	90	>30
Watertown Health Center	Middlesex County	163	>30
Waterview Lodge	Middlesex County	103	>30
Webster Manor Rehabilitation & Health Care Center	Worcester County	135	<10
Webster Park Rehabilitation & Healthcare Center	Plymouth County	110	>30
Wedgemere Healthcare	Bristol County	94	10-30
West Newton HealthCare	Middlesex County	123	>30
West Revere Health Center	Suffolk County	119	>30
West Roxbury Health and Rehab Center	Suffolk County	76	>30
West Side House	Worcester County	91	>30
Westborough Healthcare	Worcester County	117	>30
Westfield Center	Hampden County	98	<10
Westford House	Middlesex County	123	>30
Williamstown Commons	Berkshire County	180	>30
Willow Manor	Middlesex County	90	<10

Staff and residents



Nursing Homes, Rest Homes, and Skilled Nursing Facilities With 2+ Known COVID Cases (6/6)

		lotal Number of
		Licensed confirmed
Facility	County	Beds cases ¹
Winchester Nursing Center	Middlesex County	121 10-30
Windsor Nursing & Retirement Home	Barnstable County	120 <10
Wingate at Chestnut HIII	Norfolk County	135 >30
Wingate at Harwich	Barnstable County	135 >30
Wingate at Haverhill	Essex County	146 >30
Wingate at Needham	Norfolk County	142 >30
Wingate at Sharon	Norfolk County	66 10-30
Wingate at Silver Lake	Plymouth County	164 10-30
Wingate at Weston	Middlesex County	160 >30
Woburn Nursing Center, Inc.	Middlesex County	140 >30
Worcester Health Center	Worcester County	160 >30
Worcester Rehabilitation	Worcester County	160 >30



Assisted Living Residences With 2+ Known COVID

Cases (1/3)

Data collected as of 5/1	4/2020 8:00am	Maximum Capacity	Number of confirmed	
Facility	County		cases ¹	
Adelaide of Newton Centre	Middlesex County	61	<10	
All American Assisted Living at Hanson	Plymouth County	96	>30	
All American Assisted Living at Raynham	Bristol County	112	<10	
All American Assisted Living at Wareham	Plymouth County	112	<10	
All American Assisted Living at Wrentham	Norfolk County	122	10-30	
Allerton House at Harbor Park	Plymouth County	78	<10	
Allerton House at Proprietors Green	Plymouth County	110	<10	
Allerton House at The Village at Duxbury	Plymouth County	36	10-30	
Armbrook Assisted Living	Hampden County	84	>30	
Artis Senior Living of Reading	Middlesex County	64	<10	
Atria Fairhaven	Bristol County	91	10-30	
Atria Longmeadow Place	Middlesex County	114	10-30	
Atria Maplewood Place	Middlesex County	105	<10	
Atria Marina Place	Norfolk County	130	<10	
Atria Marland Place	Essex County	136	<10	
Atria Woodbriar Place	Barnstable County	149	<10	
Atrium at Faxon Woods	Norfolk County	60	10-30	
Atrium at Veronica Drive	Essex County	62	10-30	
Autumn Glen at Dartmouth	Bristol County	87	<10	
Avita of Needham	Norfolk County	70	<10	
Bayberry at Emerald Court	Middlesex County	119	<10	
Benchmark Senior Living at Clapboardtree	Norfolk County	115	10-30	
Benchmark Senior Living at Forge Hill	Norfolk County	109	<10	
Benchmark Senior Living at Robbins Brook	Middlesex County	89	<10	
Benchmark Senior Living at The Commons in Lincoln	Middlesex County	81	<10	
Benchmark Senior Living at Woburn	Middlesex County	97	10-30	
Bertram House of Swampscott	Essex County	70	<10	
Billerica Crossings	Middlesex County	78	10-30	
Blaire House at Tewksbury Assisted Living	Middlesex County	35	<10	
Blaire House of Milford	Worcester County	50	<10	

Facility	County	Maximum Capacity	Number of confirmed cases ¹
Bridges by EPOCH at Andover	Essex County	72	<10
Bridges by EPOCH at Hingham	Plymouth County	54	<10
Bridges by EPOCH at Pembroke	Plymouth County	54	10-30
Bridges by EPOCH at Sudbury	Middlesex County	54	>30
Bridges by EPOCH at Westford	Middlesex County	56	10-30
Bridges by EPOCH at Westwood	Norfolk County	72	<10
Brigham House	Middlesex County	62	<10
Brightview Arlington	Middlesex County	93	10-30
Brightview Canton	Norfolk County	69	<10
Brightview Concord River	Middlesex County	93	<10
Brightview Danvers	Essex County	84	10-30
Brightview of North Andover	Essex County	123	>30
Brightview Wakefield	Middlesex County	117	<10
Broadview	Worcester County	63	10-30
Brookdale Cape Cod	Barnstable County	118	10-30
Brookdale Cushing Park	Middlesex County	116	10-30
Brookdale Eddy Pond West	Worcester County	111	<10
Brookdale Quincy Bay	Norfolk County	150	<10
Cadbury Commons	Middlesex County	80	>30
Cambridge Homes	Middlesex County	44	<10
Cape Cod Senior Residences at Pocasset	Barnstable County	60	10-30
Carmel Terrace	Middlesex County	76	<10
Carriage House at Lee's Farm	Middlesex County	63	10-30
Chestnut Knoll at Glenmeadow	Hampden County	34	<10
Chestnut Park at Cleveland Circle	Suffolk County	88	10-30
Christopher Heights of Attleboro	Bristol County	81	10-30
Christopher Heights of Belchertown	Hampshire County	95	<10
Christopher Heights of Worcester	Worcester County	80	10-30
Clifton Assisted Living Community	Bristol County	66	<10
Cohen Florence Levine Estates	Suffolk County	69	<10

^{1.} Staff and residents



Assisted Living Residences With 2+ Known COVID

Cases (2/3)

Data collected as of 5/14	Maximum Capacity	Number of confirmed		
Facility	County		cases1	
Coleman House	Worcester County	22	10-30	
Compass on the Bay	Suffolk County	55	10-30	
Concord Park	Middlesex County	86	<10	
Connemara Senior Living Campello	Plymouth County	109	<10	
Cornerstone at Canton	Norfolk County	92	10-30	
Cornerstone at Milford	Worcester County	90	10-30	
Country Club Heights	Middlesex County	107	>30	
Du Charme Estates Ltd.	Worcester County	18	<10	
East Village Place	Hampden County	77	10-30	
Elizabeth Calsey House	Essex County	14	<10	
Elizabeth Calsey House at Lions Mouth Road	Essex County	26	10-30	
Evans Park at Newton Corner	Middlesex County	115	<10	
Florence & Chafetz Home for Specialized Care	Suffolk County	36	<10	
Forestdale Park Assisted Living	Middlesex County	59	<10	
Gabriel House of Fall River	Bristol County	110	<10	
Gery & Emil Eisenberg Residence	Worcester County	80	10-30	
Glen at Grove Manor	Norfolk County	20	<10	
Goddard House	Norfolk County	119	10-30	
Golden Pond Assisted Living	Middlesex County	173	10-30	
Grove Manor Estates	Norfolk County	70	>30	
Hampton Suites at Southgate	Worcester County	117	<10	
Harbor Point at Centerville	Barnstable County	68	<10	
Harriett and Ralph Kaplan Estates	Essex County	133	10-30	
Haverhill Crossings	Essex County	109	10-30	
Hearthstone at Choate	Middlesex County	25	10-30	
Heights Crossing	Plymouth County	107	>30	
Heritage at Framingham	Middlesex County	102	<10	
Heritage Woods	Hampden County	1115	<10	
Herrick House	Essex County	90	10-30	
John Bertram House	Essex County	27	<10	

Facility	County	Maximum Capacity	Number of confirmed cases ¹
Landmark at Monastery Heights	Hampden County	120	10-30
Landmark at Ocean View	Essex County	91	>30
Laurelwood at The Pinehills	Plymouth County	83	<10
Life Care Center of Stoneham	Middlesex County	18	<10
Loomis Lakeside at Reeds Landing	Hampden County	15	<10
Maplewood at Brewster	Barnstable County	153	<10
Maplewood at Weston	Middlesex County	130	10-30
Marguerite's House	Essex County	106	<10
Mason Wright Assisted Living	Hampden County	99	>30
Methuen Village at Riverwalk Park	Essex County	95	10-30
Neville Place	Middlesex County	73	<10
New Horizons at Choate	Middlesex County	40	<10
New Horizons at Marlborough	Middlesex County	200	<10
New Pond Village	Norfolk County	34	<10
NewBridge on the Charles	Norfolk County	94	<10
Notre Dame du Lac	Worcester County	166	>30
Orchard Hill	Middlesex County	80	10-30
Orchard Valley of Wilbraham	Hampden County	66	<10
Plymouth Crossings	Plymouth County	70	10-30
Providence House	Suffolk County	139	>30
Putnam Farm at Danvers	Essex County	84	>30
RiverCourt Residences	Middlesex County	66	10-30
Robbie's Place	Middlesex County	22	<10
Rogerson House	Suffolk County	68	<10
Ruggles Assisted Living	Suffolk County	43	<10
Ruth's House	Hampden County	82	<10
Scandinavian Living Center	Middlesex County	40	10-30
Seasons of Danvers	Essex County	55	<10
Springhouse	Suffolk County	85	10-30
Stafford Hill Assisted Living	Plymouth County	89	10-30

^{1.} Staff and residents



Assisted Living Residences With 2+ Known COVID

Maximum Number of

Cases (3/3)

Data collected as of 5/14/	′2020 8:00am	Maximum Capacity	confirmed	
Facility	County		cases ¹	
Standish Village at Lower Mills	Suffolk County	108	>30	
Stone Hill at Andover	Essex County	109	<10	
Sunrise at Gardner Park	Essex County	62	<10	
Sunrise of Arlington	Middlesex County	95	>30	
Sunrise of Braintree	Norfolk County	79	10-30	
Sunrise of Burlington	Middlesex County	126	10-30	
Sunrise of Leominster	Worcester County	85	<10	
Sunrise of Lynnfield	Essex County	94	10-30	
Sunrise of Norwood	Norfolk County	88	10-30	
Sunrise of Wayland	Middlesex County	74	10-30	
Sunrise of Weston	Middlesex County	34	<10	
Susan Bailis Assisted Living Community	Suffolk County	136	<10	
Tatnuck Park at Worcester	Worcester County	83	<10	
The Arbors at Stoneham	Middlesex County	89	10-30	
The Arbors at Stoughton	Norfolk County	91	>30	
The Arbors at Taunton	Bristol County	87	>30	
The Arbors at Westfield	Hampden County	90	10-30	
The Branches of Framingham	Middlesex County	104	<10	
The Branches of Marlboro	Middlesex County	104	10-30	
The Branches of North Attleboro	Bristol County	104	<10	
The Falls at Cordingly Dam	Middlesex County	93	>30	
The Gables at Winchester	Middlesex County	141	<10	
The Inn at Silver Lake	Plymouth County	93	10-30	
The Linden at Danvers	Essex County	116	<10	
The Linden at Dedham	Norfolk County	113	<10	
The Parc at Harbor View Senior Living	Suffolk County	73	<10	
The Reserve at East Longmeadow	Hampden County	126	<10	
The Residence at Five Corners	Bristol County	90	<10	
The Residence at Melrose Station	Middlesex County	92	<10	
The Residence at Pearl Street	Middlesex County	89	10-30	

		Maximum Capacity	Number of confirmed
Facility	County		cases ¹
The Residence at Vinnin Square	Essex County	88	<10
The Rubin Home Assisted Living	Essex County	16	<10
The Saab Residence	Middlesex County	62	10-30
The Woodlands Inn at Edgewood	Essex County	40	<10
Traditions of Wayland	Middlesex County	81	10-30
Village at Willow Crossings	Bristol County	118	>30
Waltham Crossings	Middlesex County	112	>30
Waterstone at Wellesley	Norfolk County	52	<10
White Oak Cottages	Norfolk County	24	<10
Whitney Place at Natick	Middlesex County	106	10-30
Whitney Place at Northborough	Worcester County	83	<10
Whitney Place at Northbridge	Worcester County	30	<10
Whitney Place at Sharon	Norfolk County	91	10-30
Windrose at Weymouth	Norfolk County	53	10-30
Windrose at Woburn	Middlesex County	33	10-30
Windsor Place of Wilmington	Middlesex County	101	10-30
Wingate Residences at Boylston Place	Norfolk County	48	<10
Wingate Residences at Haverhill	Essex County	69	10-30
Wingate Residences at Needham	Norfolk County	101	>30
Wood Haven Senior Living	Middlesex County	58	10-30
Youville House Assisted Living Residence, Inc.	Middlesex County	143	10-30
Youville Place	Middlesex County	101	>30
Zelma Lacey House	Suffolk County	83	<10

Staff and residents



Day before

Today

Daily nursing home, rest home, assisted living residence and EHS testing program

Mobile Testing Program Key Metrics

			yesterday	Yesterday	(planned)	
testing for RH, and AL		Daily facilities visited	9	14	21	
		Total facilities visited to date	ted to date 649 663	663	684	
	Mobile on-site testing for NH,	Total unique facilities visited ¹	374	382	1,593	
	RH, and ALRs	Daily tests completed	827 1,388 1,59	1,593		
		Total tests completed to date	39,479	40,867	21 684 392	
		Daily facilities visited	47	29		
	EMS on-site testing at EHS	Total facilities visited to date	1,268	1,297		
	•	Daily tests completed	745	366		
		Total tests completed to date	23,311	23,677		

¹ Data from prior days may change due to adjustments for data quality and data consistency



PPE Distribution by Recipient Type and Geography

PP	E Distr	ibution
Sur	nmary	_
Ву	Entity	Type

PPE Distribution

Summary – By Region

at 9:00am	N95s/KN95s	Masks	Gowns	Gloves	Ventilators
Nursing home/Senior living	338,865	753,200	76,339	657,300	-
Hospital	229,840	202,400	32,306	134,500	675
Community health center	60,570	90,050	9,209	72,600	-
Local Municipalities (e.g. Fire, Police, Public EMS)	288,368	364,646	141,592	1,291,550	-
Public safety (30-day supply)	167,325	-	-	-	-
EMS (Private)	32,000	36,300	2,388	42,200	-
Local BOH	12,665	37,100	1,166	46,000	-
State agency	78,895	372,436	72,656	2,075,880	-
Other (e.g. home and pediatric care)	196,277	927,948	92,983	1,821,892	-
Total distributions	1,404,805	2,784,080	428,639	6,141,922	675
Southeastern Massachusetts	297,303	590,535	97,995	1,036,308	79
Metro West	338,309	569,932	74,077	707,930	136
Western Massachusetts	217,607	408,947	60,689	405,130	60
Central Massachusetts	187,620	356,867	58,400	863,950	79
Metro Boston	128,741	193,700	32,646	578,492	204
Northeastern Massachusetts	161,303	303,213	34,824	517,632	117
State agency	73,922	360,886	70,008	2,032,480	-
Total distributions	1,404,805	2,784,080	428,639	6,141,922	675

Cumulative PPE distribution as of May 14, 2020



PPE Distribution by Recipient Type and Geography

Region	Entity	N95s/KN95s	Masks	Gowns	Gloves	Ventilators	Region	Entity	N95s/KN95s	Masks	Gowns	Gloves	Ventilators
Massachusetts	Nursing home/Senior living	338,865	753,200	76,339	657,300	-	Central	Nursing home/Senior living	46,780	115,000	8,069	102,200	-
	Hospital	229,840	202,400	32,306	134,500	675	Massachusetts	Hospital	23,120	11,600	4,866	2,200	79
	Community health center	60,570	90,050	9,209	72,600	-	Massasmassits	Community health center	9,980	26,200	1,638	16,000	
	Local municilapities ¹	288,368	364,646	141,592	1,291,550	-		Local municilapities ¹	58,935	50,534	28,399	228,250	
	Public safety (30 day supply)	167,325	-	-	-	-		Public safety (30 day supply)	14,450	-	-	-	-
	EMS (Private)	32,000	36,300	2,388	42,200	-		EMS (Private)	3,800	3,300	900	5,000	-
	Local BOH	12,665	37,100	1,166	46,000	-		Local BOH	1,340	3,000	90	8,000	-
	State agency	78,895	372,436	72,656	2,075,880	-		State agency	-	2,300	-	400	-
	Other (e.g. home and pediatric care)	196,277	927,948	92,983	1,821,892	-		Other (e.g. home and pediatric care)	29,215	144,933	14,438	501,900	-
	Total	1,404,805	2,784,080	428,639	6,141,922	675		Total	187,620	356,867	58,400	863,950	79
Southeastern	Nursing home/Senior living	85,100	169,500	22,476	212,400		Metro Boston	Nursing home/Senior living	20,930	60,950	5,246	35,100	
Massachusetts	Hospital	54,500	42,800	11,240	47,000	79	79	Hospital	37,110	34,300	5,580	70,500	204
	Community health center	9,030	17,400	285	11,200			Community health center	9,960	14,700	3,030	19,000	
	Local municilapities ¹	55,556	86,405	34,832	265,420			Local municilapities ¹	31,676	19,200	12,970	261,120	
	Public safety (30 day supply)	37,800	-	-	-		- - - - 79	Public safety (30 day supply)	6,455	-	-	-	-
	EMS (Private)	3,360	2,600	186	8,000			EMS (Private)	5,000	-	-	-	
	Local BOH	1,140	6,000	396	14,000			Local BOH	3,720	1,000	300	6,000	
	State agency	1,770	2,100	800	10,300			State agency	1,200	1,050	108	17,000	-
	Other (e.g. home and pediatric care)	49,047	263,730	27,780	467,988			Other (e.g. home and pediatric care)	12,690	62,500	5,412	169,772	
	Total	297,303	590,535	97,995	1,036,308	79		Total	128,741	193,700	32,646	578,492	204
Metro West	Nursing home/Senior living	90,330	165,500	16,720	130,000	-	Northeastern	Nursing home/Senior living	43,765	109,900	9,306	91,200	
	Hospital	52,220	29,400	4,374	3,200	136	Massachusetts	Hospital	29,730	32,800	2,242	11,600	117
	Community health center	22,800	14,350	2,154	6,000	-		Community health center	1,920	3,300	396	5,000	-
	Local municilapities ¹	59,780	83,152	24,248	164,780			Local municilapities ¹	26,763	44,458	13,101	228,800	
	Public safety (30 day supply)	42,785	-	-	-			Public safety (30 day supply)	32,820	-	-	-	
	EMS (Private)	8,920	16,600	240	-			EMS (Private)	1,880	6,900	120	10,200	
	Local BOH	1,560	11,500	-	6,000			Local BOH	2,220	6,000	80	7,000	
	State agency	2,003	3,800	1,590	15,500			State agency	-	-	-	-	
	Other (e.g. home and pediatric care)	57,911	245,630	24,751	382,450			Other (e.g. home and pediatric care)	22,205	99,855	9,579	163,832	
	Total	338,309	569,932	74,077	707,930	136		Total	161,303	303,213	34,824	517,632	117
Western	Nursing home/Senior living	51,960	132,350	14,522	86,400		State agency	Nursing home/Senior living	-	-	-	-	
Massachusetts	Hospital	33,160	51,500	4,004	-	60		Hospital	-	-	-	-	
	Community health center	6,880	14,100	1,706	15,400	-		Community health center	-	-	-	-	
	Local municilapities ¹	55,658	80,897	28,042	143,180	-		Local municilapities ¹	-	-	-	-	-
	Public safety (30 day supply)	33,015	-		-			Public safety (30 day supply)	-	-	-	-	
	EMS (Private)	9,040	6,900	942	19,000	-		EMS (Private)	-	-	-	-	-
	Local BOH	2,685	9,600	300	5,000			Local BOH	-	-	-	-	
	State agency	-	2,300	150	200	-		State agency	73,922	360,886	70,008	2,032,480	
	Other (e.g. home and pediatric care)	25,209	111,300	11,023	135,950			Other (e.g. home and pediatric care)				-	
	Total	217,607	408,947	60,689	405,130	60		Total	73,922	360,886	70,008	2,032,480	30



Department of Corrections on-site testing program

Data as of 5/12/2020 2:00pm

Facility	Population	Positives	Negatives	Inconclusive	Total
Mobile Testing at Massachusetts Correctional Institution – Framingham (MCI-F)	MCI-F inmates	37	64	6	107
	Southern Middlesex Correctional Center (SMCC) inmates	0	40	1	41
	Department of Corrections Staff	2	109	0	111
	Wellpath Staff	1	8	0	9
Mobile Testing at MA Treatment Center (MTC)	MTC Civil and State Inmates	73	360	31	464
	Department of Corrections Staff	5	217	0	222
	Wellpath Staff	0	13	0	13
	Bridgewater State Hospital /CCRS Staff	1	37	0	38
Mobile Testing at Massachusetts Correctional Institution – Shirley (MCI-S)	MCI-S Inmates	91	742	0	833
	Department of Corrections Staff	6	295	0	301
	Wellpath Staff	0	20	0	20
Mobile Testing at MA Treatment Center (MTC)	OCCC Proper Inmates	0	592	0	592
	ISOU/RU Patients at OCCC	1	29	0	30
	Bridgewater State Hospital Civil Commit Patients	1	72	2	75
	OCCC-Minimum Security Inmates	0	84	0	84
	Department of Corrections Staff	2	65	0	67
	Wellpath Staff	0	10	0	10
	Bridgewater State Hospital /CCRS Staff	0	39	1	40