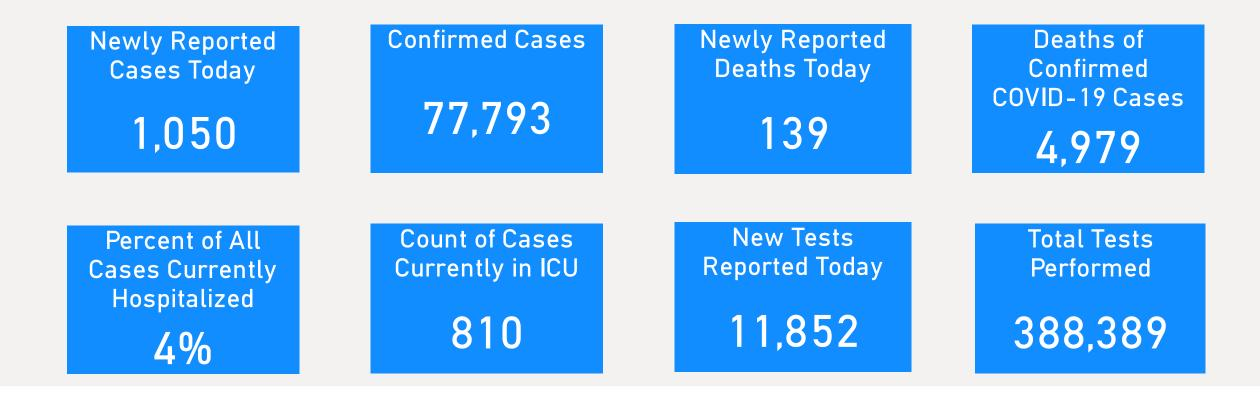


## Massachusetts Department of Public Health COVID-19 Dashboard - Sunday, May 10, 2020 Overview

This COVID-19 dashboard presents data in an easy to interpret way and enhances the information provided in the previous daily reports with trends and situational insights into the epidemic. While this dashboard includes the same information from the daily reports, it presents new visuals of data and displays trends over time.



Data Sources: COVID-19 Data provided by the Bureau of Infectious Disease and Laboratory Sciences, the Registry of Vital Records and Statistics, and MDPH survey of hospitals (hospital survey data are self-reported); Tables and Figures created by the Office of Population Health.

Note: all data are cumulative and current as of 10:00am on the date at the top of the page for all statistics except current hospitalizations/hospitalization trends, which are current as of 12:00pm.

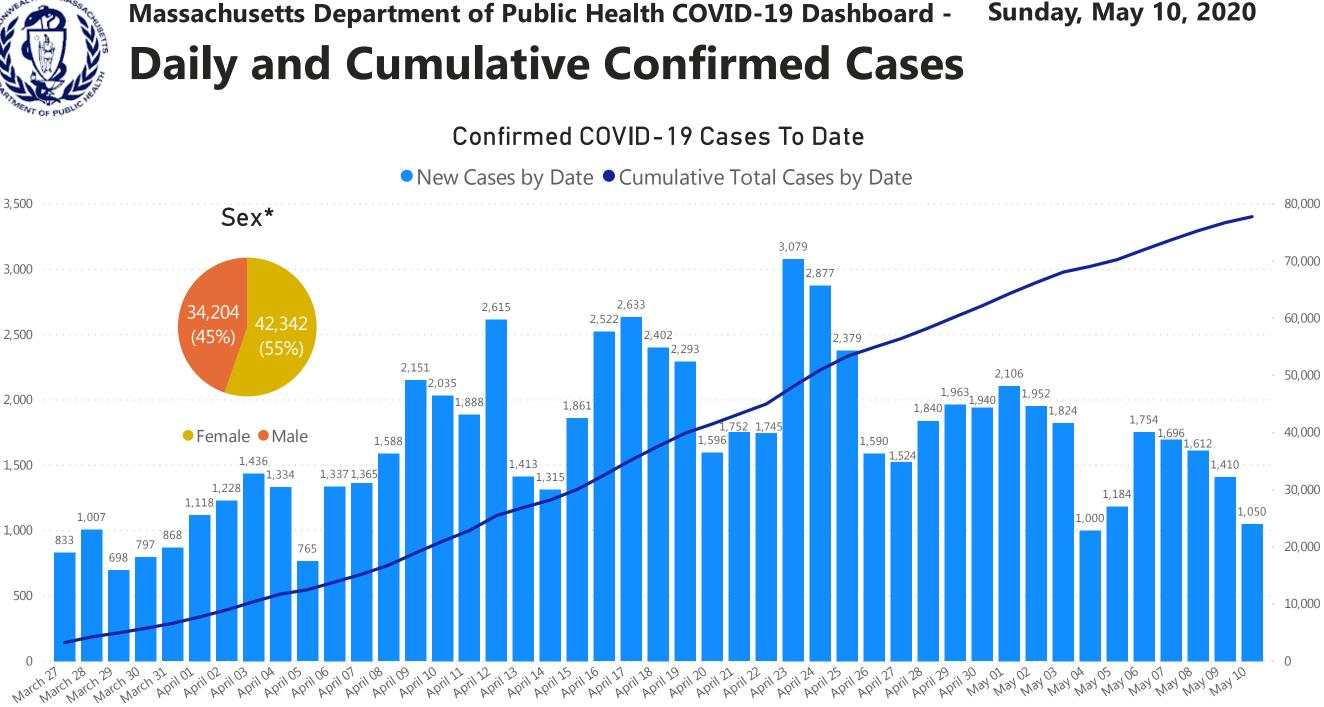


## Massachusetts Department of Public Health COVID-19 Dashboard - Sunday, May 10, 2020 Table of Contents

Daily and Cumulative Confirmed Cases	Page 3
Daily and Cumulative Confirmed Cases Testing by Date	Page 4
Cases and Case Growth by County	Page 5
Prevalence by County	Page 6
Daily and Cumulative COVID-19 Hospitalizations	Page 7
Daily and Cumulative Deaths	Page 8
Cases and Case Rate by Age Group	Page 9
Hospitalizations & Hospitalization Rate by Age Group	
Deaths and Death Rate by Age Group	Page 11
Deaths and Death Rate by County	Page 12
Deaths by Sex, Previous Hospitalization, & Underlying Conditions	Page 13
Cases, Hospitalizations, & Deaths by Race/Ethnicity	
COVID-19 Cases in Long-Term Care (LTC) Facilities	Page 15
COVID-19 Cases in Long-Term Care (LTC) Facilities Total Hospital Capacity by Region COVID Patient Census by Hospital	Page 16
COVID Patient Census by Hospital	Page 17
Nursing Homes, Rest Homes, and Skilled Nursing Facilities with 2+ Known COVID Cases	Page 19
Assisted Living Residences with 2+ Known COVID Cases	Page 25
Daily Nursing Home, Rest Home, Assisted Living Residence and EHS Testing Program	Page 28
PPE Distribution by Recipient Type and Geography	Page 29



New Case Count



Data Sources: COVID-19 Data provided by the Bureau of Infectious Disease and Laboratory Sciences; Tables and Figures created by the Office of Population Health. Note: all data are cumulative and current as of 10:00am on the date at the top of the page; \*Excludes unknown values

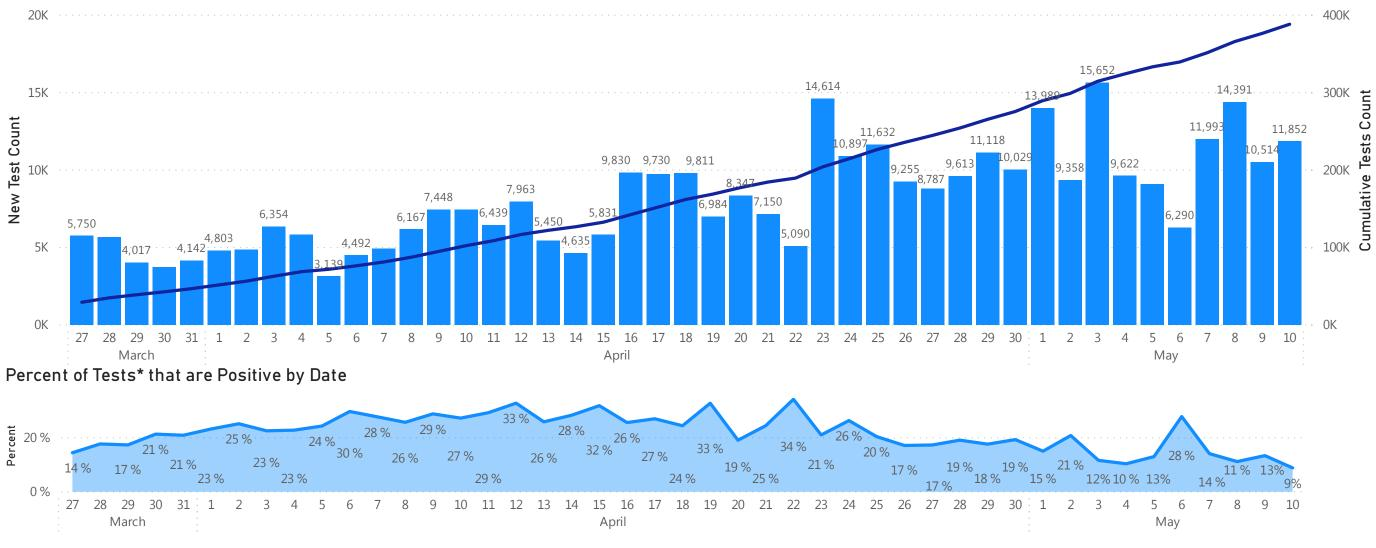
Cum

# O DE RALTH OF MAGES

### Massachusetts Department of Public Health COVID-19 Dashboard - Sunday, May 10, 2020 **Testing by Date**

Number of Tests\* Performed by Date

● New Tests Performed by Date ● Cumulative Tests Performed by Date

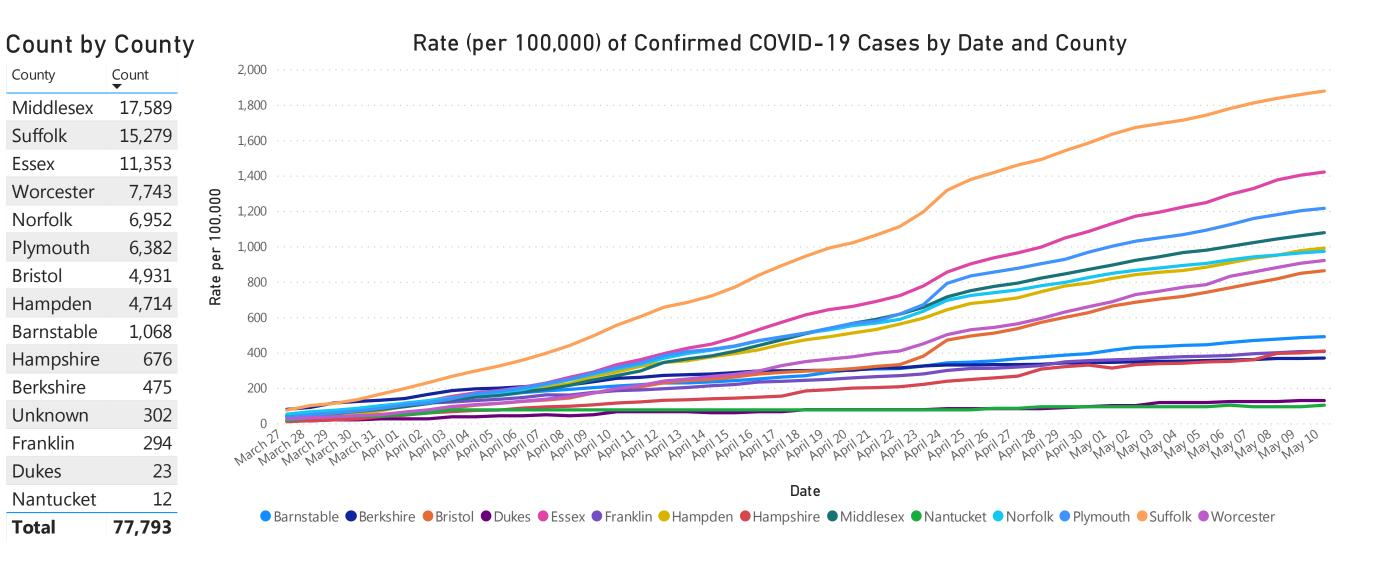


Data Sources: COVID-19 Data provided by the Bureau of Infectious Disease and Laboratory Sciences; Tables and Figures created by the Office of Population Health. Note: all data are cumulative and current as of 10:00am on the date at the top of the page; \*The on-site mobile testing (nursing homes, assisted living residence, etc.) program launched as a pilot on 3/31, increasing daily capacity throughout the first week of April, and began testing at full facilities on April 9th.



Massachusetts Department of Public Health COVID-19 Dashboard - Sunday, May 10, 2020

# **Cases and Case Growth by County**

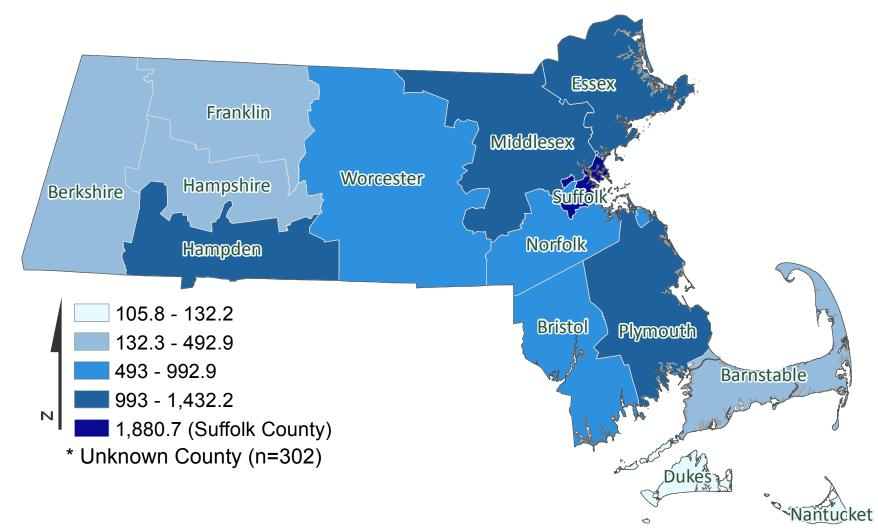


Data Sources: COVID-19 Data provided by the Bureau of Infectious Disease and Laboratory Sciences; County Population Estimates 2011-2018: Small Area Population Estimates 2011-2020, version 2018, Massachusetts Department of Public Health, Bureau of Environmental Health; Tables and Figures created by the Office of Population Health. Note: all data are cumulative and current as of 10:00am on the date at the top of the page.



### Massachusetts Department of Public Health COVID-19 Dashboard - Sunday, May 10, 2020 Prevalence by County

Rate (per 100,000) of Confirmed COVID-19 Cases by County (n=77,793)\*



Data Sources: COVID-19 Data provided by the Bureau of Infectious Disease and Laboratory Sciences; Map created by the Office of Population Health; County Population Estimates 2011-2018: Small Area Population Estimates 2011-2020, version 2018, Massachusetts Department of Public Health, Bureau of Environmental Health; Note: All data are cumulative and current as of 10:00 am on the date at the top of the page.

6



# Massachusetts Department of Public Health COVID-19 Dashboard - Sunday, May 10, 2020 Daily and Cumulative COVID-19 Hospitalizations

#### New Hospitalizations by Date 4.000 3,854 3,875 3,803 3,756 3,892 3,873 3.856 3,830 3,616 3,617 3,562 3,728 726 800 3,500 3,601 3,539 3,542 731 3.436 COVID-19 Cases 229 Count New Hospitalizations Count Currently 3,000 600 3,128 Hospitalized **Total Hospitalizations** 2,507 3.128 400 2,500 2,554 288 435 262 183 200 2,000 133 131 89 78 61 20 2 0 1,500 -17 -19 -28 -43 1,370 -53 -78 -87 -92 -120<sup>-101</sup> -115 -126 -200 1,000 8 10 11 13 21 22 23 24 25 26 12 14 17 27 April May

Patients Reported as Hospitalized\* with COVID-19 by Date

Date

Data Sources: COVID-19 Data provided by the Bureau of Infectious Disease and Laboratory Sciences and MDPH survey of hospitals (hospital survey data are self-reported); Tables and Figures created by the Office of Population Health.

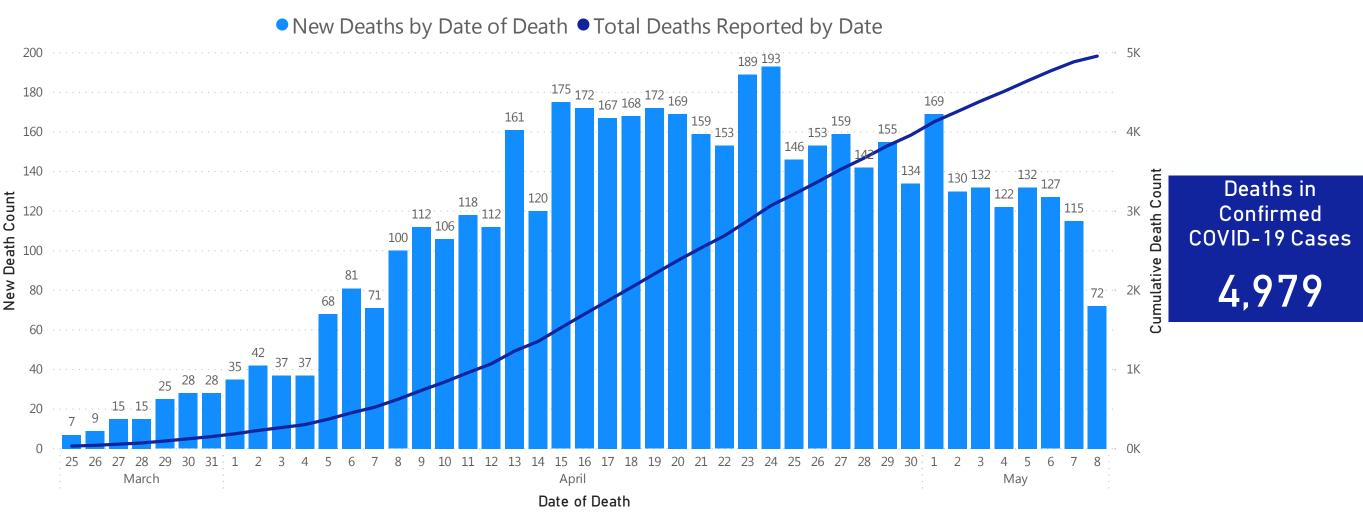
Notes: data are current as of 12:00pm on the date at the top of the page; \*prior to 4/13 only confirmed cases were included in the hospitalization count data (light blue bars); starting 4/13 both confirmed and suspected cases are included (dark blue bars).



Massachusetts Department of Public Health COVID-19 Dashboard - Sunday, May 10, 2020

# **Daily and Cumulative Deaths**

Deaths\* in Confirmed COVID-19 Cases by Date of Death

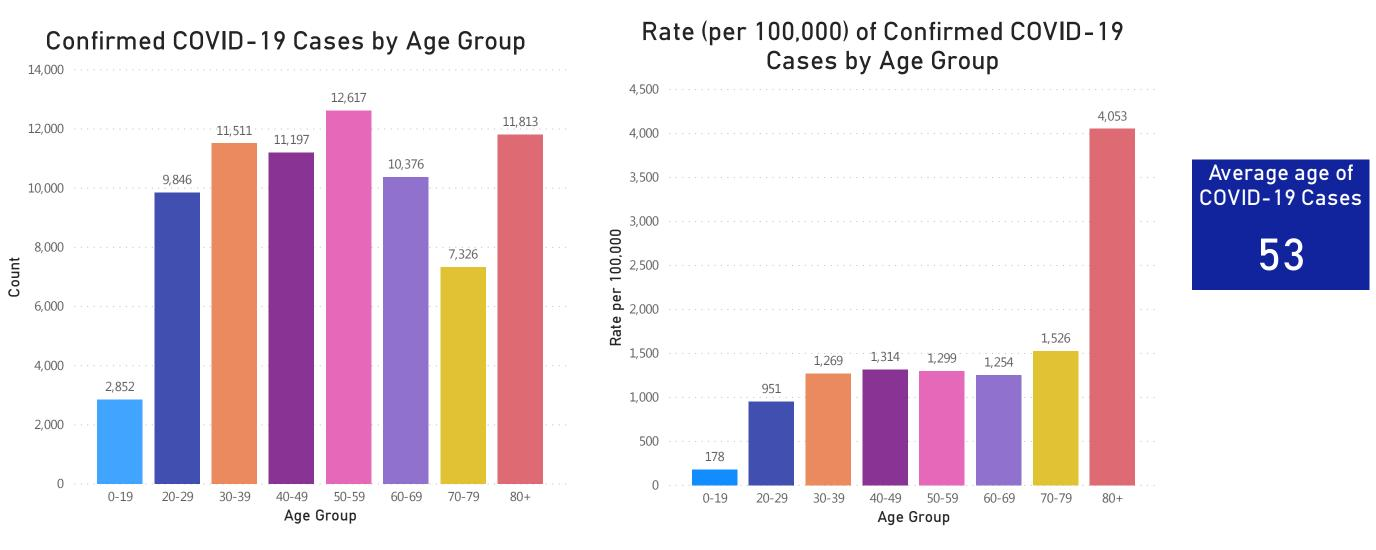


Data Sources: COVID-19 Data provided by the Bureau of Infectious Disease and Laboratory Sciences and the Registry of Vital Records and Statistics; Tables and Figures created by the Office of Population Health Note: all data are cumulative and current as of 10:00am on the date at the top of the page; \*Counts on the trend chart do not match total number of deaths reported, as there is a several day lag in reporting by date of death.



Massachusetts Department of Public Health COVID-19 Dashboard - Sunday, May 10, 2020

# **Cases and Case Rate by Age Group**



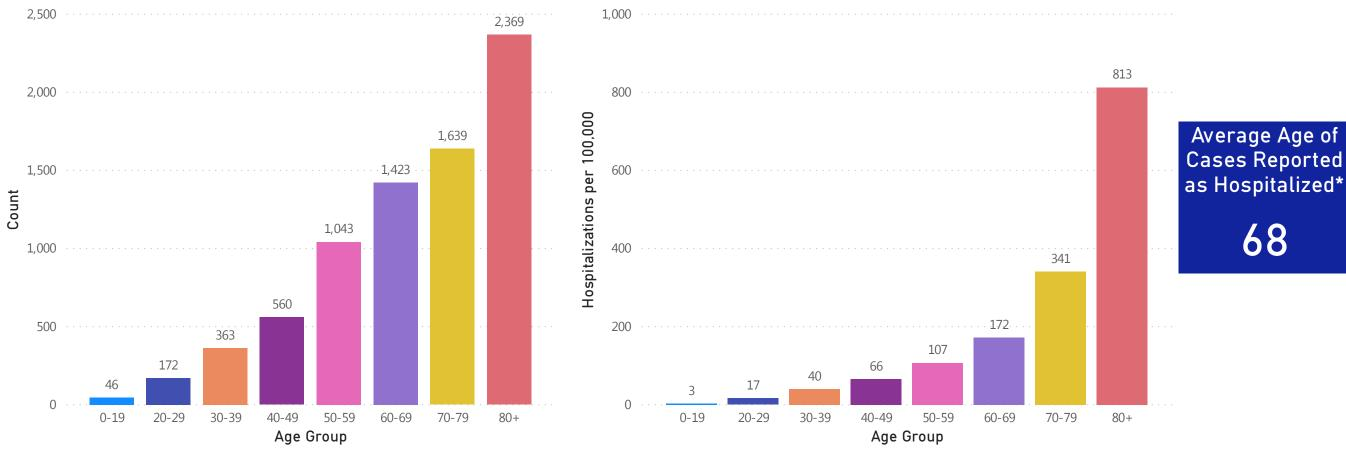
Data Sources: COVID-19 Data provided by the Bureau of Infectious Disease and Laboratory Sciences, Population Estimates 2011-2018: Small Area Population Estimates 2011-2020, version 2018; Tables and Figures created by the Office of Population Health.

Note: all data are cumulative and current as of 10:00am on the date at the top of the page



# Massachusetts Department of Public Health COVID-19 Dashboard - Sunday, May 10, 2020 Hospitalizations & Hospitalization Rate by Age Group

Confirmed COVID-19 Cases Reported as Hospitalized\* by Age Group Rate (per 100,000) of Confirmed COVID-19 Cases Reported as Hospitalized\* by Age Group



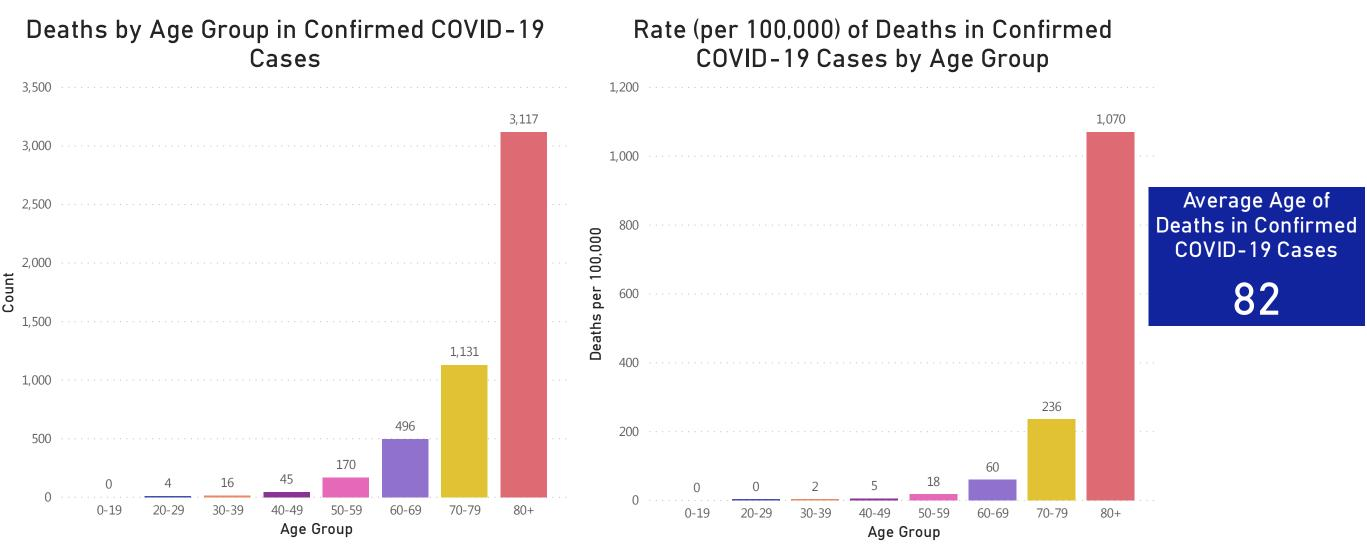
Data Sources: COVID-19 Data provided by the Bureau of Infectious Disease and Laboratory Sciences; Population Estimates 2011-2018: Small Area Population Estimates 2011-2020, version 2018; ; Tables and Figures created by the Office of Population Health.

Notes: all data are cumulative and current as of 10:00am on the date at the top of the page; \*Hospitalization refers to status at any point in time, not necessarily the current status of the patient, demographic data on hospitalized patients collected retrospectively; analysis does not include all hospitalized patients and may not add up to data totals from hospital surveys



Massachusetts Department of Public Health COVID-19 Dashboard - Sunday, May 10, 2020

# **Deaths and Death Rate by Age Group**

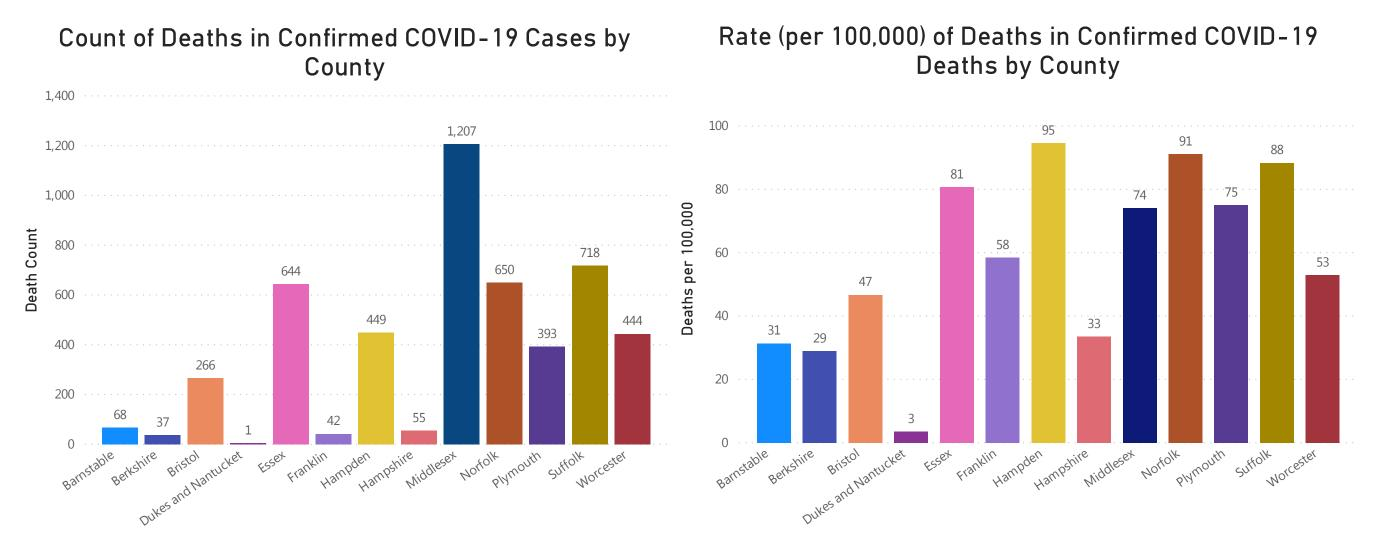


Data Sources: COVID-19 Data provided by the Bureau of Infectious Disease and Laboratory Sciences and the Registry of Vital Records and Statistics; Population Estimates 2011-2018: Small Area Population Estimates 2011-2020, version 2018; Tables and Figures created by the Office of Population Health. Note: all data are cumulative and current as of 10:00am on the date at the top of the page



Massachusetts Department of Public Health COVID-19 Dashboard - Sunday, May 10, 2020

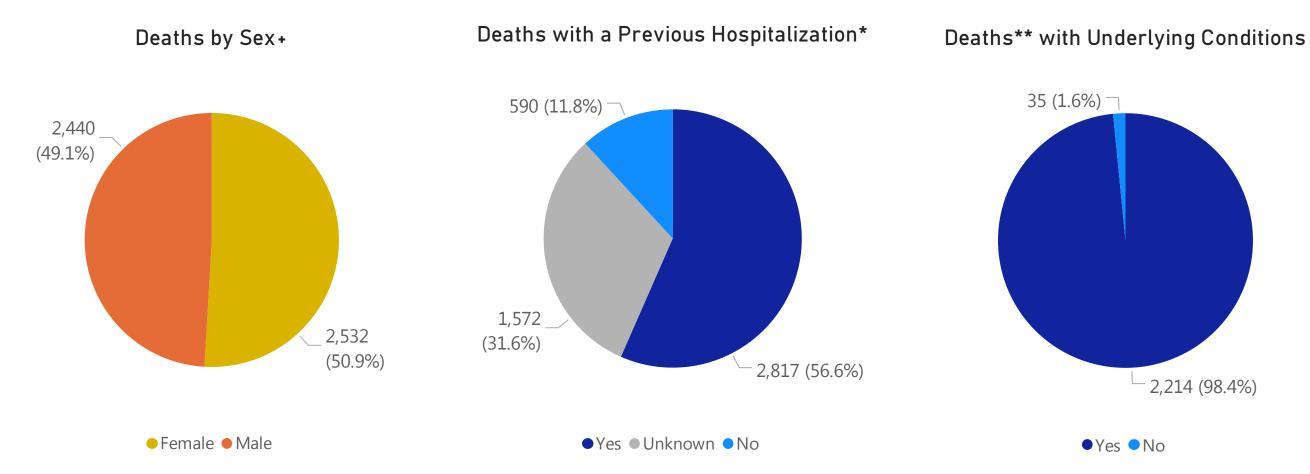
# **Deaths and Death Rate by County**



Data Sources: COVID-19 Data provided by the Bureau of Infectious Disease and Laboratory Sciences; County Population Estimates 2011-2018: Small Area Population Estimates 2011-2020, version 2018, Massachusetts Department of Public Health, Bureau of Environmental Health; Tables and Figures created by the Office of Population Health. Note: all data are cumulative and current as of 10:00am on the date at the top of the page



# Massachusetts Department of Public Health COVID-19 Dashboard - Sunday, May 10, 2020 Deaths by Sex, Previous Hospitalization, & Underlying Conditions



Data Sources: COVID-19 Data provided by the Bureau of Infectious Disease and Laboratory Sciences and the Registry of Vital Records and Statistics; Demographic data on hospitalized patients collected retrospectively; analysis does not include all hospitalized patients and may not add up to data totals from hospital survey; Tables and Figures created by the Office of Population Health. Note: all data are cumulative and current as of 10:00am on the date at the top of the page; \*Hospitalized at any point in time, not necessarily the current status; \*\*Only includes data from deaths following completed investigation, figures are updates as additional investigations are completed; + Excludes unknown values



## Massachusetts Department of Public Health COVID-19 Dashboard - Sunday, May 10, 2020 Cases, Hospitalizations, & Deaths by Race/Ethnicity

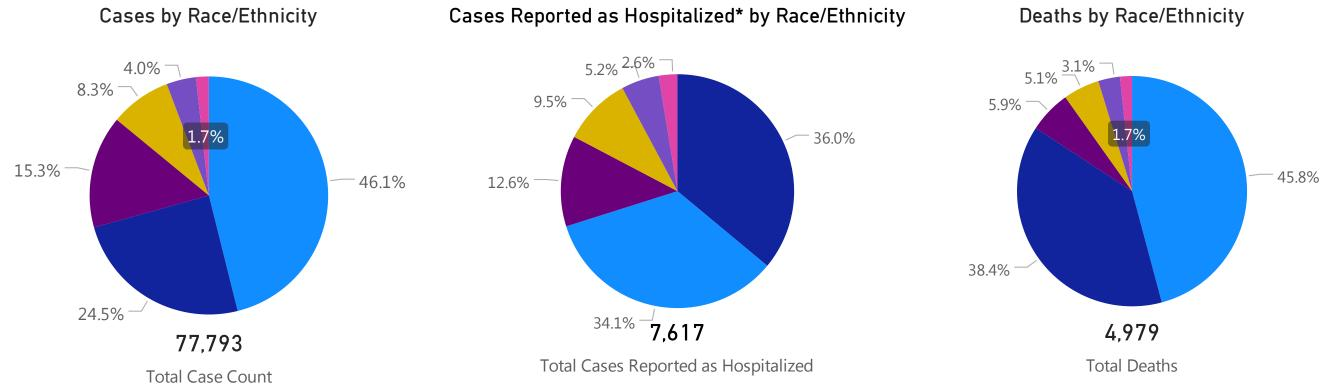
The following caveats apply to these data:

1. Information on race and ethnicity is collected and reported by laboratories, healthcare providers and local boards of health and may or may not reflect self-report by the individual case.

2. If no information is provided by any reporter on a case's race or ethnicity, DPH classifies it as missing.

3. A classification of unknown indicates the reporter did not know the race and ethnicity of the individual, the individual refused to provide information, or that the originating system does not capture the information. 4. Other indicates multiple races or that the originating system does not capture the information.

**Note**: COVID-19 testing is currently conducted by dozens of private labs, hospitals, and other partners and the Department of Public Health is working with these organizations and to improve data reporting by race and ethnicity, to better understand where, and on whom, the burden of illness is falling so the Commonwealth can respond more effectively. On 4/8, the Commissioner of Public Health issued an Order related to collecting complete demographic information for all confirmed and suspected COVID-19 patients.



Hispanic
Non-Hispanic Asian
Non-Hispanic Black/African American
Non-Hispanic Other
Non-Hispanic White
Unknown/Missing

Data Sources: COVID-19 Data provided by the Bureau of Infectious Disease and Laboratory Sciences and the Registry of Vital Records and Statistics; Demographic data on hospitalized patients collected retrospectively; analysis does not include all hospitalized patients and may not add up to data totals from hospital survey; Tables and Figures created by the Office of Population Health.

Note: all data are cumulative and current as of 10:00am on the date at the top of the page; \*Hospitalization refers to status at any point in time, not necessarily the current status of the patient/demographic data on hospitalized patients collected retrospectively; analysis does not include all hospitalized patients and may not add up to data totals from hospital surveys



# Massachusetts Department of Public Health COVID-19 Dashboard - Sunday, May 10, 2020 COVID-19 Cases in Long-Term Care (LTC) Facilities

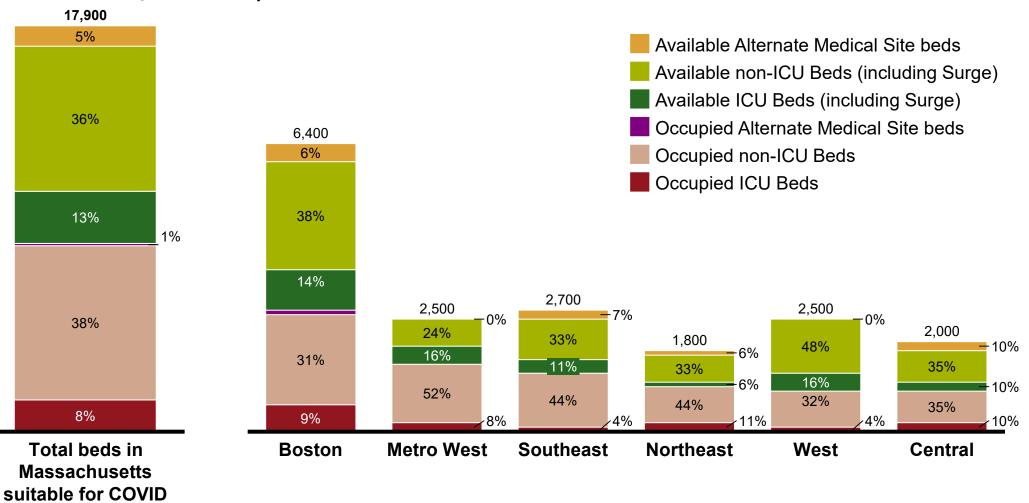


Data Sources: COVID-19 Data provided by the Bureau of Infectious Disease and Laboratory Sciences and the Registry of Vital Records and Statistics; Tables and Figures created by the Office of Population Health Note: all data are cumulative and current as of 10:00am on the date at the top of the page



Massachusetts Department of Public Health COVID-19 Dashboard – Sunday, May 10, 2020 Total Hospital Capacity by Region

Data collected as of 5/9/2020 5:00pm



Occupancy/ availability as reported by hospitals to DPH.

Regions shown represent EOHHS Regions. Note that total bed estimates may change day-to-day due to hospitals updating surge planning. This data includes 4,700 unstaffed surge beds.



#### Massachusetts Department of Public Health COVID-19 Dashboard – Sunday, May 10, 2020 COVID Patient Census by Hospital (1/2)

Data collected as of 5/9/2020 5:00pm

		Hospitalized Total COVID	
	Hospital county	patients - suspected and	Hospitalized COVID Patients in
Hospital Name	and zip code	confirmed (including ICU)	ICU - suspected and confirmed
Addison Gilbert Hospital	Essex - 01930	0	0
Anna Jaques Hospital	Essex - 01950	15	5
Athol Memorial Hospital	Worcester - 01331	0	0
Baystate Franklin Medical Center	Franklin - 01301	5	1
Baystate Medical Center	Hampden - 01199	82	16
Baystate Noble Hospital	Hampden - 01085	3	0
Baystate Wing Hospital	Hampden - 01069	9	0
Berkshire Medical Center	Berkshire - 01201	2	2
Beth Israel Deaconess Hospital - Milton	Norfolk - 02186	38	6
Beth Israel Deaconess Hospital - Needham	Norfolk - 02492	20	5
Beth Israel Deaconess Hospital - Plymouth	Plymouth - 02360	70	6
Beth Israel Deaconess Medical Center	Suffolk - 02215	197	74
Beverly Hospital	Essex - 01915	81	8
Boston Childrens Hospital	Suffolk - 02115	9	1
Boston Medical Center	Suffolk - 02118	188	43
Brigham and Womens - Faulkner	Suffolk - 02130	48	6
Brigham and Womens Hospital	Suffolk - 02115	139	62
Brockton Hospital	Plymouth - 02302	76	13
Cambridge Hospital	Middlesex - 02139	66	12
Cape Cod Hospital	Barnstable - 02601	18	6
Carney Hospital	Suffolk - 02124	43	12
Clinton Hospital	Worcester-01510	0	0
Cooley Dickinson Hospital	Hampshire - 01060	22	4
Emerson Hospital	Middlesex - 01742	52	5
Fairview Hospital	Berkshire - 01230	3	0
Falmouth Hospital	Barnstable - 02540	7	0
Good Samaritan Medical Center	Plymouth - 02301	77	11
Harrington Hospital	Worcester - 01550	5	1
Health Alliance-Leominster	Worcester - 01453	25	6
Heywood Hospital	Worcester - 01440	4	1
Holy Family Hospital	Essex - 01844	58	21
Holyoke Hospital	Hampden - 01040	23	3
Lahey Hospital Burlington	Middlesex - 01805	115	55

Occupancy/ availability as reported by hospitals to DPH. The following hospitals were contacted to validate data: Morton Hospital, MetroWest Medical Center-Natick. Data reflects corrected updates where possible.



#### Massachusetts Department of Public Health COVID-19 Dashboard – Sunday, May 10, 2020 COVID Patient Census by Hospital (2/2)

Data collected as of 5/9/2020 5:00pm

		Hospitalized Total COVID	
	Hospital county	patients - suspected and	Hospitalized COVID Patients in
Hospital Name	and zip code	confirmed (including ICU)	ICU - suspected and confirmed
Lahey Hospital Peabody	Essex - 01960	0	0
Lawrence General Hospital	Essex - 01841	66	15
Lowell General Hospital	Middlesex - 01854	81	29
Marlborough Hospital	Middlesex - 01752	25	12
Marthas Vineyard Hospital	Dukes - 02557	0	0
Massachusetts Eye and Ear Infirmary	Suffolk - 02114	5	0
Massachusetts General Hospital	Suffolk - 02114	315	90
Melrose Wakefield Hospital	Middlesex - 02176	38	8
Mercy Medical Center	Hampden - 01104	35	10
Merrimack Valley Hospital	Essex - 01830	0	0
MetroWest Medical Center Framingham	Middlesex - 01702	52	13
MetroWest Medical Center Natick	Middlesex - 01760	14	1
Milford Regional Medical Center	Worcester - 01757	39	8
Morton Hospital	Bristol - 02780	47	6
Mount Auburn Hospital	Middlesex - 02138	50	8
Nantucket Cottage Hospital	Nantucket - 02554	0	0
Nashoba Valley Medical Center	Middlesex - 01432	0	0
New England Baptist Hospital	Suffolk - 02120	0	0
Newton-Wellesley Hospital	Middlesex - 02462	66	11
North Shore Medical Center Salem	Essex - 01970	92	19
Norwood Hospital	Norfolk - 02062	36	3
Saint Vincent Hospital	Worcester - 01608	58	14
Saints Memorial Medical Center	Middlesex - 01852	0	0
South Shore Hospital	Norfolk - 02190	81	15
Southcoast Charlton Memorial Hospital	Bristol - 02720	63	14
St Annes Hospital	Bristol - 02721	4	0
St Elizabeths Medical Center	Suffolk - 02135	40	19
St Lukes Hospital	Bristol - 02740	76	15
Sturdy Memorial Hospital	Bristol - 02703	39	4
Tobey Hospital	Plymouth - 02571	22	3
Tufts Medical Center	Suffolk - 02111	58	34
UMass Memorial-Memorial Campus	Worcester - 01605	77	19
UMass Memorial-University Campus	Worcester - 01655	102	48
Winchester Hospital	Middlesex - 01890	47	7



#### Massachusetts Department of Public Health COVID-19 Dashboard – Sunday, May 10, 2020 Nursing Homes, Rest Homes, and Skilled Nursing Facilities With 2+ Known COVID Cases (1/6)

		Total	Number of			Total	Number of
		Licensed	confirmed			Licensed	confirmed
Facility	County	Beds	cases <sup>1</sup>	Facility	County	Beds	cases <sup>1</sup>
16 Acres Healthcare Center	Hampden County	120	>30	Beaumont at University Campus	Worcester County	164	10-30
Aberjona Nursing Center	Middlesex County	123	>30	Belmont Manor Nursing Home	Middlesex County	156	>30
Academy Manor	Essex County	174	>30	Belvidere Health Center	Middlesex County	115	10-30
Advinia Care	Essex County	123	>30	Benchmark SNR Living at the Commons	Middlesex County	81	10-30
Advinia Care at Wilmington	Middlesex County	142	>30	Benjamin Healthcare Center	Suffolk County	205	>30
Advocate Health Care	Suffolk County	190	>30	Bethany Skilled Nursing Facility	Middlesex County	169	>30
Agawam Health Care	Hampden County	176	<10	Blair House of Milford	Worcester County	73	>30
Alden Court Nursing Care & Rehab	Bristol County	142	10-30	Blaire House at Tewksbury	Middlesex County	131	>30
Alliance Health at Abbott	Essex County	55	10-30	Blaire House of Worcester	Worcester County	75	10-30
Alliance Health at Baldwinville	Worcester County	94	>30	Blue Hills Health and Rehab Stoughton	Norfolk County	92	>30
Alliance Health at Braintree	Norfolk County	101	>30	Blueberry Hill Rehabilitation and Healthcare Center	Essex County	132	>30
Alliance Health at Devereux	Essex County	64	>30	Bostonian Nursing and Rehab	Suffolk County	121	<10
Alliance Health at Marina Bay	Norfolk County	167	>30	Bourne Manor Extended Care Facility	Barnstable County	142	<10
Alliance Health at Rosewood	Essex County	135	>30	Braintree Manor HealthCare	Norfolk County	177	>30
Alliance Health at West Acres	Plymouth County	130	>30	Brandon Woods Dartmouth	Bristol County	118	>30
Armenian Nursing & Rehab Center	Suffolk County	83	>30	Briarwood Rehabilitation & Healthcare Center	Norfolk County	120	>30
Attleboro Health Care	Bristol County	120	>30	Brighton House Rehabiliation & Nursing Center	Suffolk County	78	>30
Baker-Katz Skilled Nursing and Rehab	Essex County	77	>30	Brockton Health Center	Plymouth County	123	>30
Bay Path	Plymouth County	120	<10	Brush Hill Care Center	Norfolk County	160	>30
Baypointe Rehab Center	Plymouth County	169	>30	Buckley-Greenfield Healthcare Center	Franklin County	120	>30
Bear Hill Rehabilitation and Nursing Center	Middlesex County	169	>30	Cambridge Rehab & Nursing Center	Middlesex County	83	>30
Bear Mountain Healthcare at Andover	Essex County	135	>30	Campion Health & Wellness, Inc.	Middlesex County	70	<10
Bear Mountain Healthcare at Reading	Middlesex County	123	>30	Cape Heritage Rehab and Health Care Center	Barnstable County	123	<10
Bear Mountain Healthcare at Sudbury	Middlesex County	142	>30	Cape Regency Rehabilitation & Health Care Center	Barnstable County	120	>30
Bear Mountain Healthcare at West Springfield	Hampden County	168	>30	Care One at New Bedford	Bristol County	154	<10
Bear Mountain Healthcare at Worcester	Worcester County	173	10-30	CareOne at Brookline	Norfolk County	120	>30
Beaumont Rehab & Skilled Nursing Center - Natick	Middlesex County	53	>30	CareOne at Concord	Middlesex County	135	>30
Beaumont Rehabilitation and Skilled Nursing Center - Northborough	Worcester County	96	>30	CareOne at Essex Park	Essex County	202	>30
Beaumont Rehabilitation and Skilled Nursing Center - Northbridge	Worcester County	154	>30	CareOne at Holyoke	Hampden County	164	>30
Beaumont Rehabilitation and Skilled Nursing Center - Westborough	Worcester County	152	>30	CareOne at Lexington	Middlesex County	211	>30

1. Staff and residents

Note: This list includes Nursing Homes, Rest Homes, and Skilled Nursing Facilities with at least 2 reported COVID-19 cases to date (staff and residents).

Assisted living residences are not currently included. The number of cases for a facility relies on the amount of testing conducted; facilities not included on this list may have COVID-19 cases that have not yet been identified. Some facilities have tested some or all residents only; some have also tested staff. A low number of cases may reflect that not all residents and staff have not been tested, not necessarily low prevalence Source: MAVEN

Tatal

Nissen la sur sef



#### Massachusetts Department of Public Health COVID-19 Dashboard – Sunday, May 10, 2020 **Nursing Homes, Rest Homes, and Skilled Nursing** Facilities With 2+ Known COVID Cases (2/6)

Facility	County	Total Licensec Beds	Number of confirmed cases <sup>1</sup>	Facility	County		Number of confirmed cases <sup>1</sup>
CareOne at Lowell	Middlesex County	160	>30	D'Youville Senior Care	Middlesex County	208	>30
CareOne at Millbury	Worcester County	154	>30	Day Brook Village Senior Living	Hampden County	92	>30
CareOne at Newton	Middlesex County	202	>30	Dedham Healthcare	Norfolk County	145	10-30
CareOne at Northampton	Hampshire County	125	>30	Den-Mar Health and Rehab Center	Essex County	76	>30
CareOne at Peabody	Essex County	150	>30	Dexter House Healthcare	Middlesex County	130	10-30
CareOne at Randolph	Norfolk County	168	>30	Dwyer Home	Norfolk County	50	<10
CareOne at Redstone	Hampden County	254	>30	East Longmeadow Skilled Nursing Center	Hampden County	119	>30
CareOne at Weymouth	Norfolk County	154	>30	Eastpointe Rehabilitation	Suffolk County	195	>30
CareOne at Wilmington	Middlesex County	132	>30	Elaine Center at Hadley	Hampshire County	154	10-30
Carleton-Willard Village	Middlesex County	179	10-30	Eliot Center for Health and Rehab	Middlesex County	114	>30
Carlyle House	Middlesex County	55	>30	Elizabeth Seton Residence	Norfolk County	84	>30
Carvalho Grove Health and Rehab Center	Bristol County	112	<10	Elmhurst Healthcare	Middlesex County	45	10-30
Casa de Ramana Rehabiliation Center	Middlesex County	124	>30	Fairhaven Healthcare Center of Lowell	Middlesex County	169	>30
Catholic Memorial Home	Bristol County	300	<10	Fairview Commons Nursing & Rehabilitation	Berkshire County	146	<10
Cedar View Rehabilitation and Healthcare Center	Essex County	106	>30	Fall River Healthcare	Bristol County	176	>30
Center for Extended Care at Amherst	Hampshire County	134	>30	Fitchburg HealthCare	Worcester County	160	>30
Chapin Center	Hampden County	160	>30	Garden Place Health Care	Bristol County	133	10-30
Charlene Manor & Extended Care Facility	Franklin County	123	10-30	Glen Ridge Nursing Care Center	Middlesex County	164	>30
Chestnut Woods Rehab	Essex County	88	>30	Gloucester HealthCare	Essex County	101	>30
Chetwynde Healthcare	Middlesex County	75	>30	Governor's Center	Hampden County	100	>30
Chicopee Rehab and Nursing Center	Hampden County	68	<10	Greenwood Nursing and Rehab Center	Middlesex County	36	10-30
Christopher House of Worcester	Worcester County	156	10-30	Hancock Park Rehabilitation & Nursing Center	Norfolk County	142	>30
Clifton Rehab and Nursing Center	Bristol County	142	<10	Hannah Duston Healthcare Center	Essex County	128	10-30
Coleman House	Worcester County	22	>30	Harbor House Nursing & Rehab Center	Plymouth County	142	>30
Colony Center for Health & Rehabilitation	Plymouth County	92	>30	Hathaway Manor Extended Care	Bristol County	142	10-30
Commons Residence at Orchard Cove	Norfolk County	45	>30	Hathorne Hill	Essex County	120	10-30
Copley at Stoughton	Norfolk County	123	10-30	Heathwood Healthcare	Middlesex County	73	10-30
Country Gardens Health and Rehab	Bristol County	86	<10	Hellenic Nursing & Rehab Center	Norfolk County	154	>30
Countryside Health Care of Milford	Worcester County	109	10-30	Heritage Hall East	Hampden County	123	>30
Courtyard Nursing Care Center	Middlesex County	224	>30	Heritage Hall North	Hampden County	124	10-30

1. Staff and residents

Note: This list includes Nursing Homes, Rest Homes, and Skilled Nursing Facilities with at least 2 reported COVID-19 cases to date (staff and residents).

Assisted living residences are not currently included. The number of cases for a facility relies on the amount of testing conducted; facilities not included on this list may have COVID-19 cases that have not yet been identified. Some facilities have tested some or all residents only; some have also tested staff. A low number of cases may reflect that not all residents and staff have not been tested, not necessarily low prevalence Source: MAVEN



#### Massachusetts Department of Public Health COVID-19 Dashboard – Sunday, May 10, 2020 **Nursing Homes, Rest Homes, and Skilled Nursing** Facilities With 2+ Known COVID Cases (3/6)

Facility	County	Total Licensec Beds	Number of confirmed cases <sup>1</sup>	Facility	County	Total Licensed Beds	Number of confirmed cases <sup>1</sup>
Heritage Hall West	Hampden County	164	>30	Life Care Center of the South Shore	Plymouth County	117	<10
Hermitage Healthcare	Worcester County	101	<10	LifeCare Center of Auburn	Worcester County	154	>30
Highview of Northampton	Hampshire County	120	>30	LifeCare Center of West Bridgewater	Plymouth County	150	10-30
Holden Rehabilitation & Nursing Center	Worcester County	123	<10	Lifecare Center of Nashoba Valley	Middlesex County	120	>30
Holy Trinity Nursing and Rehabilitation Center	Worcester County	113	>30	Lighthouse Nursing Care Center	Suffolk County	123	>30
Hunt Nursing and Rehab Center	Essex County	120	>30	Linden Ponds	Plymouth County	132	10-30
JML Care Center Falmouth	Barnstable County	132	<10	Longmeadow of Taunton	Bristol County	100	>30
Jeanne Jugan Residence - Little Sisters of the Poor	Middlesex County	84	10-30	Loomis Lakeside at Reeds Landing	Hampden County	15	10-30
Jeffrey and Susan Brudnick Center for Living	Essex County	180	>30	Lutheran Rehabilitation and Skilled Care Center	Worcester County	150	10-30
Jesmond Nursing Home	Essex County	57	10-30	Lydia Taft House	Worcester County	53	<10
Jewish Healthcare Center - Worcester	Worcester County	141	>30	MI Nursing and Restorative Center	Essex County	250	>30
John Adams Healthcare Center	Norfolk County	71	<10	Madonna Mannor Nursing Home	Bristol County	129	>30
John Scott House Nursing & Rehab	Norfolk County	138	>30	Maples Rehab & Nursing Center	Norfolk County	144	>30
Julian J Levitt Family Nursing Home	Hampden County	200	>30	Maplewood Rehab and Nursing	Essex County	120	<10
Katzman Family Center For Living	Suffolk County	120	>30	Marian Manor	Suffolk County	355	>30
Knollwood Nursing Center	Worcester County	82	10-30	Marion Manor of Taunton	Bristol County	116	<10
Lafayette Rehab & Skilled Nursing	Essex County	65	>30	Marist Hill Nursing & Rehabilitation Center	Middlesex County	123	>30
Laurel Ridge Rehab and Skilled Care Center	Suffolk County	120	10-30	Marlborough Hills Rehab & Healthcare Center	Middlesex County	196	>30
Ledgewood Skilled Nursing and Rehabilitation Center	Essex County	123	10-30	Mary Ann Morse Nursing & Rehab Center	Middlesex County	124	>30
Leonard Florence Center for Living	Suffolk County	100	10-30	Masconomet Healthcare Center	Essex County	123	>30
Liberty Commons	Barnstable County	132	<10	Mattapan Health and Rehab	Suffolk County	85	10-30
Life Care Center of Acton	Middlesex County	155	>30	Mayflower Place Nursing and Rehab West Yarmouth	Barnstable County	72	<10
Life Care Center of Attleboro	Bristol County	123	>30	Meadow Green Rehabilitation and Nursing Cente	Middlesex County	123	>30
Life Care Center of Leominster	Worcester County	133	10-30	Medford Rehabilitation & Nursing Center	Middlesex County	142	>30
Life Care Center of Merrimack Valley	Middlesex County	124	>30	Medway Country Manor Skilled Nursing & Rehab	Norfolk County	123	>30
Life Care Center of Plymouth	Plymouth County	150	>30	Melrose Healthcare	Middlesex County	106	10-30
Life Care Center of Raynham	Bristol County	154	>30	Merrimack Valley Health Center	Essex County	203	>30
Life Care Center of Stoneham	Middlesex County	94	>30	Milford Center	Worcester County	135	>30
Life Care Center of Wilbraham	Hampden County	123	>30	Mont Marie Rehabilitation & Healthcare Center	Hampden County	84	10-30
Life Care Center of the North Shore	Essex County	123	>30	Mt. St. Vincent Nursing Home	Hampden County	125	>30

1. Staff and residents

Note: This list includes Nursing Homes, Rest Homes, and Skilled Nursing Facilities with at least 2 reported COVID-19 cases to date (staff and residents).

Assisted living residences are not currently included. The number of cases for a facility relies on the amount of testing conducted; facilities not included on this list may have COVID-19 cases that have not yet been identified. Some facilities have tested some or all residents only; some have also tested staff. A low number of cases may reflect that not all residents and staff have not been tested, not necessarily low prevalence Source: MAVEN



#### Massachusetts Department of Public Health COVID-19 Dashboard – Sunday, May 10, 2020 Nursing Homes, Rest Homes, and Skilled Nursing Facilities With 2+ Known COVID Cases (4/6)

Facility	County	Total Licensed Beds	Number of confirmed cases <sup>1</sup>	Facility	County	Total Licensed Beds	Number of confirmed cases <sup>1</sup>
Nemasket Healthcare Center	Plymouth County	102	10-30	Presentation Rehabilitation & Skilled Care Center	Suffolk County	122	>30
Neville Center	Middlesex County	112	>30	Queen Anne Nursing Home	Plymouth County	106	>30
Nevins Nursing & Rehab Center	Essex County	153	>30	Quincy Health & Rehabilitation Center	Norfolk County	126	>30
New England Homes for the Deaf, Inc	Essex County	81	>30	Recuperative Services Unit - Hebrew Rehabiliation Center	Suffolk County	50	>30
NewBridge on the Charles	Norfolk County	48	>30	Rehabilitation and Nursing Center at Everett	Middlesex County	183	>30
Newfield House Convalescent Home	Plymouth County	100	10-30	Reservoir Center for Health & Rehab	Middlesex County	144	10-30
Northwood Rehabilitation and Healthcare Center	Middlesex County	123	>30	Revolution Charlwell	Norfolk County	124	>30
Norwood Healthcare	Norfolk County	170	>30	Revolution Kimwell	Bristol County	124	>30
Notre Dame Long Term Care Center	Worcester County	123	>30	River Terrace Rehab and Healthcare Center	Worcester County	82	>30
Oak Knoll Nursing Home	Middlesex County	123	>30	Riverbend of South Natick	Middlesex County	55	<10
Oakhill Healthcare	Plymouth County	123	10-30	Rivercrest Long Term Care	Middlesex County	42	>30
Oaks Nursing Home	Bristol County	122	<10	Royal Braintree Nursing and Rehab	Norfolk County	204	>30
Odd Fellows Home of Worcester	Worcester County	100	>30	Royal Cape Cod Nursing Center	Barnstable County	99	>30
Our Lady's Haven Skilled Nursing & Rehabilitative Care	Bristol County	117	>30	Royal Meadow View Center	Middlesex County	113	>30
Oxford Rehab & Healthcare	Essex County	120	>30	Royal Megansett Nursing Home	Barnstable County	90	<10
Palm Skilled Nursing Center	Middlesex County	124	>30	Royal Norwell Nursing and Rehabilitation	Plymouth County	86	>30
Park Avenue Health Center	Middlesex County	89	>30	Royal Nursing, LLC	Barnstable County	121	10-30
Park Place Nursing & Rehabilitation Center	Suffolk County	53	10-30	Royal Wood Mill Center	Essex County	94	>30
Parkway Health & Rehabilitation Center	Suffolk County	141	>30	Royal at Wayland Nursing and Rehab Center	Middlesex County	40	10-30
Parsons Hill Rehab and Health Care Center	Worcester County	162	>30	Sachem Center for Health & Rehabilitation	Plymouth County	111	>30
Penacook Place	Essex County	160	>30	Sacred Heart Nursing Home	Bristol County	217	>30
Phillips Manor Nursing Home	Essex County	29	10-30	Sancta Maria Nursing Facility	Middlesex County	141	>30
Pilgrim Rehabilitation and Skilled Nursing Facility	Essex County	152	>30	Sarah Brayton Nursing Center	Bristol County	183	10-30
Pine Knoll Nursing	Middlesex County	81	>30	Saugus Rehab and Nursing	Essex County	80	>30
Pleasant Bay Nursing	Barnstable County	135	>30	Seacoast Nursing and Rehab Center	Essex County	142	<10
Pleasant Street Rest Home	Bristol County	60	10-30	Serenity Hill Nursing Home	Norfolk County	44	10-30
Plymouth Harborside Healthcare	Plymouth County	101	<10	Seven Hills At Groton	Middlesex County	83	<10
Poet's Seat	Franklin County	63	10-30	Sherrill House	Suffolk County	196	>30
Pope Nursing home	Norfolk County	49	>30	Shrewsbury Nursing & Rehab Center	Worcester County	99	10-30
Prescott House	Essex County	126	10-30	Skilled Nursing Facility at North Hill	Norfolk County	72	>30

1. Staff and residents

Note: This list includes Nursing Homes, Rest Homes, and Skilled Nursing Facilities with at least 2 reported COVID-19 cases to date (staff and residents).

Assisted living residences are not currently included. The number of cases for a facility relies on the amount of testing conducted; facilities not included on this list may have COVID-19 cases that have not yet been identified. Some facilities have tested some or all residents only; some have also tested staff. A low number of cases may reflect that not all residents and staff have not been tested, not necessarily low prevalence Source: MAVEN



#### Massachusetts Department of Public Health COVID-19 Dashboard – Sunday, May 10, 2020 Nursing Homes, Rest Homes, and Skilled Nursing Facilities With 2+ Known COVID Cases (5/6)

		Total	Number of			Total	Number of
Facility	County	Licensed Beds	confirmed cases <sup>1</sup>	Facility	County	Beds	confirmed cases <sup>1</sup>
Soldiers' Home Chelsea	Suffolk County	88	>30	The Newton Wellesley Center for Alzheimers Care	Norfolk County	110	>30
Soldiers' Home in Holyoke	Hampden County	247	>30	The Pavilion	Barnstable County	82	<10
Somerset Ridge Center	Bristol County	135	<10	Thomas Upham House	Norfolk County	42	<10
South Dennis Healthcare Center	Barnstable County	128	>30	Timberlyn Heights	Berkshire County	71	<10
South Shore Rehabilitation	Plymouth County	96	>30	Town & Country Health Care Center	Middlesex County	80	10-30
Southbridge Rehabilitation and Health Center	Worcester County	144	10-30	Tremont Rehabilitation	Plymouth County	104	>30
Southeast Health Care Center	Bristol County	171	>30	Twin Oaks Rehab	Essex County	101	>30
Southpointe Rehab Center	Bristol County	152	>30	Vero Health and Rehab of Hampden	Hampden County	100	<10
Southwood at Norwell Nursing	Plymouth County	142	10-30	Vero Health and Rehab of Wilbraham	Hampden County	135	>30
Spaulding Nursing & Therapy Center - Brighton	Suffolk County	123	10-30	Wachusett Manor	Worcester County	96	>30
St. Camillus Health Center	Worcester County	123	>30	Wakefield Center	Middlesex County	149	>30
St. Francis Rehab and Nursing Center	Worcester County	137	10-30	Walpole Healthcare Nursing Home	Norfolk County	90	>30
St. Joseph Rehabilitation and Nursing	Suffolk County	123	>30	Watertown Health Center	Middlesex County	163	>30
St. Joseph's Manor	Plymouth County	118	>30	Waterview Lodge	Middlesex County	103	>30
St. Mary Health Care Center	Worcester County	172	>30	Webster Manor Rehabilitation & Health Care Center	Worcester County	135	<10
St. Patrick's Manor	Middlesex County	333	>30	Webster Park Rehabilitation & Healthcare Center	Plymouth County	110	>30
Sterling Village	Worcester County	143	10-30	Wedgemere Healthcare	Bristol County	94	10-30
Stone Rehabilitation & Senior Living	Middlesex County	82	>30	West Newton HealthCare	Middlesex County	123	>30
Stonehedge Rehab	Suffolk County	79	>30	West Revere Health Center	Suffolk County	119	>30
Sudbury Pine Extended Care	Middlesex County	92	>30	West Roxbury Health and Rehab Center	Suffolk County	76	>30
Sunny Acres Nursing and Rehab	Middlesex County	93	10-30	West Side House	Worcester County	91	10-30
Sutton Hill Center	Essex County	142	>30	Westborough Healthcare	Worcester County	117	>30
The Boston Home	Suffolk County	96	<10	Westfield Center	Hampden County	98	<10
The Brentwood Rehabilitation and Healthcare Center	Essex County	159	>30	Westford House	Middlesex County	123	>30
The Ellis Nursing and Rehabilitation Center	Norfolk County	191	>30	Williamstown Commons	Berkshire County	180	>30
The German Center for Extended Care	Suffolk County	31	>30	Willow Manor	Middlesex County	90	<10
The Guardian Center	Plymouth County	123	>30	Winchester Nursing Center	Middlesex County	121	10-30
The Highlands	Worcester County	168	>30	Windsor Nursing & Retirement Home	Barnstable County	120	<10
The Meadows	Essex County	60	10-30	Wingate at Chestnut HIII	Norfolk County	135	>30
The Meadows of Central Massachusetts	Worcester County	135	>30	Wingate at Harwich	Barnstable County	135	>30

1. Staff and residents

Note: This list includes Nursing Homes, Rest Homes, and Skilled Nursing Facilities with at least 2 reported COVID-19 cases to date (staff and residents).

Assisted living residences are not currently included. The number of cases for a facility relies on the amount of testing conducted; facilities not included on this list may have COVID-19 cases that have not yet been identified. Some facilities have tested some or all residents only; some have also tested staff. A low number of cases may reflect that not all residents and staff have not been tested, not necessarily low prevalence Source: MAVEN



#### Massachusetts Department of Public Health COVID-19 Dashboard – Sunday, May 10, 2020 Nursing Homes, Rest Homes, and Skilled Nursing Facilities With 2+ Known COVID Cases (6/6)

Facility	County	Total Number of Licensed confirmed Beds cases <sup>1</sup>
Wingate at Haverhill	Essex County	146 >30
Wingate at Needham	Norfolk County	142 >30
Wingate at Sharon	Norfolk County	66 10-30
Wingate at Silver Lake	Plymouth County	164 10-30
Wingate at Weston	Middlesex County	160 >30
Woburn Nursing Center, Inc.	Middlesex County	140 >30
Worcester Health Center	Worcester County	160 >30
Worcester Rehabilitation	Worcester County	160 >30

Note: This list includes Nursing Homes, Rest Homes, and Skilled Nursing Facilities with at least 2 reported COVID-19 cases to date (staff and residents). Assisted living residences are not currently included. The number of cases for a facility relies on the amount of testing conducted; facilities not included on this list may have COVID-19 cases that have not yet been identified. Some facilities have tested some or all residents only; some have also tested staff. A low number of cases may reflect that not all residents and staff have not been tested, not necessarily low prevalence Source: MAVEN



#### Massachusetts Department of Public Health COVID-19 Dashboard – Sunday, May 10, 2020 Assisted Living Residences With 2+ Known COVID Cases (1/3)

Data collected as of 5/9/2020	) 8:00am	Maximum Capacity	Number of confirmed			Maximum Capacity	Number of confirmed
Facility	County		cases <sup>1</sup>	Facility	County		cases <sup>1</sup>
Adelaide of Newton Centre	Middlesex County	61	<10	Bridges by EPOCH at Hingham	Plymouth County	54	<10
All American Assisted Living at Hanson	Plymouth County	96	10-30	Bridges by EPOCH at Pembroke	Plymouth County	54	10-30
All American Assisted Living at Raynham	Bristol County	112	<10	Bridges by EPOCH at Sudbury	Middlesex County	54	10-30
All American Assisted Living at Wareham	Plymouth County	112	<10	Bridges by EPOCH at Westford	Middlesex County	56	10-30
All American Assisted Living at Wrentham	Norfolk County	122	10-30	Bridges by EPOCH at Westwood	Norfolk County	72	<10
Allerton House at Harbor Park	Plymouth County	78	<10	Brigham House	Middlesex County	62	<10
Allerton House at Proprietors Green	Plymouth County	110	<10	Brightview Arlington	Middlesex County	93	<10
Allerton House at The Village at Duxbury	Plymouth County	36	10-30	Brightview Canton	Norfolk County	69	<10
Armbrook Assisted Living	Hampden County	84	>30	Brightview Concord River	Middlesex County	93	<10
Artis Senior Living of Reading	Middlesex County	64	<10	Brightview Danvers	Essex County	84	10-30
Atria Fairhaven	Bristol County	91	10-30	Brightview of North Andover	Essex County	123	10-30
Atria Longmeadow Place	Middlesex County	114	10-30	Brightview Wakefield	Middlesex County	117	<10
Atria Maplewood Place	Middlesex County	105	<10	Broadview	Worcester County	63	10-30
Atria Marina Place	Norfolk County	130	<10	Brookdale Cape Cod	Barnstable County	118	<10
Atria Marland Place	Essex County	136	<10	Brookdale Cushing Park	Middlesex County	116	<10
Atria Woodbriar Place	Barnstable County	149	<10	Brookdale Eddy Pond West	Worcester County	111	<10
Atrium at Faxon Woods	Norfolk County	60	10-30	Brookdale Quincy Bay	Norfolk County	150	<10
Atrium at Veronica Drive	Essex County	62	10-30	Cadbury Commons	Middlesex County	80	>30
Autumn Glen at Dartmouth	Bristol County	87	<10	Cambridge Homes	Middlesex County	44	<10
Avita of Needham	Norfolk County	70	<10	Cape Cod Senior Residences at Pocasset	Barnstable County	60	10-30
Bayberry at Emerald Court	Middlesex County	119	<10	Carmel Terrace	Middlesex County	76	<10
Benchmark Senior Living at Clapboardtree	Norfolk County	115	10-30	Carriage House at Lee's Farm	Middlesex County	63	10-30
Benchmark Senior Living at Forge Hill	Norfolk County	109	<10	Chestnut Knoll at Glenmeadow	Hampden County	34	<10
Benchmark Senior Living at Robbins Brook	Middlesex County	89	<10	Chestnut Park at Cleveland Circle	Suffolk County	88	10-30
Benchmark Senior Living at The Commons in Lincoln	Middlesex County	81	<10	Christopher Heights of Attleboro	Bristol County	81	10-30
Benchmark Senior Living at Woburn	Middlesex County	97	10-30	Christopher Heights of Belchertown	Hampshire County	95	<10
Bertram House of Swampscott	Essex County	70	<10	Christopher Heights of Worcester	Worcester County	80	10-30
Billerica Crossings	Middlesex County	78	10-30	Clifton Assisted Living Community	Bristol County	66	<10
Blaire House at Tewksbury Assisted Living	Middlesex County	35	<10	Cohen Florence Levine Estates	Suffolk County	69	<10
Blaire House of Milford	Worcester County	50	<10	Coleman House	Worcester County	22	<10

#### 1. Staff and residents

Note: This list includes Assisted Living Residences with at least 2 reported COVID-19 cases to date (staff and residents). There was no update to the data on May 10. The number of cases for a facility relies on the amount of testing conducted; facilities not included on this list may have COVID-19 cases that have not yet been identified. Some facilities have tested some or all residents only; some have also tested staff. A low number of cases may reflect that not all residents and staff have not been tested, not necessarily low prevalence Source: Self-reported data from ALRs to Office of Elder Affairs



#### Massachusetts Department of Public Health COVID-19 Dashboard – Sunday, May 10, 2020 Assisted Living Residences With 2+ Known COVID Cases (2/3)

Data collected as of 5/9/	2020 8:00am	Maximum Capacity	Number of confirmed			Maximum Capacity	Number of confirmed
Facility	County		cases <sup>1</sup>	Facility	County		cases <sup>1</sup>
Compass on the Bay	Suffolk County	55	10-30	Maplewood at Weston	Middlesex County	130	<10
Concord Park	Middlesex County	86	<10	Marguerite's House	Essex County	106	<10
Connemara Senior Living Campello	Plymouth County	109	<10	Mason Wright Assisted Living	Hampden County	99	>30
Cornerstone at Canton	Norfolk County	92	10-30	Methuen Village at Riverwalk Park	Essex County	95	10-30
Cornerstone at Milford	Worcester County	90	10-30	Neville Place	Middlesex County	73	<10
Country Club Heights	Middlesex County	107	>30	New Horizons at Choate	Middlesex County	40	<10
Du Charme Estates Ltd.	Worcester County	18	<10	New Horizons at Marlborough	Middlesex County	200	<10
East Village Place	Hampden County	77	<10	New Pond Village	Norfolk County	34	<10
Evans Park at Newton Corner	Middlesex County	115	<10	NewBridge on the Charles	Norfolk County	94	<10
Florence & Chafetz Home for Specialized Care	Suffolk County	36	<10	Notre Dame du Lac	Worcester County	166	>30
Gery & Emil Eisenberg Residence	Worcester County	80	10-30	Orchard Hill	Middlesex County	80	<10
Glen at Grove Manor	Norfolk County	20	<10	Orchard Valley of Wilbraham	Hampden County	66	<10
Goddard House	Norfolk County	119	10-30	Plymouth Crossings	Plymouth County	70	10-30
Golden Pond Assisted Living	Middlesex County	173	10-30	Providence House	Suffolk County	139	10-30
Grove Manor Estates	Norfolk County	70	>30	Putnam Farm at Danvers	Essex County	84	>30
Harbor Point at Centerville	Barnstable County	68	<10	RiverCourt Residences	Middlesex County	66	10-30
Harriett and Ralph Kaplan Estates	Essex County	133	10-30	Robbie's Place	Middlesex County	22	<10
Haverhill Crossings	Essex County	109	10-30	Rogerson House	Suffolk County	68	<10
Hearthstone at Choate	Middlesex County	25	10-30	Ruggles Assisted Living	Suffolk County	43	<10
Heights Crossing	Plymouth County	107	>30	Ruth's House	Hampden County	82	<10
Heritage at Framingham	Middlesex County	102	<10	Scandinavian Living Center	Middlesex County	40	10-30
Heritage Woods	Hampden County	1115	<10	Springhouse	Suffolk County	85	10-30
Herrick House	Essex County	90	10-30	Stafford Hill Assisted Living	Plymouth County	89	10-30
John Bertram House	Essex County	27	<10	Standish Village at Lower Mills	Suffolk County	108	>30
Landmark at Monastery Heights	Hampden County	120	10-30	Stone Hill at Andover	Essex County	109	<10
Landmark at Ocean View	Essex County	91	>30	Sunrise at Gardner Park	Essex County	62	<10
Laurelwood at The Pinehills	Plymouth County	83	<10	Sunrise of Arlington	Middlesex County	95	>30
Life Care Center of Stoneham	Middlesex County	18	<10	Sunrise of Braintree	Norfolk County	79	10-30
Loomis Lakeside at Reeds Landing	Hampden County	15	<10	Sunrise of Burlington	Middlesex County	126	10-30
Maplewood at Brewster	Barnstable County	153	<10	Sunrise of Leominster	Worcester County	85	<10

#### 1. Staff and residents

Note: This list includes Assisted Living Residences with at least 2 reported COVID-19 cases to date (staff and residents). There was no update to the data on May 10. The number of cases for a facility relies on the amount of testing conducted; facilities not included on this list may have COVID-19 cases that have not yet been identified. Some facilities have tested some or all residents only; some have also tested staff. A low number of cases may reflect that not all residents and staff have not been tested, not necessarily low prevalence Source: Self-reported data from ALRs to Office of Elder Affairs



#### Massachusetts Department of Public Health COVID-19 Dashboard – Sunday, May 10, 2020 Assisted Living Residences With 2+ Known COVID Cases (3/3)

Data collected as of 5/9/2020 8:00am			Number of confirmed	
Facility	County		cases <sup>1</sup>	
Sunrise of Lynnfield	Essex County	94	10-30	
Sunrise of Norwood	Norfolk County	88	10-30	
Sunrise of Wayland	Middlesex County	74	10-30	
Sunrise of Weston	Middlesex County	34	<10	
Susan Bailis Assisted Living Community	Suffolk County	136	<10	
The Arbors at Stoneham	Middlesex County	89	10-30	
The Arbors at Stoughton	Norfolk County	91	>30	
The Arbors at Taunton	Bristol County	87	>30	
The Arbors at Westfield	Hampden County	90	10-30	
The Branches of Framingham	Middlesex County	104	<10	
The Branches of Marlboro	Middlesex County	104	10-30	
The Branches of North Attleboro	Bristol County	104	<10	
The Falls at Cordingly Dam	Middlesex County	93	>30	
The Gables at Winchester	Middlesex County	141	<10	
The Inn at Silver Lake	Plymouth County	93	10-30	
The Linden at Danvers	Essex County	116	<10	
The Linden at Dedham	Norfolk County	113	<10	
The Parc at Harbor View Senior Living	Suffolk County	73	<10	
The Reserve at East Longmeadow	Hampden County	126	<10	
The Residence at Five Corners	Bristol County	90	<10	
The Residence at Pearl Street	Middlesex County	89	10-30	
The Residence at Vinnin Square	Essex County	88	<10	
The Rubin Home Assisted Living	Essex County	16	<10	
The Saab Residence	Middlesex County	62	<10	
The Woodlands Inn at Edgewood	Essex County	40	<10	
Traditions of Wayland	Middlesex County	81	10-30	
Village at Willow Crossings	Bristol County	118	>30	
Waltham Crossings	Middlesex County	112	>30	
Waterstone at Wellesley	Norfolk County	52	<10	
White Oak Cottages	Norfolk County	24	<10	

		Maximum Capacity	Number of confirmed cases <sup>1</sup>	
Facility	County			
Whitney Place at Natick	Middlesex County	106	10-30	
Whitney Place at Northborough	Worcester County	83	<10	
Whitney Place at Sharon	Norfolk County	91	10-30	
Windrose at Weymouth	Norfolk County	53	>30	
Windrose at Woburn	Middlesex County	33	10-30	
Windsor Place of Wilmington	Middlesex County	101	10-30	
Wingate Residences at Boylston Place	Norfolk County	48	<10	
Wingate Residences at Haverhill	Essex County	69	10-30	
Wingate Residences at Needham	Norfolk County	101	>30	
Wood Haven Senior Living	Middlesex County	58	10-30	
Youville House Assisted Living Residence, Inc.	Middlesex County	143	10-30	
Youville Place	Middlesex County	101	>30	
Zelma Lacey House	Suffolk County	83	<10	

#### 1. Staff and residents

Note: This list includes Assisted Living Residences with at least 2 reported COVID-19 cases to date (staff and residents). There was no update to the data on May 10. The number of cases for a facility relies on the amount of testing conducted; facilities not included on this list may have COVID-19 cases that have not yet been identified. Some facilities have tested some or all residents only; some have also tested staff. A low number of cases may reflect that not all residents and staff have not been tested, not necessarily low prevalence Source: Self-reported data from ALRs to Office of Elder Affairs



Massachusetts Department of Public Health COVID-19 Dashboard – Sunday, May 10, 2020 Daily nursing home, rest home, assisted living residence and EHS testing program

**Mobile Testing Program Key Metrics** 

		Day before yesterday	Yesterday	Today (planned)
Mobile on-site testing for NH, RH, and ALRs	Daily facilities visited	17	7	0
	Total facilities visited to date	622	629	629
	Total unique facilities visited <sup>1</sup>	353	359	359
	Daily tests completed	1,521	694	0
	Total tests completed to date	36,845	37,539	37,539
EMS on-site testing at EHS facilities <sup>1</sup>	Daily facilities visited	49	43	
	Total facilities visited to date	1,096	1,139	
	Daily tests completed	1,374	292	
	Total tests completed to date	19,078	19,370	

1 Data from prior days may change due to adjustments for data quality and data consistency



#### Massachusetts Department of Public Health COVID-19 Dashboard – Sunday, May 10, 2020 PPE Distribution by Recipient Type and Geography

	Cumulative PPE distribution as of May 10, 2020 at 9:00am	N95s/KN95s	Masks	Gowns	Gloves	Ventilators
<b>PPE</b> Distribution	Nursing home/Senior living	328,185	726,600	59,389	625,500	-
Summary –	Hospital	224,340	202,400	29,906	124,500	675
By Entity Type	Community health center	59,970	85,950	8,089	72,200	-
	Local Municipalities (e.g. Fire, Police, Public EMS)	273,588	348,396	138,272	1,237,050	-
	Public safety (30-day supply)	167,325	-	-	-	-
	EMS (Private)	30,640	32,300	1,668	37,000	-
	Local BOH	10,725	21,500	786	38,000	-
	State agency	67,415	316,554	53,246	1,961,280	-
	Other (e.g. home and pediatric care)	174,779	820,548	71,898	1,697,848	-
	Total distributions	1,336,967	2,554,248	363,254	5,793,378	675
<b>PPE Distribution</b>	Southeastern Massachusetts	286,293	552,985	87,100	963,064	79
Summary – By Region	Metro West	321,621	539,882	64,027	662,030	136
	Western Massachusetts	207,461	376,447	56,609	386,030	60
	Central Massachusetts	179,008	318,767	47,570	833,250	79
	Metro Boston	124,238	179,600	27,956	548,192	204
	Northeastern Massachusetts	155,905	279,063	29,074	470,632	117
	State agency	62,442	307,504	50,918	1,930,180	-
	Total distributions	1,336,967	2,554,248	363,254	5,793,378	675



#### Massachusetts Department of Public Health COVID-19 Dashboard – Sunday, May 10, 2020 PPE Distribution by Recipient Type and Geography

Region	Entity	N95s/KN95s	Masks	Gowns	Gloves	Ventilators	Region	Entity	N95s/KN95s	Masks	Gowns	Gloves	Ventilators
Massachusetts	Nursing home/Senior living	328,185	726,600	59,389	625,500	-	Central Massachusetts	Nursing home/Senior living	44,140	107,000	5,269	94,800	-
	Hospital	224,340	202,400	29,906	124,500	675		Hospital	23,120	11,600	2,466	2,200	79
	Community health center	59,970	85,950	8,089	72,200	-		Community health center	9,740	24,100	1,158	15,600	-
	Local municilapities <sup>1</sup>	273,588	348,396	138,272	1,237,050	-		Local municilapities <sup>1</sup>	55,735	50,334	28,099	224,250	-
	Public safety (30 day supply)	167,325	-	-	-	-		Public safety (30 day supply)	14,450	-	-	-	-
	EMS (Private)	30,640	32,300	1,668	37,000	-		EMS (Private)	3,800	1,300	180	5,000	-
	Local BOH	10,725	21,500	786	38,000	-		Local BOH	1,340	3,000	90	8,000	-
	State agency	67,415	316,554	53,246	1,961,280	-		State agency	-	2,300	-	400	-
	Other (e.g. home and pediatric care)	174,779	820,548	71,898	1,697,848	-		Other (e.g. home and pediatric care)	26,683	119,133	10,308	483,000	-
	Total	1,336,967	2,554,248	363,254	5,793,378	675		Total	179,008	318,767	47,570	833,250	79
Southeastern	Nursing home/Senior living	82,100	164,900	18,246	207,000	-	Metro Boston	Nursing home/Senior living	18,690	54,950	2,766	35,100	-
Massachusetts	Hospital	53,500	42,800	11,240	47,000	79		Hospital	37,110	34,300	5,580	60,500	204
maccacinacotto	Community health center	9,030	17,400	285	11,200	-		Community health center	9,960	14,700	3,030	19,000	-
	Local municilapities <sup>1</sup>	52,216	80,855	33,082	242,420	-		Local municilapities <sup>1</sup>	31,373	17,200	12,870	259,120	-
	Public safety (30 day supply)	37,800	-	-	-	-		Public safety (30 day supply)	6,455	-	-	-	-
	EMS (Private)	3,360	2,600	186	8,000	-		EMS (Private)	5,000	-	-	-	-
	Local BOH	320	2,000	96	6,000	-		Local BOH	3,720	1,000	300	6,000	-
	State agency	1,770	1,600	480	4,000	-		State agency	1,200	1,050	108	17,000	-
	Other (e.g. home and pediatric care)	46,197	240,830	23,485	437,444	-		Other (e.g. home and pediatric care)	10,730	56,400	3,302	151,472	-
	Total	286,293	552,985	87,100	963,064	79		Total	124,238	179,600	27,956	548,192	204
Metro West	Nursing home/Senior living	89,230	165,500	13,680	126,800	-	Northeastern	Nursing home/Senior living	42,545	107,900	6,906	80,800	-
	Hospital	48,220	29,400	4,374	3,200	136	Massachusetts	Hospital	29,230	32,800	2,242	11,600	117
	Community health center	22,800	14,350	2,154	6,000	-		Community health center	1,680	3,300	396	5,000	-
	Local municilapities <sup>1</sup>	58,712	77,652	24,148	153,580	-		Local municilapities <sup>1</sup>	26,265	42,558	12,401	216,000	-
	Public safety (30 day supply)	42,785	-	-	-	-		Public safety (30 day supply)	32,820	-	-	-	-
	EMS (Private)	7,920	14,600	240	-	-		EMS (Private)	1,520	6,900	120	5,000	-
	Local BOH	1,560	11,500	-	6,000	-		Local BOH	1,600	2,000	-	7,000	-
	State agency	2,003	3,800	1,590	9,500	-		State agency	-	-	-	-	-
	Other (e.g. home and pediatric care)	48,391	223,080	17,841	356,950	-		Other (e.g. home and pediatric care)	20,245	83,605	7,009	145,232	-
	Total	321,621	539,882	64,027	662,030	136		Total	155,905	279,063	29,074	470,632	117
Western	Nursing home/Senior living	51,480	126,350	12,522	81,000	-	State agency	Nursing home/Senior living	-	-	-	-	-
Massachusetts	Hospital	33,160	51,500	4,004	-	60		Hospital	-	-	-	-	-
Mussuchusetts	Community health center	6,760	12,100	1,066	15,400	-		Community health center	-	-	-	-	-
	Local municilapities <sup>1</sup>	49,288	79,797	27,672	141,680	-		Local municilapities <sup>1</sup>	-	-	-	-	-
	Public safety (30 day supply)	33,015	-	-	-	-		Public safety (30 day supply)	-	-	-	-	-
	EMS (Private)	9,040	6,900	942	19,000	-		EMS (Private)	-	-	-	-	-
	Local BOH	2,185	2,000	300	5,000	-		Local BOH	-	-	-	-	-
	State agency	-	300	150	200	-		State agency	62,442	307,504	50,918	1,930,180	-
	Other (e.g. home and pediatric care)	22,533	97,500	9,953	123,750	-		Other (e.g. home and pediatric care)	-	-	-	-	-
	Total	207,461	376,447	56,609	386,030	60		Total	62,442	307,504	50,918	1,930,180	-
													30

Note: Total distributions include those from DPH and MEMA. Those state agencies which are not linked to specific geographies are tagged as state agencies 1. Includes police, fire, EMS