

Overview

This COVID-19 dashboard presents data in an easy to interpret way and enhances the information provided in the previous daily reports with trends and situational insights into the epidemic. While this dashboard includes the same information from the daily reports, it presents new visuals of data and displays trends over time.

Newly Reported Cases Today

2,106

Confirmed Cases

64,311

Newly Reported Deaths Today

154

Deaths of Confirmed COVID-19 Cases

3,716

Percent of All Cases Currently Hospitalized

6%

Count of Cases Currently in ICU

947

New Tests Reported Today

13,989

Total Tests Performed

289,636

Data Sources: COVID-19 Data provided by the Bureau of Infectious Disease and Laboratory Sciences, the Registry of Vital Records and Statistics, and MDPH survey of hospitals (hospital survey data are self-reported); Tables and Figures created by the Office of Population Health.

Table of Contents

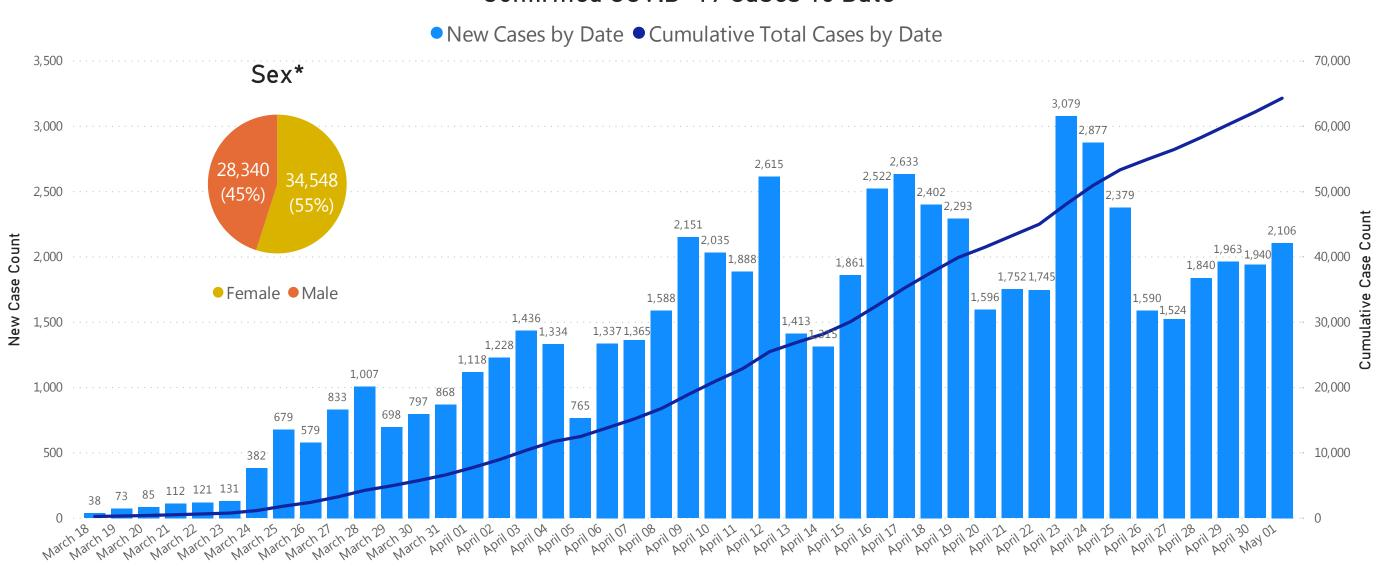
Daily and Cumulative Confirmed Cases	Page 3
Daily and Cumulative Confirmed Cases Testing by Date Cases and Case Growth by County Prevalence by County	Page 4
Cases and Case Growth by County	Page 5
Prevalence by County	Page 6
Daily and Cumulative COVID-19 Hospitalizations Daily and Cumulative Deaths Cases and Case Rate by Age Group	Page 7
Daily and Cumulative Deaths	Page 8
Cases and Case Rate by Age Group	Page 9
Hospitalizations & Hospitalization Rate by Age Group Deaths and Death Rate by Age Group Deaths and Death Rate by County	Page 10
Deaths and Death Rate by Age Group	Page 11
Deaths and Death Rate by County	Page 12
Deaths by Sex, Previous Hospitalization, & Underlying Conditions	Page 13
Cases, Hospitalizations, & Deaths by Race/Ethnicity	Page 14
COVID-19 Cases in Long-Term Care (LTC) Facilities	Page 15
Total Hospital Capacity by Region	Page 16
COVID Patient Census by Hospital	Page 17
Nursing Homes, Rest Homes, and Skilled Nursing Facilities with 2+ Known COVID Cases	Page 19
Assisted Living Residences with 2+ Known COVID Cases	Page 24
Daily Nursing Home, Rest Home, and Assisted Living Residence Testing Program	Page 27
PPE Distribution by Recipient Type and Geography	Page 28



Friday, May 01, 2020

Daily and Cumulative Confirmed Cases

Confirmed COVID-19 Cases To Date

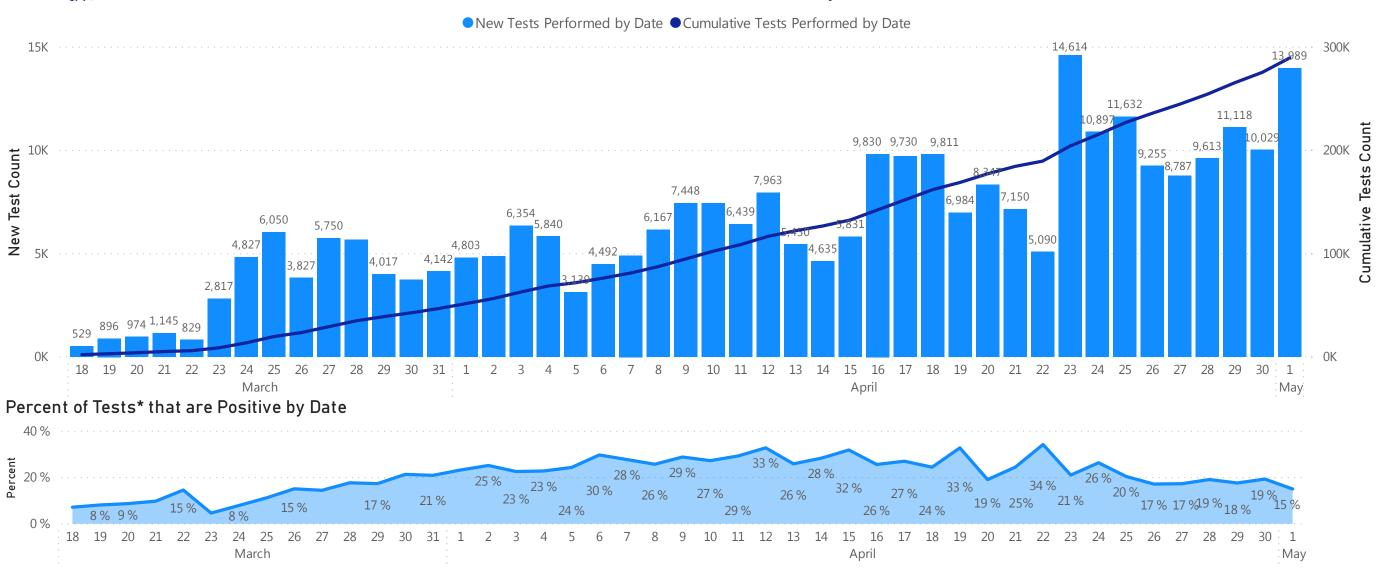


Data Sources: COVID-19 Data provided by the Bureau of Infectious Disease and Laboratory Sciences; Tables and Figures created by the Office of Population Health. Note: all data are cumulative and current as of 10:00am on the date at the top of the page; *Excludes unknown values



Testing by Date

Number of Tests* Performed by Date



Data Sources: COVID-19 Data provided by the Bureau of Infectious Disease and Laboratory Sciences; Tables and Figures created by the Office of Population Health.

Note: all data are cumulative and current as of 10:00am on the date at the top of the page; *The on-site mobile testing (nursing homes, assisted living residence, etc.) program launched as a pilot on 3/31, increasing daily capacity throughout the first week of April, and began testing at full facilities on April 9th.



Friday, May 01, 2020

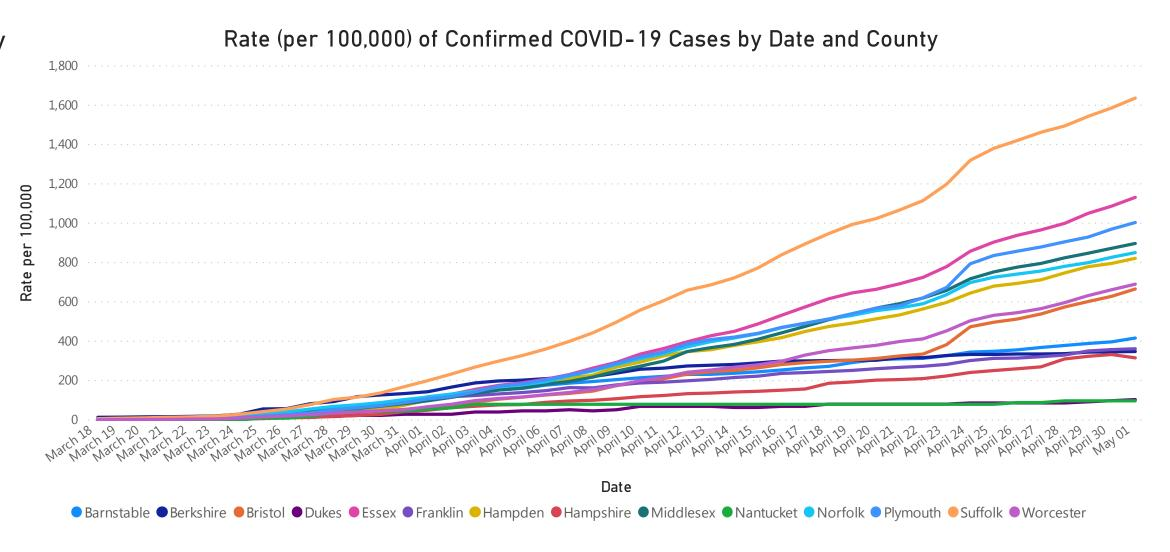
Cases and Case Growth by County

Count by County

County Count Middlesex 14,607 Suffolk 13,295 9,028 Essex Norfolk 6,065 5.787 Worcester Plymouth 5,259 Hampden 3,900 3,792 Bristol 902 Barnstable Hampshire 518 Berkshire 444 Unknown 425 Franklin 260 Dukes 18 Nantucket 11

Total

64,311



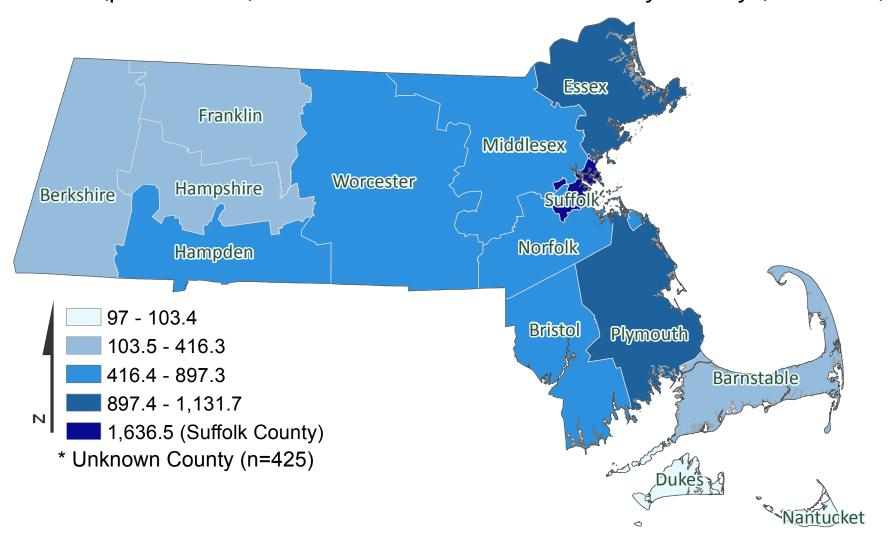
Data Sources: COVID-19 Data provided by the Bureau of Infectious Disease and Laboratory Sciences; County Population Estimates 2011-2018: Small Area Population Estimates 2011-2020, version 2018, Massachusetts Department of Public Health, Bureau of Environmental Health; Tables and Figures created by the Office of Population Health.

Note: all data are cumulative and current as of 10:00am on the date at the top of the page.



Massachusetts Department of Public Health COVID-19 Dashboard - Friday, May 1, 2020 Prevalence by County

Rate (per 100,000) of Confirmed COVID-19 Cases by County (n=64,311)*



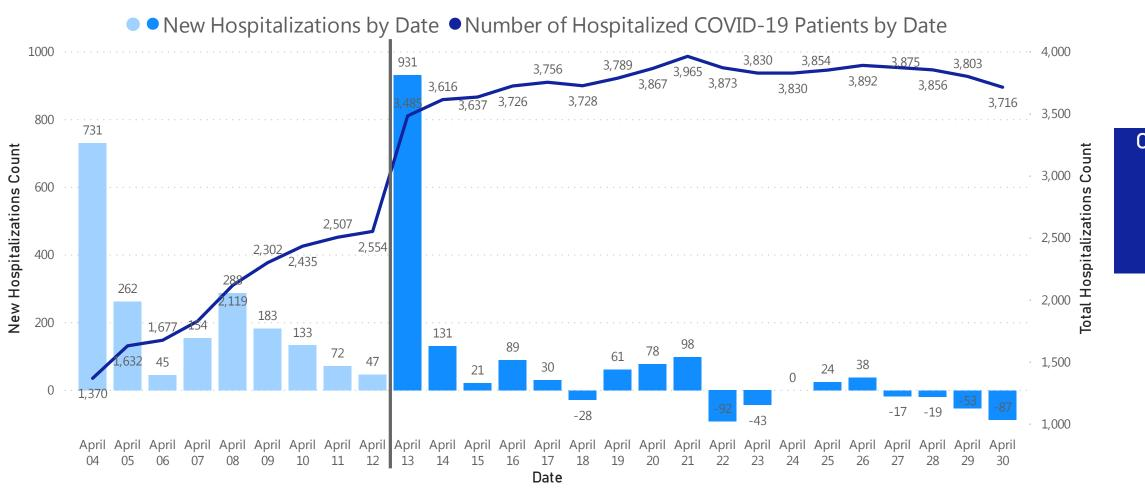
Data Sources: COVID-19 Data provided by the Bureau of Infectious Disease and Laboratory Sciences; Map created by the Office of Population Health; County Population Estimates 2011-2018: Small Area Population Estimates 2011-2020, version 2018, Massachusetts Department of Public Health, Bureau of Environmental Health; Note: All data are cumulative and current as of 10:00 am on the date at the top of the page.



Friday, May 01, 2020

Daily and Cumulative COVID-19 Hospitalizations

Patients Reported as Hospitalized* with COVID-19 by Date



COVID-19 Cases Currently Hospitalized

3,716

Data Sources: COVID-19 Data provided by the Bureau of Infectious Disease and Laboratory Sciences and MDPH survey of hospitals (hospital survey data are self-reported); Tables and Figures created by the Office of Population Health.

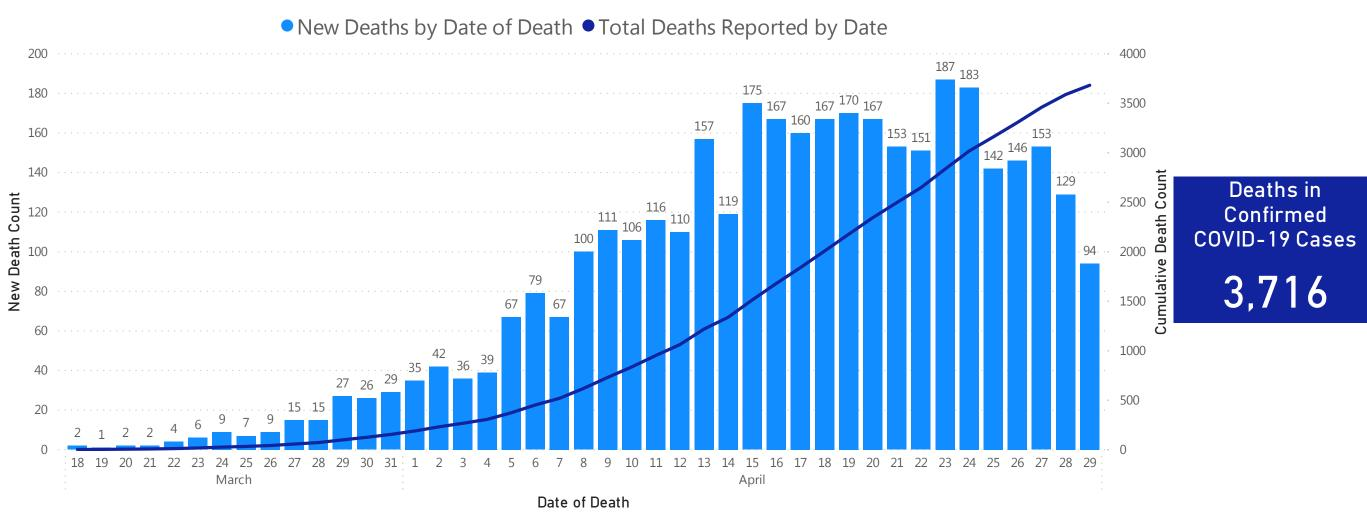
Notes: data are current as of 12:00pm on the date at the top of the page; *prior to 4/13 only confirmed cases were included in the hospitalization count data (light blue bars); starting 4/13 both confirmed and suspected cases are included (dark blue bars). Counts for 4/20-4/25 were updated today due to adjustments to historical data received from Hospitals.



Friday, May 01, 2020

Daily and Cumulative Deaths

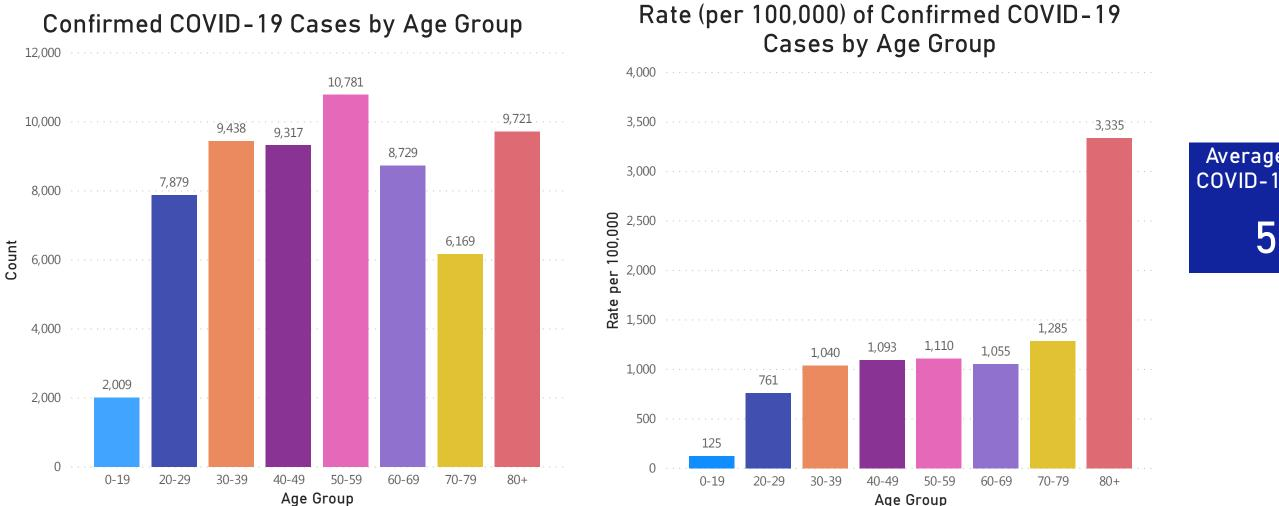
Deaths* in Confirmed COVID-19 Cases by Date of Death



Data Sources: COVID-19 Data provided by the Bureau of Infectious Disease and Laboratory Sciences and the Registry of Vital Records and Statistics; Tables and Figures created by the Office of Population Health Note: all data are cumulative and current as of 10:00am on the date at the top of the page; *Counts on the trend chart do not match total number of deaths reported, as there is a several day lag in reporting by date of death.

Friday, May 01, 2020

Cases and Case Rate by Age Group



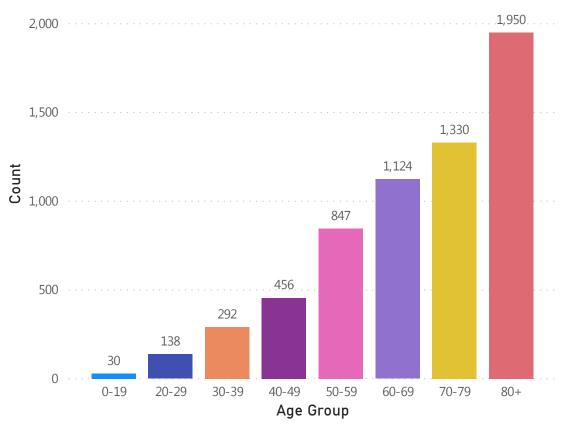
Average age of COVID-19 Cases

Data Sources: COVID-19 Data provided by the Bureau of Infectious Disease and Laboratory Sciences, Population Estimates 2011-2018: Small Area Population Estimates 2011-2020, version 2018; Tables and Figures created by the Office of Population Health.

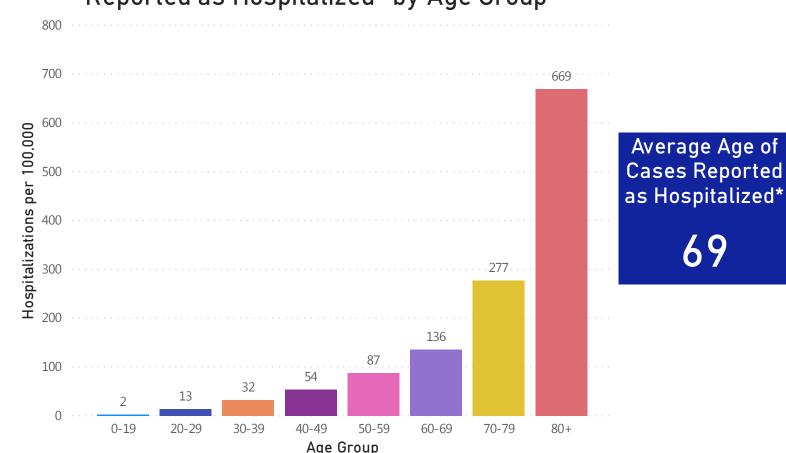


Hospitalizations & Hospitalization Rate by Age Group

Confirmed COVID-19 Cases Reported as Hospitalized* by Age Group







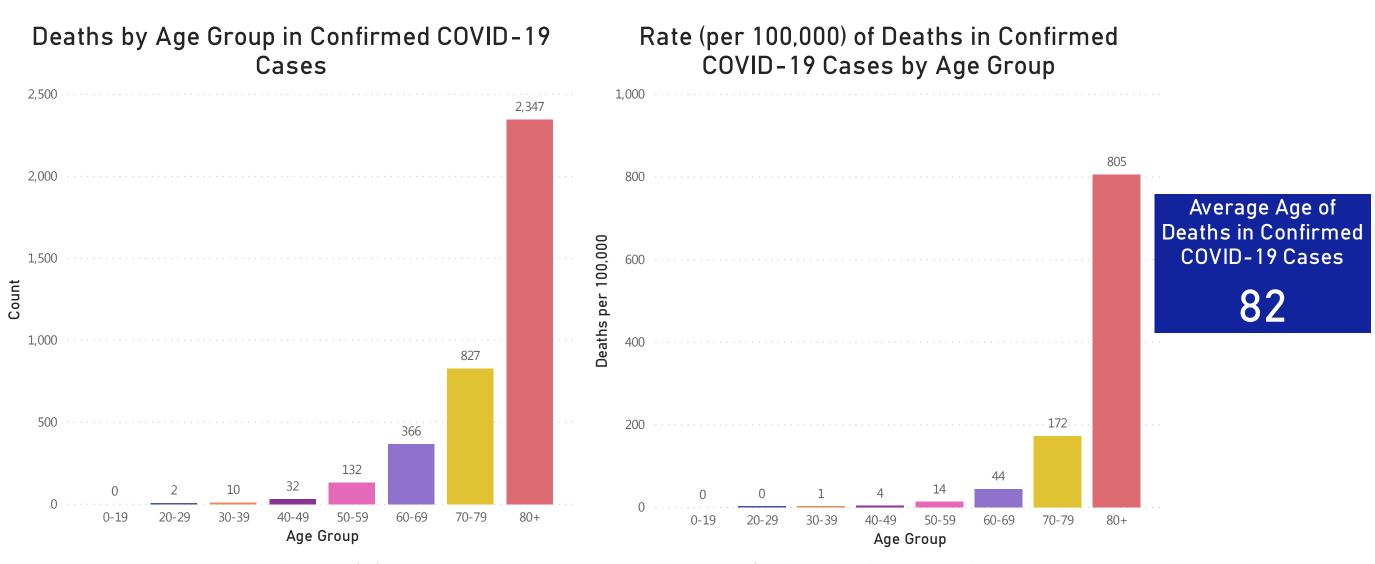
Data Sources: COVID-19 Data provided by the Bureau of Infectious Disease and Laboratory Sciences; Population Estimates 2011-2018: Small Area Population Estimates 2011-2020, version 2018; ; Tables and Figures created by the Office of Population Health.

Notes: all data are cumulative and current as of 10:00am on the date at the top of the page; *Hospitalization refers to status at any point in time, not necessarily the current status of the patient, demographic data on hospitalized patients collected retrospectively; analysis does not include all hospitalized patients and may not add up to data totals from hospital surveys



Friday, May 01, 2020

Deaths and Death Rate by Age Group



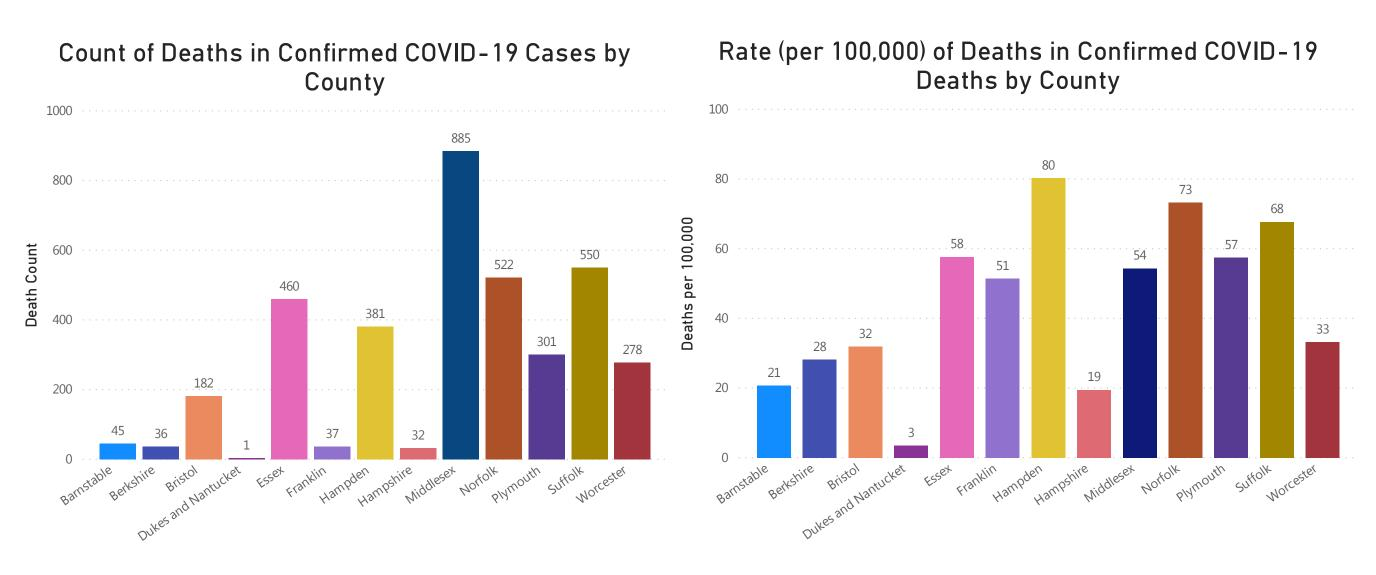
Data Sources: COVID-19 Data provided by the Bureau of Infectious Disease and Laboratory Sciences and the Registry of Vital Records and Statistics; Population Estimates 2011-2018: Small Area Population Estimates 2011-2020, version 2018; Tables and Figures created by the Office of Population Health. 11

Note: all data are cumulative and current as of 10:00am on the date at the top of the page



Friday, May 01, 2020

Deaths and Death Rate by County



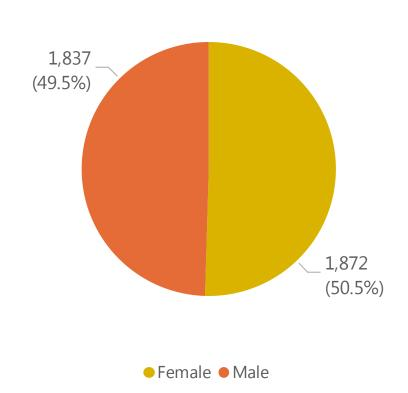
Data Sources: COVID-19 Data provided by the Bureau of Infectious Disease and Laboratory Sciences; County Population Estimates 2011-2018: Small Area Population Estimates 2011-2020, version 2018, Massachusetts Department of Public Health, Bureau of Environmental Health; Tables and Figures created by the Office of Population Health.

Note: all data are cumulative and current as of 10:00am on the date at the top of the page

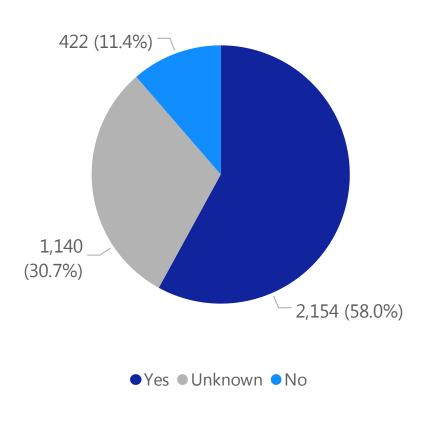


Deaths by Sex, Previous Hospitalization, & Underlying Conditions

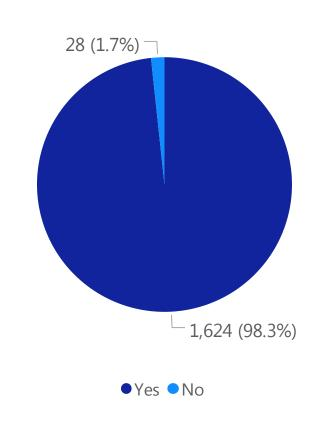
Deaths by Sex+



Deaths with a Previous Hospitalization*



Deaths** with Underlying Conditions



Data Sources: COVID-19 Data provided by the Bureau of Infectious Disease and Laboratory Sciences and the Registry of Vital Records and Statistics; Demographic data on hospitalized patients collected retrospectively; analysis does not include all hospitalized patients and may not add up to data totals from hospital survey; Tables and Figures created by the Office of Population Health.

Note: all data are cumulative and current as of 10:00am on the date at the top of the page; *Hospitalized at any point in time, not necessarily the current status; **Only includes data from deaths following completed investigation, figures are updates as additional investigations are completed; + Excludes unknown values

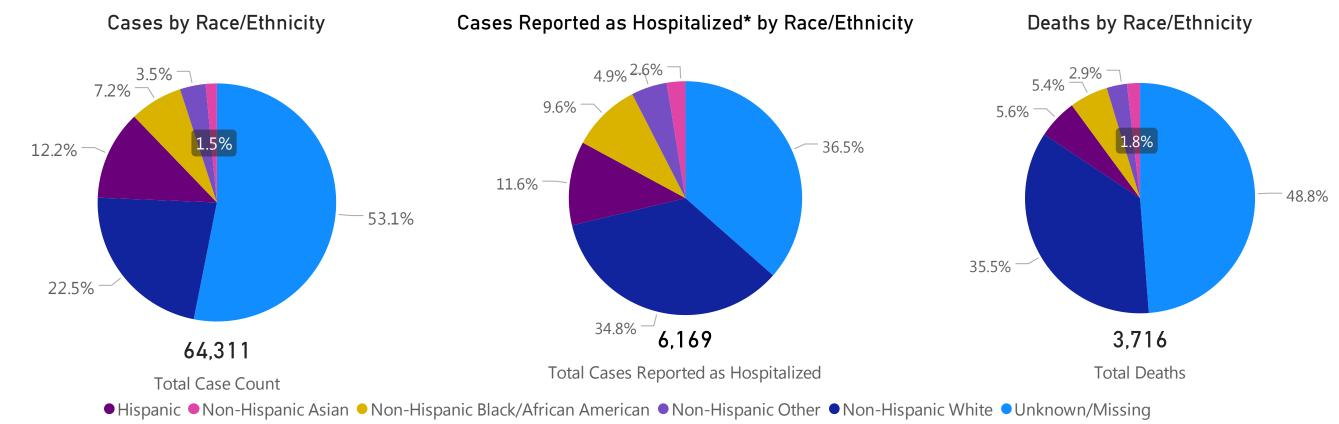


Cases, Hospitalizations, & Deaths by Race/Ethnicity

The following caveats apply to these data:

- 1. Information on race and ethnicity is collected and reported by laboratories, healthcare providers and local boards of health and may or may not reflect self-report by the individual case.
- 2. If no information is provided by any reporter on a case's race or ethnicity, DPH classifies it as missing.
- 3. A classification of unknown indicates the reporter did not know the race and ethnicity of the individual, the individual refused to provide information, or that the originating system does not capture the information.
- 4. Other indicates multiple races or that the originating system does not capture the information.

Note: COVID-19 testing is currently conducted by dozens of private labs, hospitals, and other partners and the Department of Public Health is working with these organizations and to improve data reporting by race and ethnicity, to better understand where, and on whom, the burden of illness is falling so the Commonwealth can respond more effectively. On 4/8, the Commissioner of Public Health issued an Order related to collecting complete demographic information for all confirmed and suspected COVID-19 patients.



Data Sources: COVID-19 Data provided by the Bureau of Infectious Disease and Laboratory Sciences and the Registry of Vital Records and Statistics; Demographic data on hospitalized patients collected retrospectively; analysis does not include all hospitalized patients and may not add up to data totals from hospital survey; Tables and Figures created by the Office of Population Health.

Note: all data are cumulative and current as of 10:00am on the date at the top of the page: *Hospitalization refers to status at any point in time, not necessarily the current status of the page: *Hospitalization refers to status at any point in time, not necessarily the current status of the page: *Hospitalization refers to status at any point in time.

Note: all data are cumulative and current as of 10:00am on the date at the top of the page; *Hospitalization refers to status at any point in time, not necessarily the current status of the patient/demographic data on hospitalized patients collected retrospectively; analysis does not include all hospitalized patients and may not add up to data totals from hospital surveys



COVID-19 Cases in Long-Term Care (LTC) Facilities

Residents/Healthcare
Workers of Long-Term Care
Facilities with COVID-19

12,557

Long-Term Care Facilities
Reporting At Least One Case
of COVID-19

319

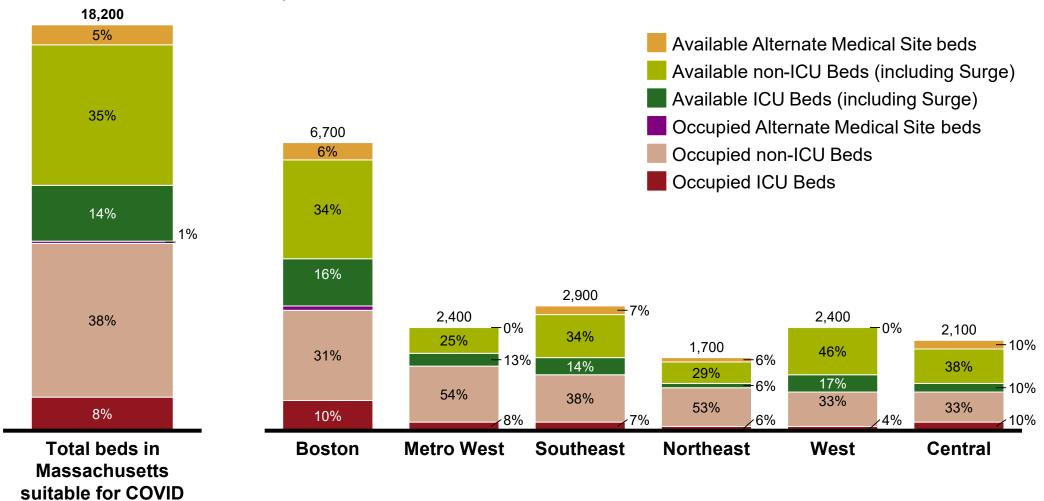
COVID-19 Deaths Reported in Long-Term Care Facilities

2,189



Total Hospital Capacity by Region

Data collected as of 4/30/2020 5:00pm



Occupancy/ availability as reported by hospitals to DPH.

Regions shown represent EOHHS Regions. Note that total bed estimates may change day-to-day due to hospitals updating surge planning. This data includes 4.800 unstaffed surge beds.



COVID Patient Census by Hospital (1/2)

Data collected as of 4/30/2020 5:00pm

Hospital Name	Hospital county and zip code	Hospitalized Total COVID patients - suspected and confirmed (including ICU)	Hospitalized COVID Patients in ICU - suspected and confirmed
Addison Gilbert Hospital	Essex - 01930	0	0
Anna Jaques Hospital	Essex - 01950	24	3
Athol Memorial Hospital	Worcester - 01331	0	0
Baystate Franklin Medical Center	Franklin - 01301	7	0
Baystate Medical Center	Hampden - 01199	107	15
Baystate Noble Hospital	Hampden - 01085	3	0
Baystate Wing Hospital	Hampden - 01069	5	0
Berkshire Medical Center	Berkshire - 01201	5	1
Beth Israel Deaconess Hospital - Milton	Norfolk - 02186	48	9
Beth Israel Deaconess Hospital - Needham	Norfolk - 02492	25	4
Beth Israel Deaconess Hospital - Plymouth	Plymouth - 02360	49	7
Beth Israel Deaconess Medical Center	Suffolk - 02215	271	98
Beverly Hospital	Essex - 01915	99	9
Boston Childrens Hospital	Suffolk - 02115	9	2
Boston Medical Center	Suffolk - 02118	242	53
Brigham and Womens - Faulkner	Suffolk - 02130	62	6
Brigham and Womens Hospital	Suffolk - 02115	171	79
Brockton Hospital	Plymouth - 02302	68	13
Cambridge Hospital	Middlesex - 02139	72	17
Cape Cod Hospital	Barnstable - 02601	13	3
Carney Hospital	Suffolk - 02124	49	14
Clinton Hospital	Worcester- 01510	2	0
Cooley Dickinson Hospital	Hampshire - 01060	25	8
Emerson Hospital	Middlesex - 01742	44	6
Fairview Hospital	Berkshire - 01230	2	0
Falmouth Hospital	Barnstable - 02540	7	2
Good Samaritan Medical Center	Plymouth - 02301	111	14
Harrington Hospital	Worcester - 01550	11	2
Health Alliance-Leominster	Worcester - 01453	22	4
Heywood Hospital	Worcester - 01440	11	2
Holy Family Hospital	Essex - 01844	43	14
Holyoke Hospital	Hampden - 01040	37	5
Lahey Hospital Burlington	Middlesex - 01805	145	56



COVID Patient Census by Hospital (2/2)

Data collected as of 4/30/2020 5:00pm

		Hospitalized Total COVID	
	Hospital county	patients - suspected and	Hospitalized COVID Patients in
Hospital Name	and zip code	confirmed (including ICU)	ICU - suspected and confirmed
Lahey Hospital Peabody	Essex - 01960	0	0
Lawrence General Hospital	Essex - 01841	59	18
Lowell General Hospital	Middlesex - 01854	82	27
Marlborough Hospital	Middlesex - 01752	19	9
Marthas Vineyard Hospital	Dukes - 02557	0	0
Massachusetts General Hospital	Suffolk - 02114	387	131
Melrose Wakefield Hospital	Middlesex - 02176	55	8
Mercy Medical Center	Hampden - 01104	37	6
Merrimack Valley Hospital	Essex - 01830	0	0
MetroWest Medical Center Framingham	Middlesex - 01702	59	5
MetroWest Medical Center Natick	Middlesex - 01760	12	1
Milford Regional Medical Center	Worcester - 01757	45	9
Morton Hospital	Bristol - 02780	71	14
Mount Auburn Hospital	Middlesex - 02138	69	12
Nantucket Cottage Hospital	Nantucket - 02554	0	0
Nashoba Valley Medical Center	Middlesex - 01432	0	0
New England Baptist Hospital	Suffolk - 02120	1	0
Newton-Wellesley Hospital	Middlesex - 02462	77	17
North Shore Medical Center Salem	Essex - 01970	112	21
Norwood Hospital	Norfolk - 02062	52	8
Saint Vincent Hospital	Worcester - 01608	76	11
Saints Memorial Medical Center	Middlesex - 01852	1	0
South Shore Hospital	Norfolk - 02190	124	18
Southcoast Charlton Memorial Hospital	Bristol - 02720	43	15
St Annes Hospital	Bristol - 02721	6	0
St Elizabeths Medical Center	Suffolk - 02135	50	20
St Lukes Hospital	Bristol - 02740	94	16
Sturdy Memorial Hospital	Bristol - 02703	47	5
Tobey Hospital	Plymouth - 02571	21	7
Tufts Medical Center	Suffolk - 02111	84	46
UMass Memorial-Memorial Campus	Worcester - 01605	77	21
UMass Memorial-University Campus	Worcester - 01655	107	48
Winchester Hospital	Middlesex - 01890	56	8



Nursing Homes, Rest Homes, and Skilled Nursing Facilities With 2+ Known COVID Cases (1/5)

		Total	Number of
		Licensed	confirmed
Facility	County	Beds	cases ¹
16 Acres Healthcare Center	Hampden County	120	>30
Aberjona Nursing Center	Middlesex County	123	10-30
Academy Manor	Essex County	174	>30
Advinia Care	Essex County	123	>30
Advinia Care at Wilmington	Middlesex County	142	>30
Advocate Health Care	Suffolk County	190	>30
Agawam Health Care	Hampden County	176	<10
Alden Court Nursing Care & Rehab	Bristol County	142	10-30
Alliance Health at Abbott	Essex County	55	10-30
Alliance Health at Baldwinville	Worcester County	94	>30
Alliance Health at Braintree	Norfolk County	101	>30
Alliance Health at Devereux	Essex County	64	>30
Alliance Health at Marina Bay	Norfolk County	167	>30
Alliance Health at Rosewood	Essex County	135	>30
Alliance Health at West Acres	Plymouth County	130	>30
Armenian Nursing & Rehab Center	Suffolk County	83	>30
Attleboro Health Care	Bristol County	120	>30
Baker-Katz Skilled Nursing and Rehab	Essex County	77	<10
Bay Path	Plymouth County	120	<10
Baypointe Rehab Center	Plymouth County	169	>30
Bear Hill Rehabilitation and Nursing Center	Middlesex County	169	>30
Bear Mountain Healthcare at Andover	Essex County	135	10-30
Bear Mountain Healthcare at Reading	Middlesex County	123	>30
Bear Mountain Healthcare at Sudbury	Middlesex County	142	10-30
Bear Mountain Healthcare at Worcester	Worcester County	173	10-30
Beaumont Rehab & Skilled Nursing Center - Natick	Middlesex County	53	>30
Beaumont Rehabilitation and Skilled Nursing Center - Northborough	Worcester County	96	>30
Beaumont Rehabilitation and Skilled Nursing Center - Northbridge	Worcester County	154	>30
Beaumont Rehabilitation and Skilled Nursing Center - Westborough	Worcester County	152	>30
Beaumont at University Campus	Worcester County	164	10-30

		Total Licensed	Number of confirmed
Facility	County	Beds	cases ¹
Belmont Manor Nursing Home	Middlesex County	156	>30
Belvidere Health Center	Middlesex County	115	10-30
Benchmark SNR Living at the Commons	Middlesex County	81	10-30
Benjamin Healthcare Center	Suffolk County	205	>30
Bethany Skilled Nursing Facility	Middlesex County	169	>30
Blair House of Milford	Worcester County	73	10-30
Blaire House at Tewksbury	Middlesex County	131	<10
Blaire House of Worcester	Worcester County	75	10-30
Blue Hills Health and Rehab Stoughton	Norfolk County	92	>30
Blueberry Hill Rehabilitation and Healthcare Center	Essex County	132	>30
Bostonian Nursing and Rehab	Suffolk County	121	<10
Bourne Manor Extended Care Facility	Barnstable County	142	<10
Braintree Manor HealthCare	Norfolk County	177	>30
Brandon Woods Dartmouth	Bristol County	118	>30
Briarwood Rehabilitation & Healthcare Center	Norfolk County	120	>30
Brighton House Rehabiliation & Nursing Center	Suffolk County	78	10-30
Brockton Health Center	Plymouth County	123	>30
Brush Hill Care Center	Norfolk County	160	10-30
Buckley-Greenfield Healthcare Center	Franklin County	120	>30
Cambridge Rehab & Nursing Center	Middlesex County	83	>30
Campion Health & Wellness, Inc.	Middlesex County	70	<10
Cape Heritage Rehab and Health Care Center	Barnstable County	123	<10
Cape Regency Rehabilitation & Health Care Center	Barnstable County	120	10-30
Care One at New Bedford	Bristol County	154	<10
CareOne at Brookline	Norfolk County	120	>30
CareOne at Concord	Middlesex County	135	>30
CareOne at Essex Park	Essex County	202	>30
CareOne at Holyoke	Hampden County	164	>30
CareOne at Lexington	Middlesex County	211	>30
CareOne at Lowell	Middlesex County	160	>30

Source: MAVEN

Staff and residents



Nursing Homes, Rest Homes, and Skilled Nursing Facilities With 2+ Known COVID Cases (2/5)

Facility	County	Total Licensed Beds	Number of confirmed cases ¹
CareOne at Millbury	Worcester County	154	>30
CareOne at Newton	Middlesex County	202	>30
CareOne at Northampton	Hampshire County	125	>30
CareOne at Peabody	Essex County	150	>30
CareOne at Randolph	Norfolk County	168	>30
CareOne at Redstone	Hampden County	254	>30
CareOne at Weymouth	Norfolk County	154	>30
CareOne at Wilmington	Middlesex County	132	>30
Carleton-Willard Village	Middlesex County	179	10-30
Carlyle House	Middlesex County	55	>30
Casa de Ramana Rehabiliation Center	Middlesex County	124	>30
Catholic Memorial Home	Bristol County	300	<10
Cedar View Rehabilitation and Healthcare Center	Essex County	106	>30
Center for Extended Care at Amherst	Hampshire County	134	10-30
Chapin Center	Hampden County	160	>30
Charlene Manor & Extended Care Facility	Franklin County	123	10-30
Chestnut Woods Rehab	Essex County	88	>30
Chetwynde Healthcare	Middlesex County	75	10-30
Chicopee Rehab and Nursing Center	Hampden County	68	<10
Christopher House of Worcester	Worcester County	156	<10
Coleman House	Worcester County	22	10-30
Colony Center for Health & Rehabilitation	Plymouth County	92	>30
Commons Residence at Orchard Cove	Norfolk County	45	>30
Copley at Stoughton	Norfolk County	123	10-30
Countryside Health Care of Milford	Worcester County	109	<10
Courtyard Nursing Care Center	Middlesex County	224	>30
D'Youville Senior Care	Middlesex County	208	>30
Day Brook Village Senior Living	Hampden County	92	>30
Dedham Healthcare	Norfolk County	145	10-30
Den-Mar Health and Rehab Center	Essex County	76	10-30

Facility	County	Total Licensed Beds	Number of confirmed cases ¹
Dexter House Healthcare	Middlesex County	130	10-30
Dodge Park Rest Home, Inc.	Worcester County	60	<10
East Longmeadow Skilled Nursing Center	Hampden County	119	>30
Eastpointe Rehabilitation	Suffolk County	195	>30
Elaine Center at Hadley	Hampshire County	154	10-30
Eliot Center for Health and Rehab	Middlesex County	114	>30
Elizabeth Seton Residence	Norfolk County	84	>30
Elmhurst Healthcare	Middlesex County	45	10-30
Fairhaven Healthcare Center of Lowell	Middlesex County	169	>30
Fairview Commons Nursing & Rehabilitation	Berkshire County	146	<10
Fall River Healthcare	Bristol County	176	10-30
Fitchburg HealthCare	Worcester County	160	10-30
Garden Place Health Care	Bristol County	133	10-30
Glen Ridge Nursing Care Center	Middlesex County	164	>30
Gloucester HealthCare	Essex County	101	>30
Governor's Center	Hampden County	100	>30
Greenwood Nursing and Rehab Center	Middlesex County	36	10-30
Hancock Park Rehabilitation & Nursing Center	Norfolk County	142	10-30
Hannah Duston Healthcare Center	Essex County	128	<10
Harbor House Nursing & Rehab Center	Plymouth County	142	10-30
Hathaway Manor Extended Care	Bristol County	142	10-30
Hathorne Hill	Essex County	120	10-30
Heathwood Healthcare	Middlesex County	73	10-30
Hellenic Nursing & Rehab Center	Norfolk County	154	>30
Heritage Hall East	Hampden County	123	>30
Heritage Hall North	Hampden County	124	10-30
Heritage Hall West	Hampden County	164	>30
Hermitage Healthcare	Worcester County	101	<10
Highview of Northampton	Hampshire County	120	10-30
Holy Trinity Nursing and Rehabilitation Center	Worcester County	113	>30

Staff and residents



Nursing Homes, Rest Homes, and Skilled Nursing Facilities With 2+ Known COVID Cases (3/5)

Total Number of

		างเลา	Number of
		Licensed	confirmed
Facility	County	Beds	cases ¹
Hunt Nursing and Rehab Center	Essex County	120	>30
JML Care Center Falmouth	Barnstable County	132	<10
Jeanne Jugan Residence - Little Sisters of the Poor	Middlesex County	84	<10
Jeffrey and Susan Brudnick Center for Living	Essex County	180	>30
Jesmond Nursing Home	Essex County	57	10-30
Jewish Healthcare Center - Worcester	Worcester County	141	>30
John Adams Healthcare Center	Norfolk County	71	<10
John Scott House Nursing & Rehab	Norfolk County	138	>30
Julian J Levitt Family Nursing Home	Hampden County	200	>30
Katzman Family Center For Living	Suffolk County	120	>30
Knollwood Nursing Center	Worcester County	82	<10
Lafayette Rehab & Skilled Nursing	Essex County	65	10-30
Laurel Ridge Rehab and Skilled Care Center	Suffolk County	120	10-30
Ledgewood Skilled Nursing and Rehabilitation Center	Essex County	123	10-30
Leonard Florence Center for Living	Suffolk County	100	10-30
Life Care Center of Acton	Middlesex County	155	<10
Life Care Center of Attleboro	Bristol County	123	>30
Life Care Center of Leominster	Worcester County	133	<10
Life Care Center of Merrimack Valley	Middlesex County	124	>30
Life Care Center of Plymouth	Plymouth County	150	10-30
Life Care Center of Raynham	Bristol County	154	>30
Life Care Center of Stoneham	Middlesex County	94	>30
Life Care Center of Wilbraham	Hampden County	123	10-30
Life Care Center of the North Shore	Essex County	123	>30
Life Care Center of the South Shore	Plymouth County	117	<10
LifeCare Center of Auburn	Worcester County	154	<10
LifeCare Center of West Bridgewater	Plymouth County	150	10-30
Lifecare Center of Nashoba Valley	Middlesex County	120	>30
Lighthouse Nursing Care Center	Suffolk County	123	>30
Longmeadow of Taunton	Bristol County	100	<10

		lotai	confirmed
Facility			
	County	Beds	cases ¹
Loomis Lakeside at Reeds Landing	Hampden County	15	10-30
Lutheran Rehabilitation and Skilled Care Center	Worcester County	150	<10
Lydia Taft House	Worcester County	53	<10
MI Nursing and Restorative Center	Essex County	250	>30
Madonna Mannor Nursing Home	Bristol County	129	>30
Maples Rehab & Nursing Center	Norfolk County	144	<10
Maplewood Rehab and Nursing	Essex County	120	<10
Marian Manor	Suffolk County	355	>30
Marion Manor of Taunton	Bristol County	116	<10
Marist Hill Nursing & Rehabilitation Center	Middlesex County	123	>30
Marlborough Hills Rehab & Healthcare Center	Middlesex County	196	>30
Mary Ann Morse Nursing & Rehab Center	Middlesex County	124	>30
Masconomet Healthcare Center	Essex County	123	>30
Mattapan Health and Rehab	Suffolk County	85	10-30
Mayflower Place Nursing and Rehab West Yarmouth	Barnstable County	72	<10
Meadow Green Rehabilitation and Nursing Cente	Middlesex County	123	>30
Medford Rehabilitation & Nursing Center	Middlesex County	142	>30
Medway Country Manor Skilled Nursing & Rehab	Norfolk County	123	10-30
Melrose Healthcare	Middlesex County	106	10-30
Merrimack Valley Health Center	Essex County	203	10-30
Milford Center	Worcester County	135	>30
Mont Marie Rehabilitation & Healthcare Center	Hampden County	84	10-30
Mt. St. Vincent Nursing Home	Hampden County	125	10-30
Neville Center	Middlesex County	112	>30
Nevins Nursing & Rehab Center	Essex County	153	>30
New England Homes for the Deaf, Inc	Essex County	81	10-30
NewBridge on the Charles	Norfolk County	48	>30
Newfield House Convalescent Home	Plymouth County	100	10-30
Northwood Rehabilitation and Healthcare Center	Middlesex County	123	>30
Norwood Healthcare	Norfolk County	170	>30

Number of

Staff and residents



Nursing Homes, Rest Homes, and Skilled Nursing Facilities With 2+ Known COVID Cases (4/5)

Total Number of

		างเลา	number of
		Licensed	confirmed
Facility	County	Beds	cases ¹
Notre Dame Long Term Care Center	Worcester County	123	>30
Oak Knoll Nursing Home	Middlesex County	123	10-30
Oakhill Healthcare	Plymouth County	123	10-30
Our Lady's Haven Skilled Nursing & Rehabilitative Care	Bristol County	117	<10
Oxford Rehab & Healthcare	Essex County	120	>30
Palm Skilled Nursing Center	Middlesex County	124	>30
Park Avenue Health Center	Middlesex County	89	>30
Park Place Nursing & Rehabilitation Center	Suffolk County	53	10-30
Parkway Health & Rehabilitation Center	Suffolk County	141	>30
Parsons Hill Rehab and Health Care Center	Worcester County	162	>30
Penacook Place	Essex County	160	>30
Phillips Manor Nursing Home	Essex County	29	10-30
Pilgrim Rehabilitation and Skilled Nursing Facility	Essex County	152	>30
Pine Knoll Nursing	Middlesex County	81	>30
Pleasant Bay Nursing	Barnstable County	135	>30
Pleasant Street Rest Home	Bristol County	60	10-30
Poet's Seat	Franklin County	63	10-30
Pope Nursing home	Norfolk County	49	>30
Prescott House	Essex County	126	10-30
Presentation Rehabilitation & Skilled Care Center	Suffolk County	122	>30
Queen Anne Nursing Home	Plymouth County	106	>30
Quincy Health & Rehabilitation Center	Norfolk County	126	>30
Recuperative Services Unit - Hebrew Rehabiliation Center	Suffolk County	50	>30
Rehabilitation and Nursing Center at Everett	Middlesex County	183	>30
Reservoir Center for Health & Rehab	Middlesex County	144	<10
Revolution Charlwell	Norfolk County	124	>30
Revolution Kimwell	Bristol County	124	10-30
River Terrace Rehab and Healthcare Center	Worcester County	82	>30
Rivercrest Long Term Care	Middlesex County	42	10-30
Royal Braintree Nursing and Rehab	Norfolk County	204	>30
1 to jai Draina oo Haroing ana Honab	145110IIX County	204	

		lotai	Number of
		Licensed	confirmed
Facility	County	Beds	cases ¹
Royal Cape Cod Nursing Center	Barnstable County	99	>30
Royal Meadow View Center	Middlesex County	113	>30
Royal Norwell Nursing and Rehabilitation	Plymouth County	86	10-30
Royal Nursing, LLC	Barnstable County	121	<10
Royal Wood Mill Center	Essex County	94	>30
Sachem Center for Health & Rehabilitation	Plymouth County	111	>30
Sacred Heart Nursing Home	Bristol County	217	>30
Sancta Maria Nursing Facility	Middlesex County	141	>30
Sarah Brayton Nursing Center	Bristol County	183	<10
Saugus Rehab and Nursing	Essex County	80	<10
Serenity Hill Nursing Home	Norfolk County	44	10-30
Seven Hills At Groton	Middlesex County	83	<10
Sherrill House	Suffolk County	196	>30
Shrewsbury Nursing & Rehab Center	Worcester County	99	10-30
Soldiers' Home Chelsea	Suffolk County	88	>30
Soldiers' Home in Holyoke	Hampden County	247	>30
South Dennis Healthcare Center	Barnstable County	128	10-30
South Shore Rehabilitation	Plymouth County	96	>30
Southeast Health Care Center	Bristol County	171	>30
Southpointe Rehab Center	Bristol County	152	>30
Southwood at Norwell Nursing	Plymouth County	142	10-30
Spaulding Nursing & Therapy Center - Brighton	Suffolk County	123	10-30
St. Camillus Health Center	Worcester County	123	<10
St. Joseph Rehabilitation and Nursing	Suffolk County	123	>30
St. Joseph's Manor	Plymouth County	118	>30
St. Mary Health Care Center	Worcester County	172	>30
St. Patrick's Manor	Middlesex County	333	>30
Sterling Village	Worcester County	143	10-30
Stone Rehabilitation & Senior Living	Middlesex County	82	>30
Stonehedge Rehab	Suffolk County	79	>30

Source: MAVEN

Number of

^{1.} Staff and residents



Nursing Homes, Rest Homes, and Skilled Nursing Facilities With 2+ Known COVID Cases (5/5)

Total Number of

		iotai	itallibei o
		Licensed	confirmed
Facility	County	Beds	cases ¹
Sudbury Pine Extended Care	Middlesex County	92	<10
Sunny Acres Nursing and Rehab	Middlesex County	93	10-30
Sutton Hill Center	Essex County	142	10-30
The Boston Home	Suffolk County	96	<10
The Brentwood Rehabilitation and Healthcare Center	Essex County	159	>30
The Ellis Nursing and Rehabilitation Center	Norfolk County	191	>30
The German Center for Extended Care	Suffolk County	31	>30
The Guardian Center	Plymouth County	123	>30
The Highlands	Worcester County	168	>30
The Meadows	Essex County	60	<10
The Meadows of Central Massachusetts	Worcester County	135	>30
The Newton Wellesley Center for Alzheimers Care	Norfolk County	110	>30
The Pavilion	Barnstable County	82	<10
Timberlyn Heights	Berkshire County	71	<10
Timothy Daniels House	Middlesex County	40	<10
Town & Country Health Care Center	Middlesex County	80	10-30
Tremont Rehabilitation	Plymouth County	104	>30
Twin Oaks Rehab	Essex County	101	>30
VA Brockton Hospital (subacute rehab and nursing center)	Plymouth County	36	10-30
Vero Health and Rehab of Hampden	Hampden County	100	<10
Vero Health and Rehab of Wilbraham	Hampden County	135	>30
Wachusett Manor	Worcester County	96	>30
Wakefield Center	Middlesex County	149	>30
Walpole Healthcare Nursing Home	Norfolk County	90	>30
Watertown Health Center	Middlesex County	163	>30
Waterview Lodge	Middlesex County	103	10-30
Webster Manor Rehabilitation & Health Care Center	Worcester County	135	<10
Webster Park Rehabilitation & Healthcare Center	Plymouth County	110	>30
Wedgemere Healthcare	Bristol County	94	10-30
West Newton HealthCare	Middlesex County	123	10-30
4-ff			

		Total	Number of
Facility	County	Licensed Beds	confirmed cases ¹
West Revere Health Center	Suffolk County	119	10-30
West Roxbury Health and Rehab Center	Suffolk County	76	10-30
West Side House	Worcester County	91	<10
Westborough Healthcare	Worcester County	117	>30
Westford House	Middlesex County	123	>30
Williamstown Commons	Berkshire County	180	>30
Willow Manor	Middlesex County	90	<10
Winchester Nursing Center	Middlesex County	121	<10
Windsor Nursing & Retirement Home	Barnstable County	120	<10
Wingate at Chestnut HIII	Norfolk County	135	>30
Wingate at Harwich	Barnstable County	135	<10
Wingate at Haverhill	Essex County	146	>30
Wingate at Needham	Norfolk County	142	10-30
Wingate at Sharon	Norfolk County	66	<10
Wingate at Silver Lake	Plymouth County	164	<10
Wingate at Weston	Middlesex County	160	>30
Woburn Nursing Center, Inc.	Middlesex County	140	>30
Worcester Health Center	Worcester County	160	>30
Worcester Rehabilitation	Worcester County	160	>30

Source: MAVEN

Staff and residents



Assisted Living Residences With 2+ Known COVID

Cases (1/3)

Data collected as of 5/1/202	Maximum Capacity	Number of confirmed		
Facility	County		cases1	
Adelaide of Newton Centre	Middlesex County	61	<10	
All American Assisted Living at Hanson	Plymouth County	96	10-30	
All American Assisted Living at Raynham	Bristol County	112	<10	
All American Assisted Living at Wrentham	Norfolk County	122	10-30	
Allerton House at Harbor Park	Plymouth County	78	<10	
Allerton House at Proprietors Green	Plymouth County	110	<10	
Allerton House at The Village at Duxbury	Plymouth County	36	<10	
Armbrook Assisted Living	Hampden County	84	>30	
Artis Senior Living of Reading	Middlesex County	64	<10	
Atria Fairhaven	Bristol County	91	10-30	
Atria Longmeadow Place	Middlesex County	114	<10	
Atria Maplewood Place	Middlesex County	105	<10	
Atria Marina Place	Norfolk County	130	<10	
Atria Woodbriar Place	Barnstable County	149	<10	
Atrium at Faxon Woods	Norfolk County	60	10-30	
Atrium at Veronica Drive	Essex County	62	10-30	
Autumn Glen at Dartmouth	Bristol County	87	<10	
Avita of Needham	Norfolk County	70	<10	
Bayberry at Emerald Court	Middlesex County	119	<10	
Benchmark Senior Living at Clapboardtree	Norfolk County	115	10-30	
Benchmark Senior Living at Forge Hill	Norfolk County	109	<10	
Benchmark Senior Living at Robbins Brook	Middlesex County	89	<10	
Benchmark Senior Living at The Commons in Lincoln	Middlesex County	81	<10	
Benchmark Senior Living at Woburn	Middlesex County	97	10-30	
Bertram House of Swampscott	Essex County	70	<10	
Billerica Crossings	Middlesex County	78	<10	
Blaire House at Tewksbury Assisted Living	Middlesex County	35	<10	
Bridges by EPOCH at Hingham	Plymouth County	54	<10	
Bridges by EPOCH at Pembroke	Plymouth County	54	<10	
Bridges by EPOCH at Sudbury	Middlesex County	54	10-30	

		Maximum Capacity	Number of confirmed
Facility	County		cases ¹
Bridges by EPOCH at Westford	Middlesex County	56	10-30
Bridges by EPOCH at Westwood	Norfolk County	72	<10
Brigham House	Middlesex County	62	<10
Brightview Arlington	Middlesex County	93	<10
Brightview Concord River	Middlesex County	93	<10
Brightview Danvers	Essex County	84	10-30
Brightview of North Andover	Essex County	123	10-30
Broadview	Worcester County	63	10-30
Brookdale Attleboro	Bristol County	151	<10
Brookdale Cape Cod	Barnstable County	118	<10
Brookdale Cushing Park	Middlesex County	116	<10
Brookdale Quincy Bay	Norfolk County	150	<10
Cadbury Commons	Middlesex County	80	>30
Cape Cod Senior Residences at Pocasset	Barnstable County	60	10-30
Carmel Terrace	Middlesex County	76	<10
Carriage House at Lee's Farm	Middlesex County	63	10-30
Chestnut Knoll at Glenmeadow	Hampden County	34	<10
Chestnut Park at Cleveland Circle	Suffolk County	88	<10
Christopher Heights of Attleboro	Bristol County	81	<10
Christopher Heights of Belchertown	Hampshire County	95	<10
Christopher Heights of Worcester	Worcester County	80	10-30
Clifton Assisted Living Community	Bristol County	66	<10
Cohen Florence Levine Estates	Suffolk County	69	<10
Coleman House	Worcester County	22	<10
Compass on the Bay	Suffolk County	55	10-30
Concord Park	Middlesex County	86	<10
Connemara Senior Living Campello	Plymouth County	109	<10
Cornerstone at Canton	Norfolk County	92	10-30
Cornerstone at Milford	Worcester County	90	10-30
Country Club Heights	Middlesex County	107	10-30

^{1.} Staff and residents



Assisted Living Residences With 2+ Known COVID

Cases (2/3)

Data collected as of 5/1/2020 8	Maximum Capacity	Number of confirmed	
Facility	County		cases ¹
East Village Place	Hampden County	77	<10
Evans Park at Newton Corner	Middlesex County	115	<10
Florence & Chafetz Home for Specialized Care	Suffolk County	36	<10
Gery & Emil Eisenberg Residence	Worcester County	80	10-30
Goddard House	Norfolk County	119	10-30
Golden Pond Assisted Living	Middlesex County	173	10-30
Grove Manor Estates	Norfolk County	70	<10
Harriett and Ralph Kaplan Estates	Essex County	133	10-30
Haverhill Crossings	Essex County	109	<10
Hearthstone at Choate	Middlesex County	25	<10
Heights Crossing	Plymouth County	107	>30
Heritage at Framingham	Middlesex County	102	<10
Heritage Woods	Hampden County	1115	<10
Herrick House	Essex County	90	10-30
John Bertram House	Essex County	27	<10
Landmark at Monastery Heights	Hampden County	120	10-30
Landmark at Ocean View	Essex County	91	>30
Laurelwood at The Pinehills	Plymouth County	83	<10
Life Care Center of Stoneham	Middlesex County	18	<10
Loomis Lakeside at Reeds Landing	Hampden County	15	<10
Maplewood at Brewster	Barnstable County	153	<10
Maplewood at Weston	Middlesex County	130	<10
Marguerite's House	Essex County	106	<10
Mason Wright Assisted Living	Hampden County	99	>30
Methuen Village at Riverwalk Park	Essex County	95	10-30
Neville Place	Middlesex County	73	<10
New Horizons at Choate	Middlesex County	40	<10
NewBridge on the Charles	Norfolk County	94	<10
Notre Dame du Lac	Worcester County	166	>30
Orchard Hill	Middlesex County	80	<10

Facility	County	Maximum Capacity	Number of confirmed cases ¹
Orchard Valley of Wilbraham	Hampden County	66	<10
Plymouth Crossings	Plymouth County	70	10-30
Providence House	Suffolk County	139	10-30
Putnam Farm at Danvers	Essex County	84	>30
RiverCourt Residences	Middlesex County	66	<10
Robbie's Place	Middlesex County	22	<10
Rogerson House	Suffolk County	68	<10
Ruggles Assisted Living	Suffolk County	UNK	<10
Ruth's House	Hampden County	82	<10
Scandinavian Living Center	Middlesex County	40	10-30
Springhouse	Suffolk County	85	10-30
Stafford Hill Assisted Living	Plymouth County	89	10-30
Standish Village at Lower Mills	Suffolk County	108	>30
Stone Hill at Andover	Essex County	109	<10
Sunrise at Gardner Park	Essex County	62	<10
Sunrise of Arlington	Middlesex County	95	>30
Sunrise of Braintree	Norfolk County	79	10-30
Sunrise of Burlington	Middlesex County	126	10-30
Sunrise of Leominster	Worcester County	85	<10
Sunrise of Lynnfield	Essex County	94	10-30
Sunrise of Norwood	Norfolk County	88	10-30
Sunrise of Wayland	Middlesex County	74	10-30
Sunrise of Weston	Middlesex County	34	<10
Susan Bailis Assisted Living Community	Suffolk County	136	<10
The Arbors at Stoneham	Middlesex County	89	10-30
The Arbors at Stoughton	Norfolk County	91	>30
The Arbors at Taunton	Bristol County	87	>30
The Arbors at Westfield	Hampden County	90	10-30
The Branches of Framingham	Middlesex County	104	<10
The Branches of Marlboro	Middlesex County	104	<10

Staff and residents



Assisted Living Residences With 2+ Known COVID

Cases (3/3)

Data collected as of 5/1/2020	Maximum Capacity	Number of confirmed		
Facility	County		cases1	
The Branches of North Attleboro	Bristol County	104	<10	
The Falls at Cordingly Dam	Middlesex County	93	>30	
The Gables at Winchester	Middlesex County	141	<10	
The Inn at Silver Lake	Plymouth County	93	10-30	
The Linden at Danvers	Essex County	116	<10	
The Linden at Dedham	Norfolk County	113	<10	
The Parc at Harbor View Senior Living	Suffolk County	73	<10	
The Residence at Five Corners	Bristol County	90	<10	
The Residence at Pearl Street	Middlesex County	89	10-30	
The Residence at Vinnin Square	Essex County	88	<10	
The Rubin Home Assisted Living	Essex County	16	<10	
The Saab Residence	Middlesex County	62	<10	
The Woodlands Inn at Edgewood	Essex County	40	<10	
Traditions of Wayland	Middlesex County	81	10-30	
Village at Willow Crossings	Bristol County	118	>30	
Waltham Crossings	Middlesex County	112	>30	
Waterstone at Wellesley	Norfolk County	52	<10	
White Oak Cottages	Norfolk County	24	<10	
Whitney Place at Natick	Middlesex County	106	10-30	
Whitney Place at Northborough	Worcester County	83	<10	
Whitney Place at Northbridge	Worcester County	30	<10	
Whitney Place at Sharon	Norfolk County	91	<10	
Windrose at Weymouth	Norfolk County	53	10-30	
Windrose at Woburn	Middlesex County	33	10-30	
Windsor Place of Wilmington	Middlesex County	101	<10	
Wingate Residences at Boylston Place	Norfolk County	48	<10	
Wingate Residences at Haverhill	Essex County	69	10-30	
Wingate Residences at Needham	Norfolk County	101	>30	
Wood Haven Senior Living	Middlesex County	58	10-30	
Youville House Assisted Living Residence, Inc.	Middlesex County	143	<10	

		Maximum Capacity	Number of confirmed
Facility	County		cases1
Youville Place	Middlesex County	101	10-30
Zelma Lacey House	Suffolk County	83	<10

^{1.} Staff and residents



Daily nursing home, rest home, assisted living residence and EHS testing program

Mobile Testing Program Key Metrics

MA National
Guard on-site
testing of NH,
RH, and ALRs

EMS on-site

facilities¹

testing at EHS

	yesterday	Yesterday	(planned)
Daily facilities visited	10	25	25
Total facilities visited to date	453	478	503
Total unique facilities visited ¹	272	286	306
Daily tests completed	1,278	2,377	2,820
Total tests completed to date	22,119	24,496	27,316
Daily facilities visited	65	63	
Total facilities visited to date	947	1010	
Daily tests completed	1,418	703	
Total tests completed to date	11,766	12,469	

Day before

Today



PPE Distribution by Recipient Type and Geography

PPI	E Distr	ibution
Sur	mmary	-
By	Entity	Type

PPE Distribution

Summary – By Region

at 9:00am	N95s/KN95s	Masks	Gowns	Gloves	Ventilators	
Nursing home/Senior living	277,005	628,600	53,725	521,100	-	
Hospital	206,720	186,000	21,836	119,700	675	
Community health center	46,270	77,750	8,013	59,400	-	
Local Municipalities (e.g. Fire, Police, Public EMS)	214,884	298,291	127,232	1,108,650	-	
Public safety (30-day supply)	167,325	-	-	-	-	
EMS (Private)	30,240	24,300	1,668	34,000	-	
Local BOH	10,485	19,500	786	38,000	-	
State agency	46,636	172,384	32,175	1,476,880	-	
Other (e.g. home and pediatric care)	113,495	577,417	51,330	975,754	-	
Total distributions	1,113,060	1,984,242	296,765	4,333,484	675	
Southeastern Massachusetts	255,270	436,935	71,742	759,720	79	
Metro West	242,932	393,862	52,170	396,280	136	
Western Massachusetts	182,115	331,842	51,448	339,430	60	
Central Massachusetts	157,800	276,767	43,838	472,050	79	
Metro Boston	107,771	138,300	23,236	525,092	204	
Northeastern Massachusetts	124,876	240,448	23,984	389,532	117	
State agency	42,296	166,088	30,347	1,451,380	-	
Total distributions	1,113,060	1,984,242	296,765	4,333,484	675	

Cumulative PPE distribution as of May 1, 2020



PPE Distribution by Recipient Type and Geography

Region	Entity	N95s/KN95s	Masks	Gowns	Gloves	Ventilators	Region	Entity	N95s/KN95s	Masks	Gowns	Gloves	Ventilators
Massachusetts	Nursing home/Senior living	277,005	628,600	53,725	521,100	-	Central	Nursing home/Senior living	36,340	101,000	5,229	82,400	-
	Hospital	206,720	186,000	21,836	119,700	675	Massachusetts	Hospital	23,120	11,600	1,266	2,200	79
	Community health center	46,270	77,750	8,013	59,400	-	Maddadiiaddtta	Community health center	8,420	20,100	1,158	12,000	
	Local municilapities ¹	214,884	298,291	127,232	1,108,650	-		Local municilapities ¹	50,775	43,884	26,539	203,950	_
	Public safety (30 day supply)	167,325	-	-	-	-		Public safety (30 day supply)	14,450	-	-	-	-
	EMS (Private)	30,240	24,300	1,668	34,000	-		EMS (Private)	3,800	1,300	180	5,000	-
	Local BOH	10,485	19,500	786	38,000	-		Local BOH	1,340	3,000	90	8,000	-
	State agency	46,636	172,384	32,175	1,476,880	-		State agency	-	2,300	-	400	-
	Other (e.g. home and pediatric care)	113,495	577,417	51,330	975,754	-		Other (e.g. home and pediatric care)	19,555	93,583	9,376	158,100	-
	Total	1,113,060	1,984,242	296,765	4,333,484	675		Total	157,800	276,767	43,838	472,050	79
Southeastern	Nursing home/Senior living	74,180	134,900	17,812	173,600	-	Metro Boston	Nursing home/Senior living	17,370	48,950	2,766	29,900	-
Massachusetts	Hospital	51,200	42,400	7,770	47,000	79	'9	Hospital	31,950	22,300	2,580	60,500	204
	Community health center	9,030	15,200	285	8,400	-		Community health center	9,640	14,700	3,030	17,000	-
	Local municilapities ¹	47,263	63,005	30,202	193,720	-		Local municilapities ¹	23,706	17,200	11,150	259,120	-
	Public safety (30 day supply)	37,800	-	-	-	-		Public safety (30 day supply)	6,455	-	-	-	-
	EMS (Private)	3,360	2,600	186	8,000	-		EMS (Private)	5,000	-	-	-	-
	Local BOH	320	2,000	96	6,000	-		Local BOH	3,720	1,000	300	6,000	-
	State agency	1,720	1,400	280	3,800	-	<u>-</u>	State agency	1,200	1,000	108	16,800	-
	Other (e.g. home and pediatric care)	30,397	175,430	15,111	319,200	-		Other (e.g. home and pediatric care)	8,730	33,150	3,302	135,772	-
	Total	255,270	436,935	71,742	759,720	79		Total	107,771	138,300	23,236	525,092	204
Metro West	Nursing home/Senior living	133,500	11,680	86,200	-	0	Northeastern	Nursing home/Senior living	34,605	93,900	6,766		
	Hospital	43,720	27,400	4,374	2,000	136	Massachusetts	Hospital	24,570	30,800	1,842		117
	Community health center	12,140	14,350	2,154	6,000			Community health center	1,680	3,300	396		
	Local municilapities ¹	39,186	66,402	22,128	126,180			Local municilapities ¹	17,186	37,158	10,931	195,000	<u>-</u>
	Public safety (30 day supply)	42,785	-	-	-			Public safety (30 day supply)	32,820	-	-		
	EMS (Private)	7,520	8,600	240	-			EMS (Private)	1,520	4,900	120		
	Local BOH	1,320	9,500	-	6,000			Local BOH	1,600	2,000	-	7,000	
	State agency	1,420	1,800	1,390	7,500	-		State agency	-	-	-	-	-
	Other (e.g. home and pediatric care)	27,431	132,310	10,204	162,400			Other (e.g. home and pediatric care)	10,895	68,390	3,929		
	Total	242,932	393,862	52,170	396,280	136		Total	124,876	240,448	23,984	389,532	117
Western	Nursing home/Senior living	47,100	116,350	9,472	75,200	-	State agency	Nursing home/Senior living	-	-	-	-	
Massachusetts	Hospital	32,160	51,500	4,004	-	60		Hospital	-	-	-	-	
	Community health center	5,360	10,100	990	11,000	-		Community health center	-	-	-	-	-
	Local municilapities ¹	36,768	70,642	26,282	130,680	-		Local municilapities ¹	-	-	-	-	-
	Public safety (30 day supply)	33,015	-	-	-	-		Public safety (30 day supply)	-	-	-	-	-
	EMS (Private)	9,040	6,900		16,000	<u>-</u>		EMS (Private)	-	-	-	-	
	Local BOH	2,185	2,000	300	5,000	-		Local BOH	-	-	-	-	
	State agency	-	-	50	200	<u>-</u>		State agency	42,296	165,884	30,347	1,448,180	-
	Other (e.g. home and pediatric care)	16,487	74,350	9,408	101,350	-		Other (e.g. home and pediatric care)	-	204		3,200	
	Total	182,115	331,842	51,448	339,430	60		Total	42,296	166,088	30,347	1,451,380	- 29