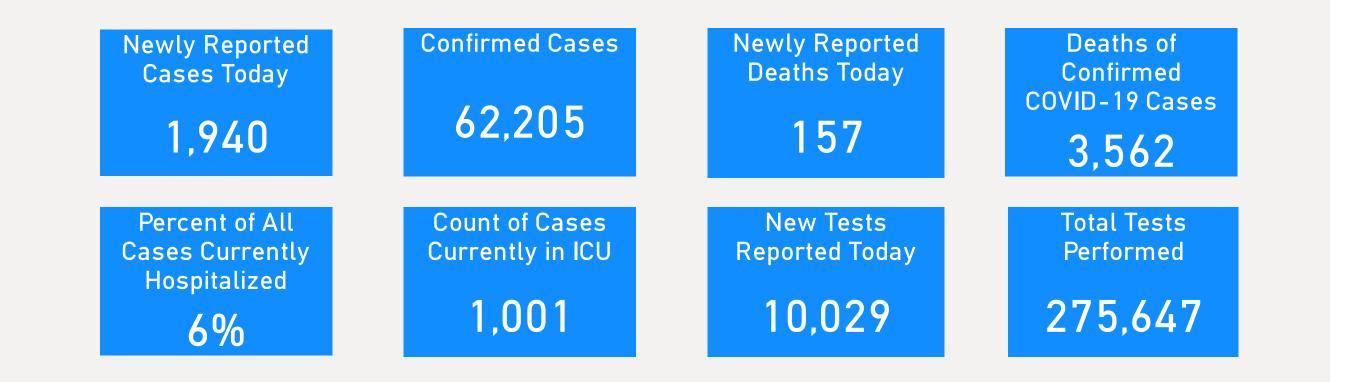


Massachusetts Department of Public Health COVID-19 Dashboard - Thursday, April 30, 2020 **Overview**

This COVID-19 dashboard presents data in an easy to interpret way and enhances the information provided in the previous daily reports with trends and situational insights into the epidemic. While this dashboard includes the same information from the daily reports, it presents new visuals of data and displays trends over time.



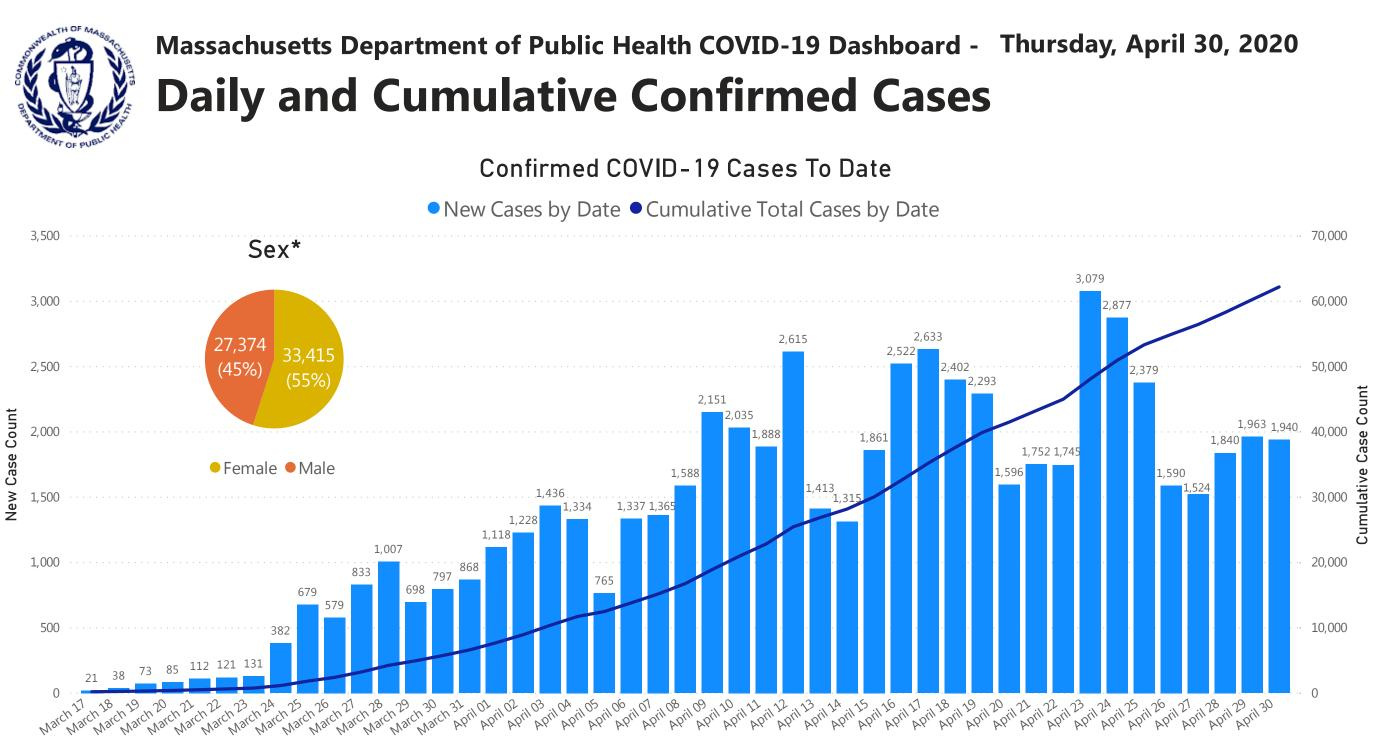
Data Sources: COVID-19 Data provided by the Bureau of Infectious Disease and Laboratory Sciences, the Registry of Vital Records and Statistics, and MDPH survey of hospitals (hospital survey data are self-reported); Tables and Figures created by the Office of Population Health.

Note: all data are cumulative and current as of 10:00am on the date at the top of the page for all statistics except current hospitalizations/hospitalization trends, which are current as of 12:00pm.



Massachusetts Department of Public Health COVID-19 Dashboard - Thursday, April 30, 2020 Table of Contents

Daily and Cumulative Confirmed Cases	Page 3
Daily and Cumulative Confirmed Cases Testing by Date	Page 4
Cases and Case Growth by County	Page 5
Prevalence by County	Page 6
Daily and Cumulative COVID-19 Hospitalizations	
Daily and Cumulative Deaths	Page 8
Cases and Case Rate by Age Group	Page 9
Hospitalizations & Hospitalization Rate by Age Group	Page 10
Deaths and Death Rate by Age Group	Page 11
Deaths and Death Rate by County	Page 12
Deaths by Sex, Previous Hospitalization, & Underlying Conditions	Page 13
Cases, Hospitalizations, & Deaths by Race/Ethnicity	
COVID-19 Cases in Long-Term Care (LTC) Facilities	Page 15
COVID-19 Cases in Long-Term Care (LTC) Facilities Total Hospital Capacity by Region COVID Patient Census by Hospital	Page 16
COVID Patient Census by Hospital	Page 17
Nursing Homes, Rest Homes, and Skilled Nursing Facilities with 2+ Known COVID Cases	
Assisted Living Residences with 2+ Known COVID Cases	Page 24
Daily Nursing Home, Rest Home, and Assisted Living Residence Testing Program	
PPE Distribution by Recipient Type and Geography	



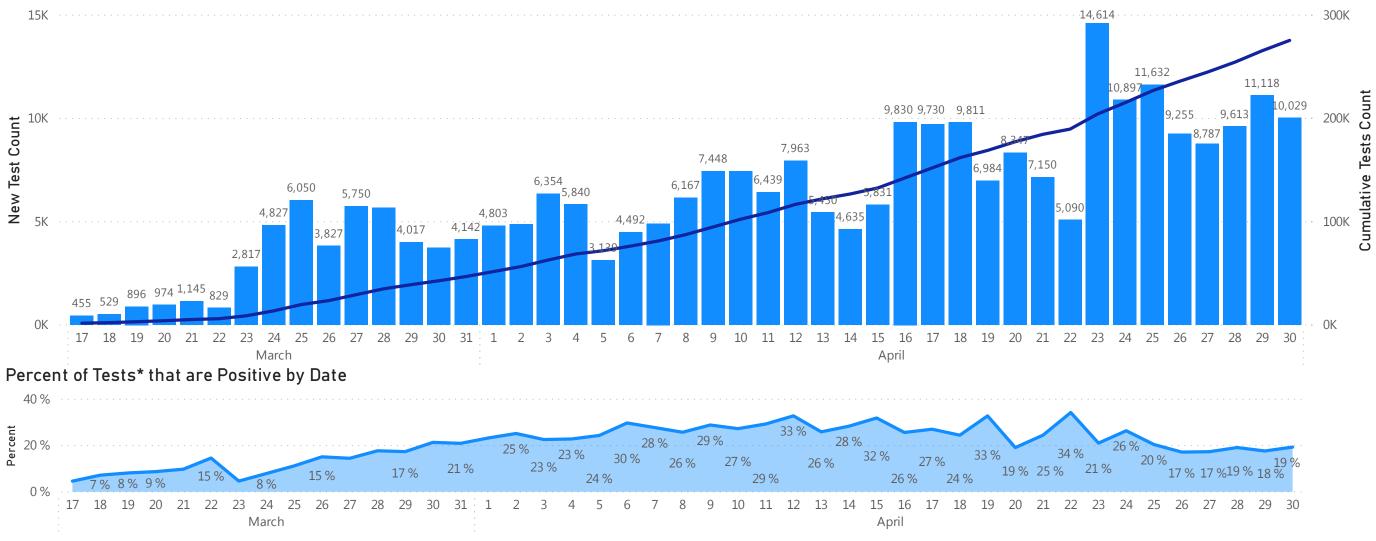
Data Sources: COVID-19 Data provided by the Bureau of Infectious Disease and Laboratory Sciences; Tables and Figures created by the Office of Population Health. Note: all data are cumulative and current as of 10:00am on the date at the top of the page; *Excludes unknown values

A DATE OF PUBLIC H

Massachusetts Department of Public Health COVID-19 Dashboard - Thursday, April 30, 2020 **Testing by Date**

Number of Tests* Performed by Date

● New Tests Performed by Date ● Cumulative Tests Performed by Date

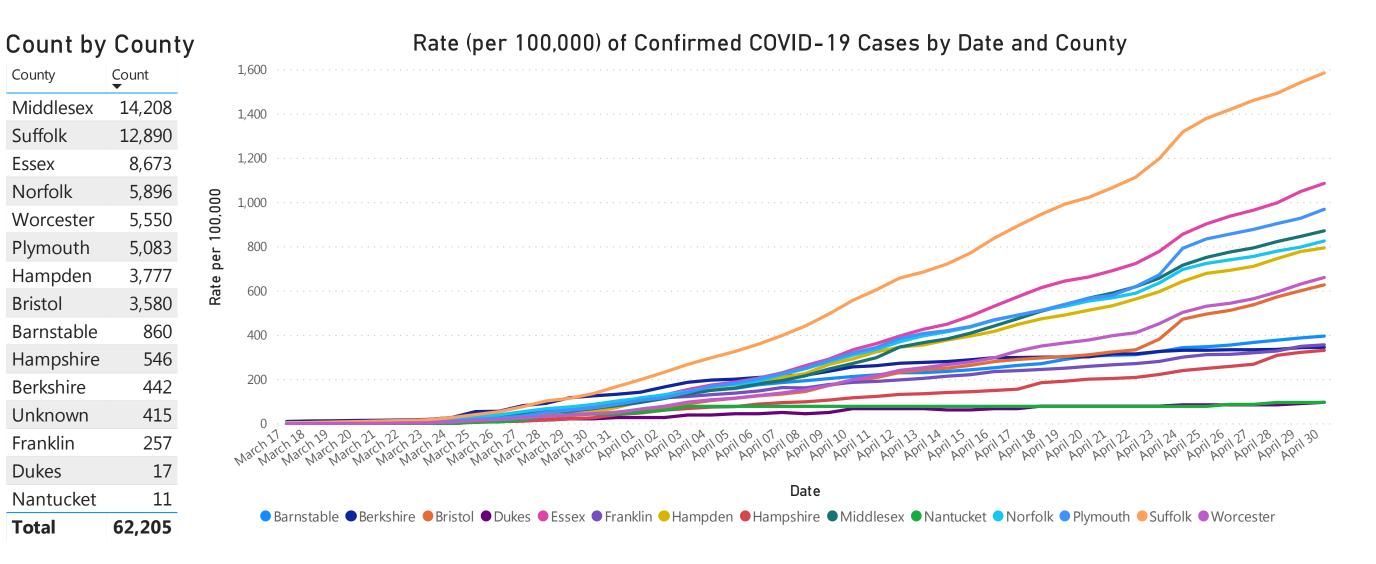


Data Sources: COVID-19 Data provided by the Bureau of Infectious Disease and Laboratory Sciences; Tables and Figures created by the Office of Population Health. Note: all data are cumulative and current as of 10:00am on the date at the top of the page; *The on-site mobile testing (nursing homes, assisted living residence, etc.) program launched as a pilot on 3/31, increasing daily capacity throughout the first week of April, and began testing at full facilities on April 9th.



Massachusetts Department of Public Health COVID-19 Dashboard - Thursday, April 30, 2020

Cases and Case Growth by County

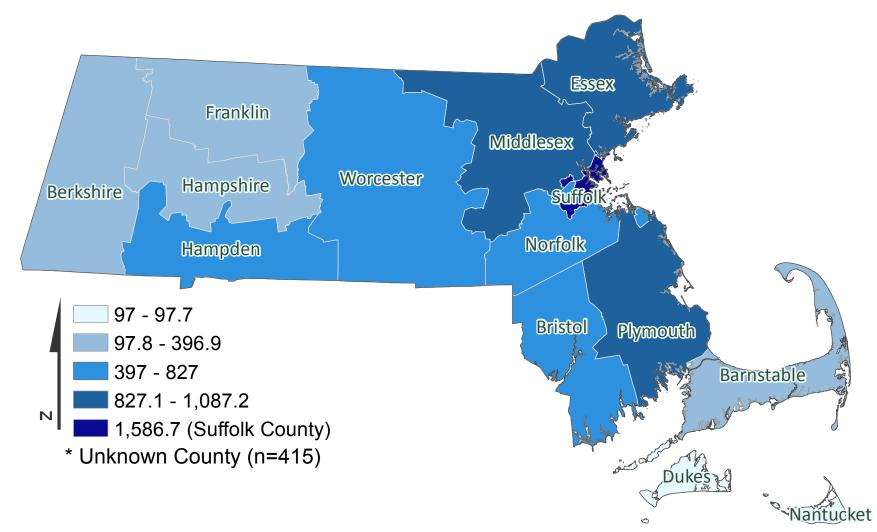


Data Sources: COVID-19 Data provided by the Bureau of Infectious Disease and Laboratory Sciences; County Population Estimates 2011-2018: Small Area Population Estimates 2011-2020, version 2018, Massachusetts Department of Public Health, Bureau of Environmental Health; Tables and Figures created by the Office of Population Health. Note: all data are cumulative and current as of 10:00am on the date at the top of the page.



Massachusetts Department of Public Health COVID-19 Dashboard - Thursday, April 30, 2020 Prevalence by County

Rate (per 100,000) of Confirmed COVID-19 Cases by County (n=62,205)*



Data Sources: COVID-19 Data provided by the Bureau of Infectious Disease and Laboratory Sciences; Map created by the Office of Population Health; County Population Estimates 2011-2018: Small Area Population Estimates 2011-2020, version 2018, Massachusetts Department of Public Health, Bureau of Environmental Health; Note: All data are cumulative and current as of 10:00 am on the date at the top of the page.

6



Massachusetts Department of Public Health COVID-19 Dashboard - Thursday, April 30, 2020 Daily and Cumulative COVID-19 Hospitalizations

New Hospitalizations by Date 4,000 1000 931 3,726 3,756 3,890 3,851 3,847 3,879 3,892 3,875 3,856 3,616 3,637 3,872 3,728 3,500 800 COVID-19 Cases Count New Hospitalizations Count Currently 3,000 600 Hospitalized **Total Hospitalizations** 2,435 2,507 2, 3.803 2,500 262 2,000 183 1,632 1,677 200 133 131 89 61 1,500 32 38 0 1,370 -4 -17 -19 -28 1,000 April 0405 10 11 12 13 14 15 16 17 18 19 20 21 22 23 27 28 29 Date

Patients Reported as Hospitalized* with COVID-19 by Date

Data Sources: COVID-19 Data provided by the Bureau of Infectious Disease and Laboratory Sciences and MDPH survey of hospitals (hospital survey data are self-reported); Tables and Figures created by the Office of Population Health.

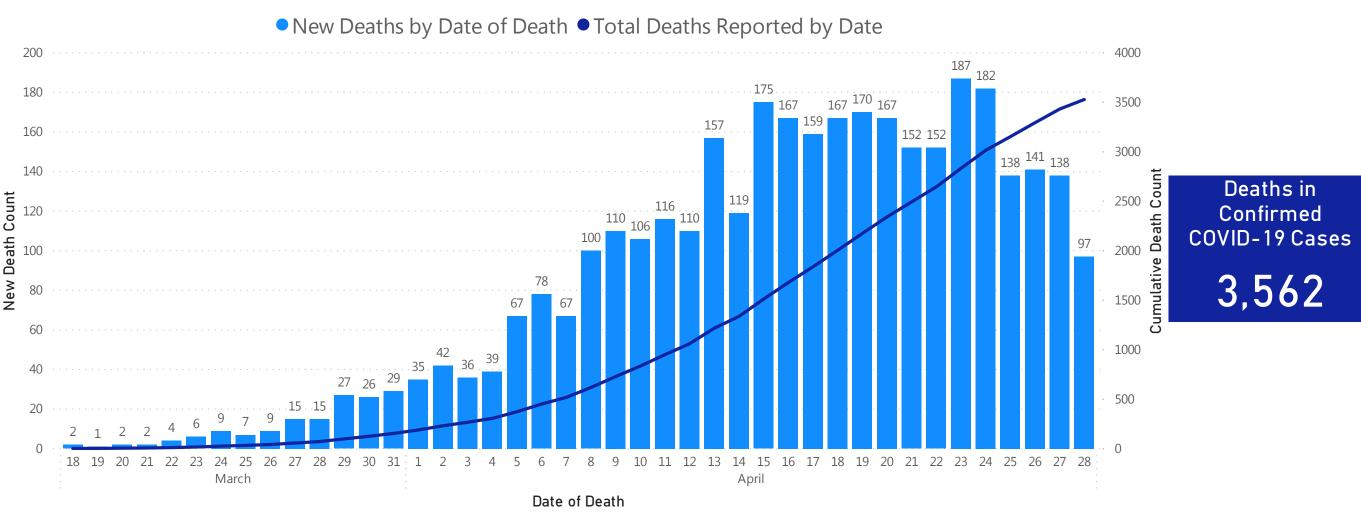
Notes: data are current as of 12:00pm on the date at the top of the page; *prior to 4/13 only confirmed cases were included in the hospitalization count data (light blue bars); starting 4/13 both confirmed and suspected cases are included (dark blue bars) 7



Massachusetts Department of Public Health COVID-19 Dashboard - Thursday, April 30, 2020

Daily and Cumulative Deaths

Deaths* in Confirmed COVID-19 Cases by Date of Death

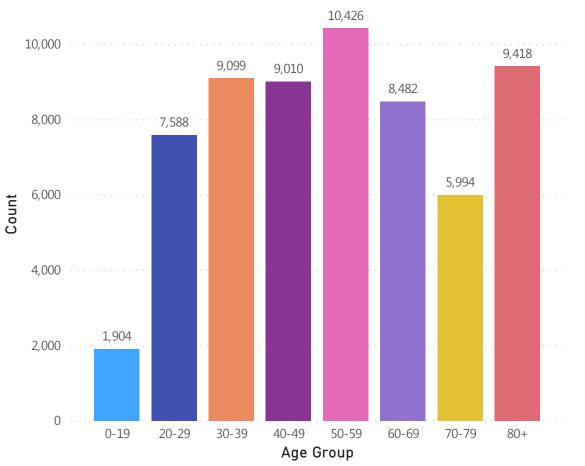


Data Sources: COVID-19 Data provided by the Bureau of Infectious Disease and Laboratory Sciences and the Registry of Vital Records and Statistics; Tables and Figures created by the Office of Population Health Note: all data are cumulative and current as of 10:00am on the date at the top of the page; *Counts on the trend chart do not match total number of deaths reported, as there is a several day lag in reporting by date of death.



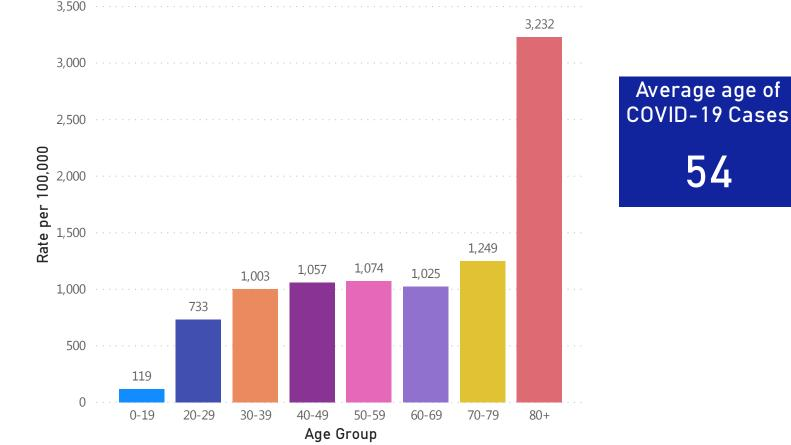
Massachusetts Department of Public Health COVID-19 Dashboard - Thursday, April 30, 2020

Cases and Case Rate by Age Group



Confirmed COVID-19 Cases by Age Group

Rate (per 100,000) of Confirmed COVID-19 Cases by Age Group



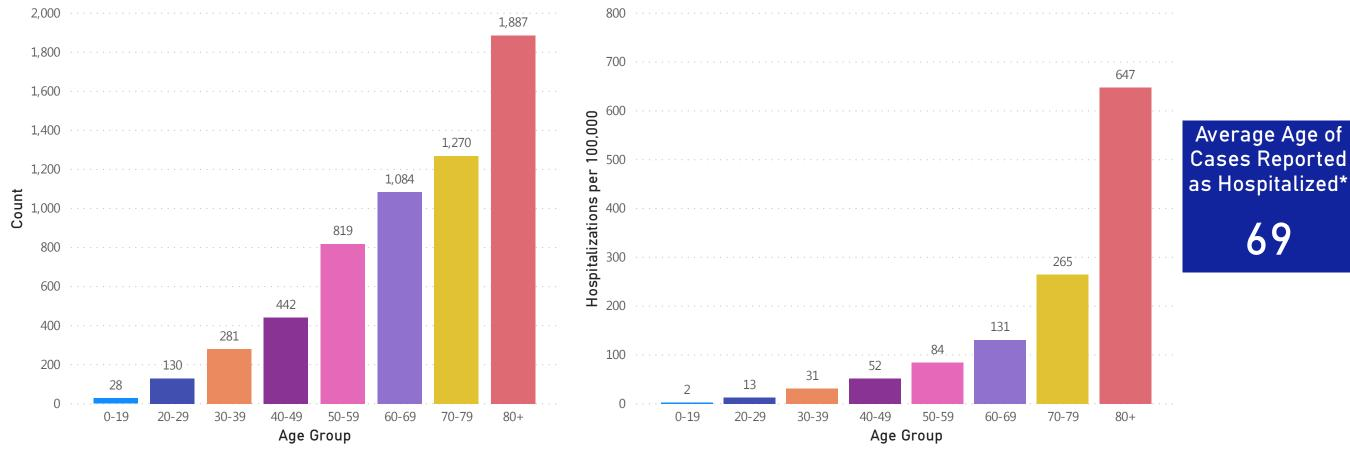
Data Sources: COVID-19 Data provided by the Bureau of Infectious Disease and Laboratory Sciences, Population Estimates 2011-2018: Small Area Population Estimates 2011-2020, version 2018; Tables and Figures created by the Office of Population Health.

Note: all data are cumulative and current as of 10:00am on the date at the top of the page



Massachusetts Department of Public Health COVID-19 Dashboard - Thursday, April 30, 2020 Hospitalizations & Hospitalization Rate by Age Group

Confirmed COVID-19 Cases Reported as Hospitalized* by Age Group Rate (per 100,000) of Confirmed COVID-19 Cases Reported as Hospitalized* by Age Group

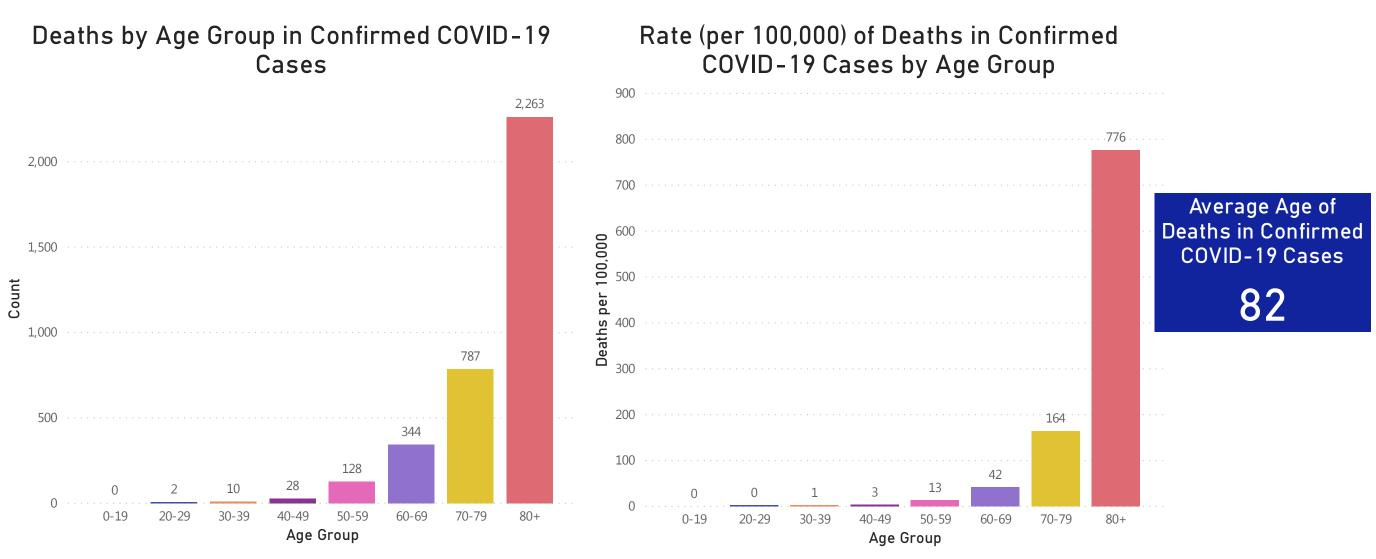


Data Sources: COVID-19 Data provided by the Bureau of Infectious Disease and Laboratory Sciences; Population Estimates 2011-2018: Small Area Population Estimates 2011-2020, version 2018; ; Tables and Figures created by the Office of Population Health.

Notes: all data are cumulative and current as of 10:00am on the date at the top of the page; *Hospitalization refers to status at any point in time, not necessarily the current status of the patient, demographic data on hospitalized patients collected retrospectively; analysis does not include all hospitalized patients and may not add up to data totals from hospital surveys



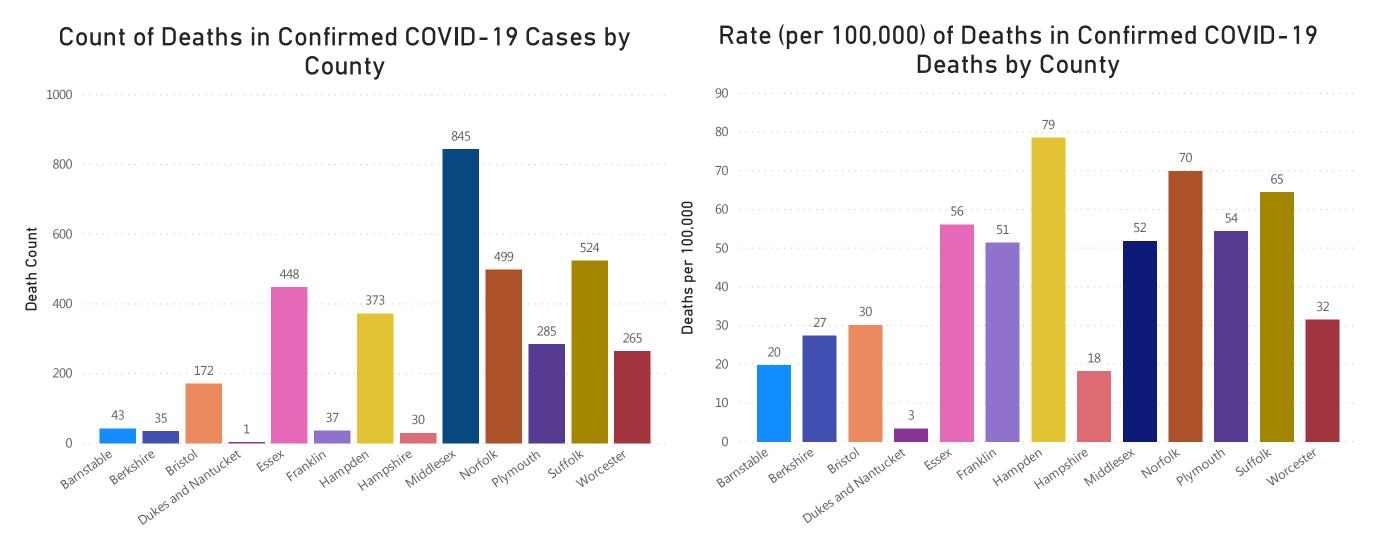
Massachusetts Department of Public Health COVID-19 Dashboard - Thursday, April 30, 2020 Deaths and Death Rate by Age Group



Data Sources: COVID-19 Data provided by the Bureau of Infectious Disease and Laboratory Sciences and the Registry of Vital Records and Statistics; Population Estimates 2011-2018: Small Area Population Estimates 2011-2018; Tables and Figures created by the Office of Population Health. Note: all data are cumulative and current as of 10:00am on the date at the top of the page



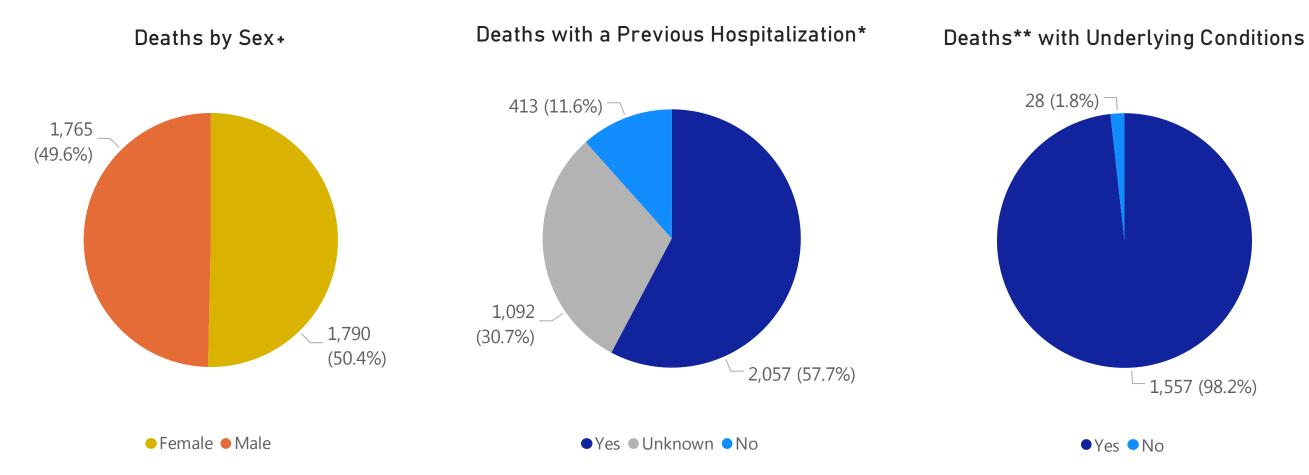
Massachusetts Department of Public Health COVID-19 Dashboard - Thursday, April 30, 2020 Deaths and Death Rate by County



Data Sources: COVID-19 Data provided by the Bureau of Infectious Disease and Laboratory Sciences; County Population Estimates 2011-2018: Small Area Population Estimates 2011-2020, version 2018, Massachusetts Department of Public Health, Bureau of Environmental Health; Tables and Figures created by the Office of Population Health. Note: all data are cumulative and current as of 10:00am on the date at the top of the page



Massachusetts Department of Public Health COVID-19 Dashboard - Thursday, April 30, 2020 Deaths by Sex, Previous Hospitalization, & Underlying Conditions



Data Sources: COVID-19 Data provided by the Bureau of Infectious Disease and Laboratory Sciences and the Registry of Vital Records and Statistics; Demographic data on hospitalized patients collected retrospectively; analysis does not include all hospitalized patients and may not add up to data totals from hospital survey; Tables and Figures created by the Office of Population Health. Note: all data are cumulative and current as of 10:00am on the date at the top of the page; *Hospitalized at any point in time, not necessarily the current status; **Only includes data from deaths following completed investigation, figures are updates as additional investigations are completed; + Excludes unknown values



Massachusetts Department of Public Health COVID-19 Dashboard - Thursday, April 30, 2020 Cases, Hospitalizations, & Deaths by Race/Ethnicity

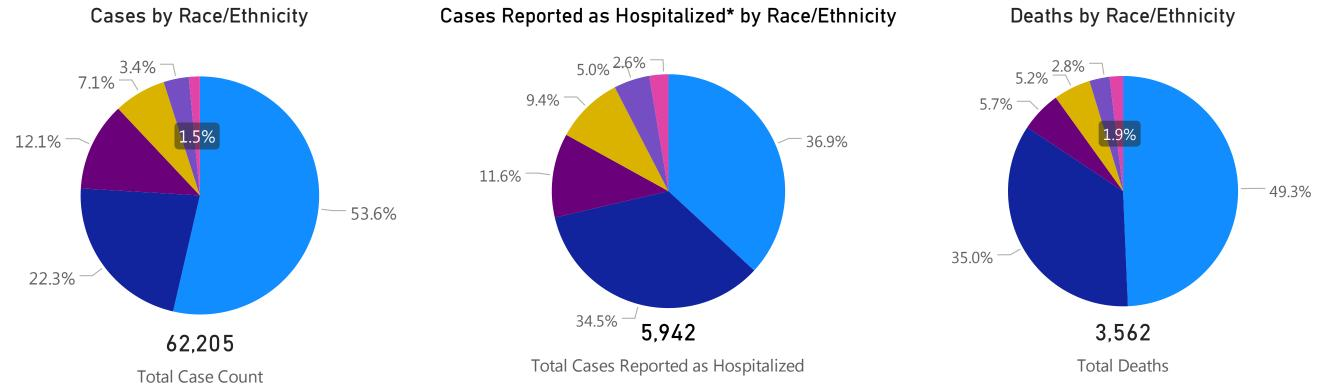
The following caveats apply to these data:

1. Information on race and ethnicity is collected and reported by laboratories, healthcare providers and local boards of health and may or may not reflect self-report by the individual case.

2. If no information is provided by any reporter on a case's race or ethnicity, DPH classifies it as missing.

3. A classification of unknown indicates the reporter did not know the race and ethnicity of the individual, the individual refused to provide information, or that the originating system does not capture the information. 4. Other indicates multiple races or that the originating system does not capture the information.

Note: COVID-19 testing is currently conducted by dozens of private labs, hospitals, and other partners and the Department of Public Health is working with these organizations and to improve data reporting by race and ethnicity, to better understand where, and on whom, the burden of illness is falling so the Commonwealth can respond more effectively. On 4/8, the Commissioner of Public Health issued an Order related to collecting complete demographic information for all confirmed and suspected COVID-19 patients.



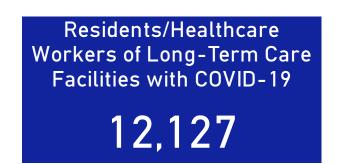
● Hispanic ● Non-Hispanic Asian ● Non-Hispanic Black/African American ● Non-Hispanic Other ● Non-Hispanic White ● Unknown/Missing

Data Sources: COVID-19 Data provided by the Bureau of Infectious Disease and Laboratory Sciences and the Registry of Vital Records and Statistics; Demographic data on hospitalized patients collected retrospectively; analysis does not include all hospitalized patients and may not add up to data totals from hospital survey; Tables and Figures created by the Office of Population Health.

Note: all data are cumulative and current as of 10:00am on the date at the top of the page; *Hospitalization refers to status at any point in time, not necessarily the current status of the patient/demographic data on hospitalized patients collected retrospectively; analysis does not include all hospitalized patients and may not add up to data totals from hospital surveys



Massachusetts Department of Public Health COVID-19 Dashboard - Thursday, April 30, 2020 COVID-19 Cases in Long-Term Care (LTC) Facilities



Long-Term Care Facilities Reporting At Least One Case of COVID-19

318

COVID-19 Deaths Reported in Long-Term Care Facilities

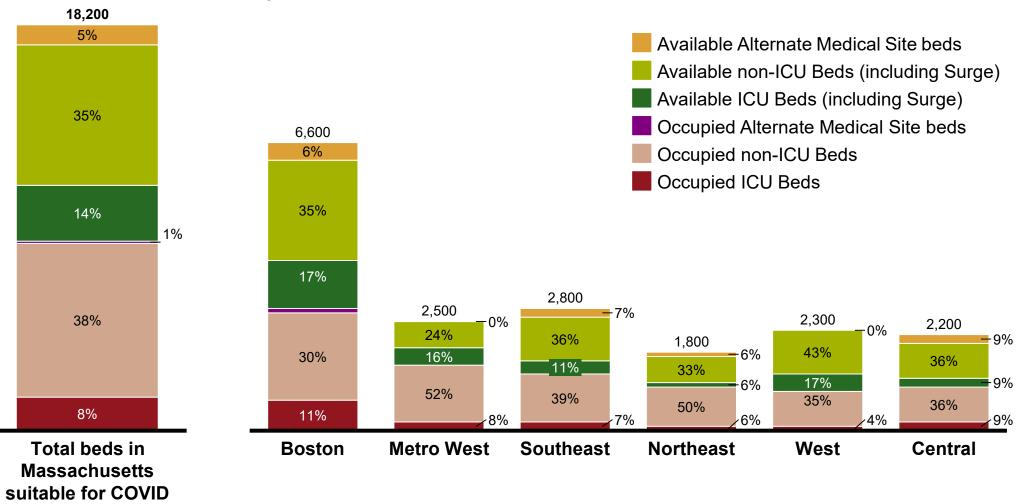
2,101

Data Sources: COVID-19 Data provided by the Bureau of Infectious Disease and Laboratory Sciences and the Registry of Vital Records and Statistics; Tables and Figures created by the Office of Population Health Note: all data are cumulative and current as of 10:00am on the date at the top of the page



Massachusetts Department of Public Health COVID-19 Dashboard – Thursday, April 30, 2020 Total Hospital Capacity by Region

Data collected as of 4/29/2020 5:00pm



Occupancy/ availability as reported by hospitals to DPH.

Regions shown represent EOHHS Regions. Note that total bed estimates may change day-to-day due to hospitals updating surge planning. This data includes 4,900 unstaffed surge beds.



Massachusetts Department of Public Health COVID-19 Dashboard – Thursday, April 30, 2020 COVID Patient Census by Hospital (1/2)

Data collected as of 4/29/2020 5:00pm

		Hospitalized Total COVID	
	Hospital county	patients - suspected and	Hospitalized COVID Patients in
Hospital Name	and zip code	confirmed (including ICU)	ICU - suspected and confirmed
Addison Gilbert Hospital	Essex - 01930	0	0
Anna Jaques Hospital	Essex - 01950	28	2
Athol Memorial Hospital	Worcester - 01331	0	0
Baystate Franklin Medical Center	Franklin - 01301	4	0
Baystate Medical Center	Hampden - 01199	95	15
Baystate Noble Hospital	Hampden - 01085	3	0
Baystate Wing Hospital	Hampden - 01069	4	0
Berkshire Medical Center	Berkshire - 01201	8	5
Beth Israel Deaconess Hospital - Milton	Norfolk - 02186	43	10
Beth Israel Deaconess Hospital - Needham	Norfolk - 02492	26	3
Beth Israel Deaconess Hospital - Plymouth	Plymouth - 02360	49	7
Beth Israel Deaconess Medical Center	Suffolk - 02215	261	96
Beverly Hospital	Essex - 01915	103	8
Boston Childrens Hospital	Suffolk - 02115	13	4
Boston Medical Center	Suffolk - 02118	245	60
Brigham and Womens - Faulkner	Suffolk - 02130	68	8
Brigham and Womens Hospital	Suffolk - 02115	178	77
Brockton Hospital	Plymouth - 02302	74	12
Cambridge Hospital	Middlesex - 02139	73	18
Cape Cod Hospital	Barnstable - 02601	17	4
Carney Hospital	Suffolk - 02124	59	15
Clinton Hospital	Worcester-01510	2	0
Cooley Dickinson Hospital	Hampshire - 01060	22	6
Emerson Hospital	Middlesex - 01742	41	6
Fairview Hospital	Berkshire - 01230	3	0
Falmouth Hospital	Barnstable - 02540	8	3
Good Samaritan Medical Center	Plymouth - 02301	111	14
Harrington Hospital	Worcester - 01550	13	3
Health Alliance-Leominster	Worcester - 01453	23	4
Heywood Hospital	Worcester - 01440	11	1
Holy Family Hospital	Essex - 01844	54	20
Holyoke Hospital	Hampden - 01040	35	7
Lahey Hospital Burlington	Middlesex - 01805	147	56

Occupancy/ availability as reported by hospitals to DPH. The following hospitals were contacted to validate data: Berkshire Medical Center, Mercy Medical Center. Data reflects corrected updates where possible.



Massachusetts Department of Public Health COVID-19 Dashboard – Thursday, April 30, 2020 COVID Patient Census by Hospital (2/2)

Data collected as of 4/29/2020 5:00pm

Hospital Name and zip code confirmed (including ICU) ICU - suspected and confirmed Lakey Hospital Peabody Essex - 01960 0 0 Lawrence General Hospital Essex - 01841 64 17 Lowell General Hospital Middlesex - 01854 76 28 Marihos/invegard Hospital Dukes - 02557 0 0 Marabas Vineyard Hospital Dukes - 02176 55 9 Mercy Medical Center Hampden - 01104 38 8 Merry Medical Center F Hampden - 01104 38 8 MetroWest Medical Center Framingham Middlesex - 0172 58 22 MetroWest Medical Center Autick Middlesex - 01757 47 9 Morton Hospital Bristol - 02780 82 19 Mourt Auburn Hospital Middlesex - 01737 47 9 Morton Hospital Middlesex - 0172 58 22 Martos Viney Medical Center Middlesex - 01757 47 9 Morton Hospital Middlesex - 01757 47 9 <td< th=""><th></th><th></th><th>Hospitalized Total COVID</th><th></th></td<>			Hospitalized Total COVID	
Lahey Hospital Peabody Essex - 01960 0 Lawrence General Hospital Essex - 01841 64 17 Lowell General Hospital Middlesex - 01854 76 28 Marlborough Hospital Middlesex - 01854 76 28 Marlborough Hospital Dukes - 02557 0 0 Massachusetts General Hospital Suffik - 02114 417 139 Merrose Wakefield Hospital Suffik - 02176 55 9 Merrimack Valley Hospital Essex - 01830 0 0 Metrimack Valley Hospital Essex - 01702 58 22 MetroWest Medical Center Framingham Middlesex - 01702 58 22 MetroWest Medical Center Natick Middlesex - 01757 47 9 Morton Hospital Bristol - 02780 82 19 Mourt Auburn Hospital Naticket - 02554 0 0 Nastoket Cottage Hospital Naticket - 02554 0 0 New England Bapital Hospital Nofolk - 02120 1 0 Newton-Weilesley Hospital		Hospital county	patients - suspected and	Hospitalized COVID Patients in
Lawrence General Hospital Essex - 01841 64 17 Lowell General Hospital Middlesex - 01854 76 28 Marlborough Hospital Middlesex - 01752 20 10 Marthas Vineyard Hospital Dukes - 02557 0 0 Marthas Vineyard Hospital Suffolk - 02114 417 139 Melrose Wakefield Hospital Middlesex - 02176 55 9 Mercy Medical Center Hampden - 01104 38 8 Merrimack Valley Hospital Essex - 01830 0 0 MetroWest Medical Center Framingham Middlesex - 01702 58 22 MetroWest Medical Center Natick Middlesex - 01757 47 9 Mortn Auburn Hospital Bristol - 02780 82 19 Mount Auburn Hospital Middlesex - 02138 75 15 Nantucket Cottage Hospital Nantucket - 02554 0 0 New England Baptist Hospital Middlesex - 01432 0 0 Newton-Wellesley Hospital Suffolk - 02120 1 0 <t< th=""><th>Hospital Name</th><th>and zip code</th><th>confirmed (including ICU)</th><th>ICU - suspected and confirmed</th></t<>	Hospital Name	and zip code	confirmed (including ICU)	ICU - suspected and confirmed
Lowell General Hospital Middlesex - 01854 76 28 Martborough Hospital Diddlesex - 01752 20 10 Martbas Vineyard Hospital Dukes - 02557 0 0 Massachusetts General Hospital Suffolk - 02114 417 139 Melrose Wakefield Hospital Middlesex - 02176 55 9 Mercy Medical Center Hampden - 01104 38 8 Merrimack Valley Hospital Essex - 01830 0 0 MetroWest Medical Center Framingham Middlesex - 01702 58 22 MetroWest Medical Center Framingham Middlesex - 01702 58 22 MetroWest Medical Center Framingham Middlesex - 01757 47 9 Morton Hospital Bristol - 02780 82 19 Mount Auburn Hospital Middlesex - 01432 0 0 Nantucket Cottage Hospital Naftoket Cottage Hospital Naftoket Cottage Hospital 17 North Shore Medical Center Salem Essex - 01970 120 22 Nortok - 0202 87 17	Lahey Hospital Peabody	Essex - 01960	0	0
Mariborough Hospital Middlesex - 01752 20 10 Marthas Vineyard Hospital Dukes - 02557 0 0 Massachusetts General Hospital Suffolk - 02114 417 139 Melrose Wakefield Hospital Middlesex - 02176 55 9 Mercy Medical Center Hampden - 01104 38 8 Merrimack Valley Hospital Essex - 01830 0 0 MetroWest Medical Center Framingham Middlesex - 01702 58 22 MetroWest Medical Center Framingham Middlesex - 01760 15 3 Milford Regional Medical Center Framingham Middlesex - 01760 15 3 Morton Hospital Bristol - 02780 82 19 Mount Auburn Hospital Middlesex - 0138 75 15 Natucket Cottage Hospital Nantucket - 02554 0 0 New England Baptist Hospital Suffolk - 02120 1 0 Newton-Wellesley Hospital Middlesex - 01432 0 0 Norton Hospital Middlesex - 0262 87 17 <tr< td=""><td>Lawrence General Hospital</td><td>Essex - 01841</td><td>64</td><td>17</td></tr<>	Lawrence General Hospital	Essex - 01841	64	17
Marthas Vineyard Hospital Dukes - 02557 0 0 Massachusetts General Hospital Sutfolk - 02114 417 139 Melrose Wakefield Hospital Middlesex - 02176 55 9 Mercy Medical Center Hampden - 01104 38 8 Metrimack Valley Hospital Essex - 01830 0 0 MetroWest Medical Center Framingham Middlesex - 01702 58 22 MetroWest Medical Center Natick Middlesex - 01760 15 3 Milford Regional Medical Center Worcester - 01757 47 9 Mort Aubur Hospital Bristol - 02780 82 19 Mount Aubur Hospital Naticket - 02554 0 0 Nashoba Valley Medical Center Middlesex - 01432 0 0 New England Baptist Hospital Suffolk - 02120 1 0 0 Newton-Wellesley Hospital Middlesex - 02462 87 17 Nortolk - 02062 46 4 20 Norrood Hospital Norfolk - 02100 14 20	Lowell General Hospital	Middlesex - 01854	76	28
Massachusetts General Hospital Suffolk - 02114 417 139 Meircose Wakefield Hospital Middlesex - 02176 55 9 Mercy Medical Center Hampden - 01104 38 8 Merrimack Valley Hospital Essex - 01830 0 0 MetroWest Medical Center Framingham Middlesex - 01702 58 22 MetroWest Medical Center Natick Middlesex - 01757 47 9 Morton Hospital Bristol - 02780 82 19 Mount Auburn Hospital Niddlesex - 01757 47 9 Morton Hospital Middlesex - 02138 75 15 Nantucket Cottage Hospital Nantucket - 02554 0 0 New England Baptist Hospital Suffolk - 02120 1 0 New England Baptist Hospital Middlesex - 01432 0 0 Newton-Wellesley Hospital Middlesex - 02462 87 17 North Shore Medical Center Salem Essex - 01970 120 22 Norton Hospital Norfolk - 02062 46 4 <t< td=""><td>Marlborough Hospital</td><td>Middlesex - 01752</td><td>20</td><td>10</td></t<>	Marlborough Hospital	Middlesex - 01752	20	10
Melrose Wakefield Hospital Middlesex - 02176 55 9 Mercy Medical Center Hampden - 01104 38 8 Merrimack Valley Hospital Essex - 01830 0 0 MetroWest Medical Center Framingham Middlesex - 01702 58 22 MetroWest Medical Center Natick Middlesex - 01760 15 3 Mifford Regional Medical Center Worcester - 01757 47 9 Mort Auburn Hospital Bristol - 02780 82 19 Mount Auburn Hospital Naiddlesex - 02138 75 15 Nantucket Cottage Hospital Nantucket - 02554 0 0 New England Baptist Hospital Middlesex - 01432 0 0 New England Baptist Hospital Suffolk - 02120 1 0 Newton-Wellesley Hospital Middlesex - 01432 0 22 Norrowood Hospital Moridesex - 01432 0 22 Norrowood Hospital Norfolk - 02102 120 22 Norrowood Hospital Norfolk - 02062 46 4	Marthas Vineyard Hospital	Dukes - 02557	0	0
Mercy Medical Center Hampden - 01104 38 8 Merrimack Valley Hospital Essex - 01830 0 0 MetroWest Medical Center Framingham Middlesex - 01702 58 22 MetroWest Medical Center Natick Middlesex - 01760 15 3 Milford Regional Medical Center Worcester - 01757 47 9 Morton Hospital Bristol - 02780 82 19 Mount Auburn Hospital Middlesex - 02138 75 15 Nantucket Cottage Hospital Nantucket - 02554 0 0 New England Baptist Hospital Suffolk - 02120 1 0 Newton-Wellesley Hospital Suffolk - 02120 1 0 Newton-Wellesley Hospital Suffolk - 02120 120 22 Norrwood Hospital Norfolk - 02062 46 4 Saints Memorial Medical Center Middlesex - 01832 2 0 South Shore Hospital Norfolk - 02062 46 4 Saints Memorial Medical Center Middlesex - 01852 2 0 <t< td=""><td>Massachusetts General Hospital</td><td>Suffolk - 02114</td><td>417</td><td>139</td></t<>	Massachusetts General Hospital	Suffolk - 02114	417	139
Merrimack Valley Hospital Essex - 01830 0 0 MetroWest Medical Center Framingham Middlesex - 01702 58 22 MetroWest Medical Center Natick Middlesex - 01760 15 3 Miford Regional Medical Center Worcester - 01757 47 9 Morton Hospital Bristol - 02780 82 19 Mount Auburn Hospital Middlesex - 02138 75 15 Nantucket Cottage Hospital Nantucket - 02554 0 0 New England Baptist Hospital Suffolk - 02120 1 0 Newton-Wellesley Hospital Middlesex - 02462 87 17 North Shore Medical Center Salem Essex - 01970 120 22 Norwood Hospital Norfolk - 02062 46 4 Saint Vincent Hospital Worcester - 01608 76 11 Saints Memorial Medical Center Middlesex - 01852 2 0 Southcoast Charlton Memorial Hospital Bristol - 02720 36 11 St Annes Hospital Bristol - 02720 36 11	Melrose Wakefield Hospital	Middlesex - 02176	55	9
MetroWest Medical Center Framingham Middlesex - 01702 58 22 MetroWest Medical Center Natick Middlesex - 01760 15 3 Milford Regional Medical Center Worcester - 01757 47 9 Morton Hospital Bristol - 02780 82 19 Mount Auburn Hospital Middlesex - 02138 75 15 Nantucket Cottage Hospital Nantucket - 02554 0 0 New England Baptist Hospital Suffolk - 02120 1 0 Newton-Wellesley Hospital Suffolk - 02120 1 0 Newton-Wellesley Hospital Middlesex - 02462 87 17 North Shore Medical Center Salem Essex - 01970 120 22 Nortwood Hospital Norfolk - 02062 46 4 Saint Vincent Hospital Worcester - 01608 76 11 Saints Memorial Medical Center Middlesex - 01852 2 0 South Shore Hospital Norfolk - 02190 134 20 South Shore Hospital Bristol - 02721 5 0	Mercy Medical Center	Hampden - 01104	38	8
MetroWest Medical Center Natick Middlesex - 01760 15 3 Milford Regional Medical Center Worcester - 01757 47 9 Morton Hospital Bristol - 02780 82 19 Mount Auburn Hospital Middlesex - 02138 75 15 Nantucket Cottage Hospital Nantucket - 02554 0 0 Nashoba Valley Medical Center Middlesex - 01432 0 0 New England Baptist Hospital Suffolk - 02100 1 0 Newton-Wellesley Hospital Middlesex - 02462 87 17 North Shore Medical Center Salem Essex - 01970 120 22 Norwood Hospital Norfolk - 02062 46 4 Saint Vincent Hospital Worcester - 01608 76 11 Saints Memorial Medical Center Middlesex - 01852 2 0 0 South Shore Hospital Norfolk - 02190 134 20 0 Southcoast Charlton Memorial Hospital Bristol - 02720 36 11 5 St Annes Hospital Bristol - 02721	Merrimack Valley Hospital	Essex - 01830	0	0
Milford Regional Medical CenterWorcester - 01757479Morton HospitalBristol - 027808219Mount Auburn HospitalMiddlesex - 021387515Nantucket Cottage HospitalNantucket - 0255400Nashoba Valley Medical CenterMiddlesex - 0143200New England Baptist HospitalSuffolk - 0212010Newton-Wellesley HospitalMiddlesex - 024628717North Shore Medical Center SalemEssex - 0197012022Norwood HospitalNorfolk - 02062464Saint Vincent HospitalWorcester - 016087611Saints Memorial Medical CenterMiddlesex - 0185220South Shore HospitalNorfolk - 027203611Stantes HospitalBristol - 0272150St Annes HospitalBristol - 0272150St Lizabeths Medical CenterSuffolk - 021355522St Lukes HospitalBristol - 02703466Tobey HospitalBristol - 02771124Tufts Medical CenterSuffolk - 02571124Tufts Medical CenterSuffolk - 021119252UMass Memorial-Memorial CampusWorcester - 016057319	MetroWest Medical Center Framingham	Middlesex - 01702	58	22
Morton HospitalBristol - 027808219Mount Auburn HospitalMiddlesex - 021387515Nantucket Cottage HospitalNantucket - 0255400Nashoba Valley Medical CenterMiddlesex - 0143200New England Baptist HospitalSuffolk - 0212010Newton-Wellesley HospitalMiddlesex - 024628717North Shore Medical Center SalemEssex - 0197012022Norwood HospitalNorfolk - 02062464Saint Vincent HospitalWorcester - 016087611Saints Memorial Medical CenterMiddlesex - 0185220South Shore HospitalNorfolk - 027203611St Annes HospitalBristol - 027203611St Lizabeths Medical CenterSuffolk - 021355522St Lizabeths Medical CenterSuffolk - 021355522St Lizabeths Medical CenterSuffolk - 021355522St Lukes HospitalBristol - 027203610Study Memorial HospitalBristol - 027203610St Lukes HospitalBristol - 0272150St Lukes HospitalBristol - 027703466Tobey HospitalPlymouth - 02571124Tufts Medical CenterSuffolk - 021119252UMass Memorial-Memorial CampusWorcester - 016057319	MetroWest Medical Center Natick	Middlesex - 01760	15	3
Mount Auburn HospitalMiddlesex - 021387515Nantucket Cottage HospitalNantucket - 0255400Nashoba Valley Medical CenterMiddlesex - 0143200New England Baptist HospitalSuffolk - 0212010Newton-Wellesley HospitalMiddlesex - 024628717North Shore Medical Center SalemEssex - 0197012022Norwood HospitalNorfolk - 02062464Saint Vincent HospitalWorcester - 016087611Saints Memorial Medical CenterMiddlesex - 0185220South Shore HospitalNorfolk - 027203611St Annes HospitalBristol - 0272150St Lukes HospitalBristol - 02703466Sturdy Memorial HospitalBristol - 02703466Tufts Medical CenterSuffolk - 02171124Ukes HospitalPiymouth - 02571124Ukes Medical CenterSuffolk - 021119252	Milford Regional Medical Center	Worcester - 01757	47	9
Nantucket Cottage HospitalNantucket - 0255400Nashoba Valley Medical CenterMiddlesex - 0143200New England Baptist HospitalSuffolk - 0212010Newton-Wellesley HospitalMiddlesex - 024628717North Shore Medical Center SalemEssex - 0197012022Norwood HospitalNorfolk - 02062464Saint Vincent HospitalWorcester - 016087611Saints Memorial Medical CenterMiddlesex - 0185220South Shore HospitalNorfolk - 0219013420South Shore HospitalBristol - 027203611St Annes HospitalBristol - 0272150St Lizabeths Medical CenterSuffolk - 021355522St Lukes HospitalBristol - 027406310Sturdy Memorial HospitalBristol - 02703466Tobey HospitalPlymouth - 02571124UMass Memorial-Memorial CenterSuffolk - 021119252	Morton Hospital	Bristol - 02780	82	19
Nashoba Valley Medical CenterMiddlesex - 0143200New England Baptist HospitalSuffolk - 0212010Newton-Wellesley HospitalMiddlesex - 024628717North Shore Medical Center SalemEssex - 0197012022Norwood HospitalNorfolk - 02062464Saint Vincent HospitalWorcester - 016087611Saints Memorial Medical CenterMiddlesex - 0185220South Shore HospitalNorfolk - 0219013420South Shore HospitalBristol - 027203611St Annes HospitalBristol - 0272150St Lizabeths Medical CenterSuffolk - 021355522St Lukes HospitalBristol - 027406310Sturdy Memorial HospitalBristol - 02703466Tobey HospitalPlymouth - 02571124Tufts Medical CenterSuffolk - 021119252UMass Memorial-Memorial CampusWorcester - 016057319	Mount Auburn Hospital	Middlesex - 02138	75	15
New England Baptist HospitalSuffolk - 0212010Newton-Wellesley HospitalMiddlesex - 024628717North Shore Medical Center SalemEssex - 0197012022Norwood HospitalNorfolk - 02062464Saint Vincent HospitalWorcester - 016087611Saints Memorial Medical CenterMiddlesex - 0185220South Shore HospitalNorfolk - 0219013420South Coast Charlton Memorial HospitalBristol - 027203611St Annes HospitalBristol - 0272150St Elizabeths Medical CenterSuffolk - 021355522St Lukes HospitalBristol - 02703466Tudy Memorial HospitalBristol - 02703466Tobey HospitalPlymouth - 02571124Tufts Medical CenterSuffolk - 021119252UMass Memorial-Memorial CampusWorcester - 016057319	Nantucket Cottage Hospital	Nantucket - 02554	0	0
Newton-Wellesley HospitalMiddlesex - 024628717North Shore Medical Center SalemEssex - 0197012022Norwood HospitalNorfolk - 02062464Saint Vincent HospitalWorcester - 016087611Saints Memorial Medical CenterMiddlesex - 0185220South Shore HospitalNorfolk - 0219013420South Shore HospitalNorfolk - 021903611St Annes HospitalBristol - 027203611St Elizabeths Medical CenterSuffolk - 021355522St Lukes HospitalBristol - 027406310Sturdy Memorial HospitalBristol - 02703466Tobey HospitalPlymouth - 02571124Tufts Medical CenterSuffolk - 021119252UMass Memorial -Memorial CampusWorcester - 016057319	Nashoba Valley Medical Center	Middlesex - 01432	0	0
North Shore Medical Center SalemEssex - 0197012022Norwood HospitalNorfolk - 02062464Saint Vincent HospitalWorcester - 016087611Saints Memorial Medical CenterMiddlesex - 0185220South Shore HospitalNorfolk - 0219013420South Shore HospitalBristol - 027203611St Annes HospitalBristol - 0272150St Elizabeths Medical CenterSuffolk - 021355522St Lukes HospitalBristol - 027406310Sturdy Memorial HospitalBristol - 02703466Tobey HospitalPlymouth - 02571124Tufts Medical CenterSuffolk - 021119252UMass Memorial-Memorial CampusWorcester - 016057319	New England Baptist Hospital	Suffolk - 02120	1	0
Norwood HospitalNorfolk - 02062464Saint Vincent HospitalWorcester - 016087611Saints Memorial Medical CenterMiddlesex - 0185220South Shore HospitalNorfolk - 0219013420Southcoast Charlton Memorial HospitalBristol - 027203611St Annes HospitalBristol - 0272150St Elizabeths Medical CenterSuffolk - 021355522St Lukes HospitalBristol - 027406310Sturdy Memorial HospitalBristol - 02703466Tobey HospitalPlymouth - 02571124Tufts Medical CenterSuffolk - 021119252UMass Memorial-Memorial CampusWorcester - 016057319	Newton-Wellesley Hospital	Middlesex - 02462	87	17
Saint Vincent HospitalWorcester - 016087611Saints Memorial Medical CenterMiddlesex - 0185220South Shore HospitalNorfolk - 0219013420Southcoast Charlton Memorial HospitalBristol - 027203611St Annes HospitalBristol - 0272150St Elizabeths Medical CenterSuffolk - 021355522St Lukes HospitalBristol - 027406310Sturdy Memorial HospitalBristol - 02703466Tobey HospitalPlymouth - 02571124Tufts Medical CenterSuffolk - 021119252UMass Memorial -Memorial CampusWorcester - 016057319	North Shore Medical Center Salem	Essex - 01970	120	22
Saints Memorial Medical CenterMiddlesex - 0185220South Shore HospitalNorfolk - 0219013420Southcoast Charlton Memorial HospitalBristol - 027203611St Annes HospitalBristol - 0272150St Elizabeths Medical CenterSuffolk - 021355522St Lukes HospitalBristol - 027406310Sturdy Memorial HospitalBristol - 02703466Tobey HospitalPlymouth - 02571124Tufts Medical CenterSuffolk - 021119252UMass Memorial -Memorial CampusWorcester - 016057319	Norwood Hospital	Norfolk - 02062	46	4
South Shore HospitalNorfolk - 0219013420Southcoast Charlton Memorial HospitalBristol - 027203611St Annes HospitalBristol - 0272150St Elizabeths Medical CenterSuffolk - 021355522St Lukes HospitalBristol - 027406310Sturdy Memorial HospitalBristol - 02703466Tobey HospitalPlymouth - 02571124Tufts Medical CenterSuffolk - 021119252UMass Memorial -Memorial CampusWorcester - 016057319	Saint Vincent Hospital	Worcester - 01608	76	11
Southcoast Charlton Memorial HospitalBristol - 027203611St Annes HospitalBristol - 0272150St Elizabeths Medical CenterSuffolk - 021355522St Lukes HospitalBristol - 027406310Sturdy Memorial HospitalBristol - 02703466Tobey HospitalPlymouth - 02571124Tufts Medical CenterSuffolk - 021119252UMass Memorial -Memorial CampusWorcester - 016057319	Saints Memorial Medical Center	Middlesex - 01852	2	0
St Annes HospitalBristol - 0272150St Elizabeths Medical CenterSuffolk - 021355522St Lukes HospitalBristol - 027406310Sturdy Memorial HospitalBristol - 02703466Tobey HospitalPlymouth - 02571124Tufts Medical CenterSuffolk - 021119252UMass Memorial -Memorial CampusWorcester - 016057319	South Shore Hospital	Norfolk - 02190	134	20
St Elizabeths Medical CenterSuffolk - 021355522St Lukes HospitalBristol - 027406310Sturdy Memorial HospitalBristol - 02703466Tobey HospitalPlymouth - 02571124Tufts Medical CenterSuffolk - 021119252UMass Memorial -Memorial CampusWorcester - 016057319	Southcoast Charlton Memorial Hospital	Bristol - 02720	36	11
St Lukes HospitalBristol - 027406310Sturdy Memorial HospitalBristol - 02703466Tobey HospitalPlymouth - 02571124Tufts Medical CenterSuffolk - 021119252UMass Memorial-Memorial CampusWorcester - 016057319	St Annes Hospital	Bristol - 02721	5	0
Sturdy Memorial HospitalBristol - 02703466Tobey HospitalPlymouth - 02571124Tufts Medical CenterSuffolk - 021119252UMass Memorial-Memorial CampusWorcester - 016057319	St Elizabeths Medical Center	Suffolk - 02135	55	22
Tobey HospitalPlymouth - 02571124Tufts Medical CenterSuffolk - 021119252UMass Memorial-Memorial CampusWorcester - 016057319	St Lukes Hospital	Bristol - 02740	63	10
Tufts Medical CenterSuffolk - 021119252UMass Memorial-Memorial CampusWorcester - 016057319	Sturdy Memorial Hospital	Bristol - 02703	46	6
UMass Memorial-Memorial Campus Worcester - 01605 73 19	Tobey Hospital	Plymouth - 02571	12	4
	Tufts Medical Center	Suffolk - 02111	92	52
	UMass Memorial-Memorial Campus	Worcester - 01605	73	19
UMass Memorial-University Campus Worcester - 01655 112 52	UMass Memorial-University Campus	Worcester - 01655	112	52
Winchester HospitalMiddlesex - 01890728	Winchester Hospital	Middlesex - 01890	72	8

Occupancy/ availability as reported by hospitals to DPH. The following hospitals were contacted to validate data: Berkshire Medical Center, Mercy Medical Center. Data reflects corrected updates where possible.



Massachusetts Department of Public Health COVID-19 Dashboard – Thursday, April 30, 2020 Nursing Homes, Rest Homes, and Skilled Nursing Facilities With 2+ Known COVID Cases (1/5)

		Total	Number of			Total	Number of
			confirmed				
Facility	County	Beds	cases ¹	Facility	County	Beds	cases ¹
16 Acres Healthcare Center	Hampden County	120	>30	Belmont Manor Nursing Home	Middlesex County	156	>30
Aberjona Nursing Center	Middlesex County	123	10-30	Belvidere Health Center	Middlesex County	115	10-30
Academy Manor	Essex County	174	>30	Benchmark SNR Living at the Commons	Middlesex County	81	10-30
Advinia Care	Essex County	123	>30	Benjamin Healthcare Center	Suffolk County	205	>30
Advinia Care at Wilmington	Middlesex County	142	>30	Bethany Skilled Nursing Facility	Middlesex County	169	<10
Advocate Health Care	Suffolk County	190	>30	Blair House of Milford	Worcester County	73	10-30
Agawam Health Care	Hampden County	176	<10	Blaire House at Tewksbury	Middlesex County	131	<10
Alden Court Nursing Care & Rehab	Bristol County	142	10-30	Blaire House of Worcester	Worcester County	75	10-30
Alliance Health at Abbott	Essex County	55	10-30	Blue Hills Health and Rehab Stoughton	Norfolk County	92	>30
Alliance Health at Baldwinville	Worcester County	94	>30	Blueberry Hill Rehabilitation and Healthcare Center	Essex County	132	>30
Alliance Health at Braintree	Norfolk County	101	>30	Bostonian Nursing and Rehab	Suffolk County	121	<10
Alliance Health at Devereux	Essex County	64	>30	Bourne Manor Extended Care Facility	Barnstable County	142	<10
Alliance Health at Marina Bay	Norfolk County	167	>30	Braintree Manor HealthCare	Norfolk County	177	>30
Alliance Health at Rosewood	Essex County	135	>30	Brandon Woods Dartmouth	Bristol County	118	>30
Alliance Health at West Acres	Plymouth County	130	>30	Briarwood Rehabilitation & Healthcare Center	Norfolk County	120	>30
Armenian Nursing & Rehab Center	Suffolk County	83	>30	Brighton House Rehabiliation & Nursing Center	Suffolk County	78	10-30
Attleboro Health Care	Bristol County	120	>30	Brockton Health Center	Plymouth County	123	>30
Baker-Katz Skilled Nursing and Rehab	Essex County	77	<10	Brush Hill Care Center	Norfolk County	160	10-30
Bay Path	Plymouth County	120	<10	Buckley-Greenfield Healthcare Center	Franklin County	120	>30
Baypointe Rehab Center	Plymouth County	169	>30	Cambridge Rehab & Nursing Center	Middlesex County	83	>30
Bear Hill Rehabilitation and Nursing Center	Middlesex County	169	>30	Campion Health & Wellness, Inc.	Middlesex County	70	<10
Bear Mountain Healthcare at Andover	Essex County	135	10-30	Cape Heritage Rehab and Health Care Center	Barnstable County	123	<10
Bear Mountain Healthcare at Reading	Middlesex County	123	>30	Cape Regency Rehabilitation & Health Care Center	Barnstable County	120	10-30
Bear Mountain Healthcare at Sudbury	Middlesex County	142	10-30	CareOne at New Bedford	Bristol County	154	<10
Bear Mountain Healthcare at Worcester	Worcester County	173	10-30	CareOne at Brookline	Norfolk County	120	>30
Beaumont Rehab & Skilled Nursing Center - Natick	Middlesex County	53	>30	CareOne at Concord	Middlesex County	135	>30
Beaumont Rehabilitation and Skilled Nursing Center - Northborough	Worcester County	96	>30	CareOne at Essex Park	Essex County	202	>30
Beaumont Rehabilitation and Skilled Nursing Center - Northbridge	Worcester County	154	>30	CareOne at Holyoke	Hampden County	164	>30
Beaumont Rehabilitation and Skilled Nursing Center - Westborough	Worcester County	152	>30	CareOne at Lexington	Middlesex County	211	>30
Beaumont at University Campus	Worcester County	164	10-30	CareOne at Lowell	Middlesex County	160	>30

1. Staff and residents

Note: This list includes Nursing Homes, Rest Homes, and Skilled Nursing Facilities with at least 2 reported COVID-19 cases to date (staff and residents).



Massachusetts Department of Public Health COVID-19 Dashboard – Thursday, April 30, 2020 Nursing Homes, Rest Homes, and Skilled Nursing Facilities With 2+ Known COVID Cases (2/5)

		Total	Number of			Total	Number of
Facility	County	Licensed Beds	confirmed cases ¹	Facility	County	Licensed Beds	confirmed cases ¹
CareOne at Millbury	Worcester County	154	>30	Dexter House Healthcare	Middlesex County	130	10-30
CareOne at Newton	Middlesex County	202	>30	Dodge Park Rest Home, Inc.	Worcester County	60	<10
CareOne at Northampton	Hampshire County	125	>30	East Longmeadow Skilled Nursing Center	Hampden County	119	>30
CareOne at Peabody	Essex County	150	>30	Eastpointe Rehabilitation	Suffolk County	195	>30
CareOne at Randolph	Norfolk County	168	>30	Elaine Center at Hadley	Hampshire County	154	10-30
CareOne at Redstone	Hampden County	254	>30	Eliot Center for Health and Rehab	Middlesex County	114	>30
CareOne at Weymouth	Norfolk County	154	>30	Elizabeth Seton Residence	Norfolk County	84	>30
CareOne at Wilmington	Middlesex County	132	>30	Elmhurst Healthcare	Middlesex County	45	<10
Carleton-Willard Village	Middlesex County	179	10-30	Fairhaven Healthcare Center of Lowell	Middlesex County	169	>30
Carlyle House	Middlesex County	55	>30	Fairview Commons Nursing & Rehabilitation	Berkshire County	146	<10
Casa de Ramana Rehabiliation Center	Middlesex County	124	>30	Fall River Healthcare	Bristol County	176	<10
Catholic Memorial Home	Bristol County	300	<10	Fitchburg HealthCare	Worcester County	160	10-30
Cedar View Rehabilitation and Healthcare Center	Essex County	106	>30	Garden Place Health Care	Bristol County	133	10-30
Center for Extended Care at Amherst	Hampshire County	134	10-30	Glen Ridge Nursing Care Center	Middlesex County	164	>30
Chapin Center	Hampden County	160	>30	Gloucester HealthCare	Essex County	101	>30
Charlene Manor & Extended Care Facility	Franklin County	123	10-30	Governor's Center	Hampden County	100	>30
Chestnut Woods Rehab	Essex County	88	>30	Greenwood Nursing and Rehab Center	Middlesex County	36	10-30
Chetwynde Healthcare	Middlesex County	75	10-30	Hancock Park Rehabilitation & Nursing Center	Norfolk County	142	10-30
Chicopee Rehab and Nursing Center	Hampden County	68	<10	Hannah Duston Healthcare Center	Essex County	128	<10
Christopher House of Worcester	Worcester County	156	<10	Harbor House Nursing & Rehab Center	Plymouth County	142	10-30
Coleman House	Worcester County	22	10-30	Hathaway Manor Extended Care	Bristol County	142	10-30
Colony Center for Health & Rehabilitation	Plymouth County	92	>30	Hathorne Hill	Essex County	120	10-30
Commons Residence at Orchard Cove	Norfolk County	45	>30	Heathwood Healthcare	Middlesex County	73	10-30
Copley at Stoughton	Norfolk County	123	10-30	Hellenic Nursing & Rehab Center	Norfolk County	154	>30
Countryside Health Care of Milford	Worcester County	109	<10	Heritage Hall East	Hampden County	123	>30
Courtyard Nursing Care Center	Middlesex County	224	>30	Heritage Hall North	Hampden County	124	10-30
D'Youville Senior Care	Middlesex County	208	>30	Heritage Hall West	Hampden County	164	>30
Day Brook Village Senior Living	Hampden County	92	>30	Hermitage Healthcare	Worcester County	101	<10
Dedham Healthcare	Norfolk County	145	10-30	Highview of Northampton	Hampshire County	120	10-30
Den-Mar Health and Rehab Center	Essex County	76	10-30	Holy Trinity Nursing and Rehabilitation Center	Worcester County	113	>30

1. Staff and residents

Note: This list includes Nursing Homes, Rest Homes, and Skilled Nursing Facilities with at least 2 reported COVID-19 cases to date (staff and residents).



Massachusetts Department of Public Health COVID-19 Dashboard – Thursday, April 30, 2020 Nursing Homes, Rest Homes, and Skilled Nursing Facilities With 2+ Known COVID Cases (3/5)

Facility	County	Total Licensed Beds	Number of confirmed cases ¹	Facility	County	Total Licensed Beds	Number of confirmed cases ¹
Hunt Nursing and Rehab Center	Essex County	120	>30	Loomis Lakeside at Reeds Landing	Hampden County	15	10-30
JML Care Center Falmouth	Barnstable County	132	<10	Lutheran Rehabilitation and Skilled Care Center	Worcester County	150	<10
Jeanne Jugan Residence - Little Sisters of the Poor	Middlesex County	84	<10	Lydia Taft House	Worcester County	53	<10
Jeffrey and Susan Brudnick Center for Living	Essex County	180	>30	MI Nursing and Restorative Center	Essex County	250	>30
Jesmond Nursing Home	Essex County	57	10-30	Madonna Mannor Nursing Home	Bristol County	129	>30
Jewish Healthcare Center - Worcester	Worcester County	141	>30	Maples Rehab & Nursing Center	Norfolk County	144	<10
John Adams Healthcare Center	Norfolk County	71	<10	Maplewood Rehab and Nursing	Essex County	120	<10
John Scott House Nursing & Rehab	Norfolk County	138	>30	Marian Manor	Suffolk County	355	>30
Julian J Levitt Family Nursing Home	Hampden County	200	>30	Marion Manor of Taunton	Bristol County	116	<10
Katzman Family Center For Living	Suffolk County	120	>30	Marist Hill Nursing & Rehabilitation Center	Middlesex County	123	>30
Knollwood Nursing Center	Worcester County	82	<10	Marlborough Hills Rehab & Healthcare Center	Middlesex County	196	>30
Lafayette Rehab & Skilled Nursing	Essex County	65	10-30	Mary Ann Morse Nursing & Rehab Center	Middlesex County	124	>30
Laurel Ridge Rehab and Skilled Care Center	Suffolk County	120	10-30	Masconomet Healthcare Center	Essex County	123	>30
Ledgewood Skilled Nursing and Rehabilitation Center	Essex County	123	10-30	Mattapan Health and Rehab	Suffolk County	85	10-30
Leonard Florence Center for Living	Suffolk County	100	10-30	Mayflower Place Nursing and Rehab West Yarmouth	Barnstable County	72	<10
Life Care Center of Acton	Middlesex County	155	<10	Meadow Green Rehabilitation and Nursing Cente	Middlesex County	123	>30
Life Care Center of Attleboro	Bristol County	123	>30	Medford Rehabilitation & Nursing Center	Middlesex County	142	>30
Life Care Center of Leominster	Worcester County	133	<10	Medway Country Manor Skilled Nursing & Rehab	Norfolk County	123	10-30
Life Care Center of Merrimack Valley	Middlesex County	124	>30	Melrose Healthcare	Middlesex County	106	10-30
Life Care Center of Plymouth	Plymouth County	150	10-30	Merrimack Valley Health Center	Essex County	203	10-30
Life Care Center of Raynham	Bristol County	154	>30	Milford Center	Worcester County	135	>30
Life Care Center of Stoneham	Middlesex County	94	>30	Mont Marie Rehabilitation & Healthcare Center	Hampden County	84	10-30
Life Care Center of Wilbraham	Hampden County	123	10-30	Mt. St. Vincent Nursing Home	Hampden County	125	10-30
Life Care Center of the North Shore	Essex County	123	>30	Neville Center	Middlesex County	112	>30
Life Care Center of the South Shore	Plymouth County	117	<10	Nevins Nursing & Rehab Center	Essex County	153	>30
LifeCare Center of Auburn	Worcester County	154	<10	New England Homes for the Deaf, Inc	Essex County	81	<10
LifeCare Center of West Bridgewater	Plymouth County	150	10-30	NewBridge on the Charles	Norfolk County	48	>30
Lifecare Center of Nashoba Valley	Middlesex County	120	>30	Newfield House Convalescent Home	Plymouth County	100	10-30
Lighthouse Nursing Care Center	Suffolk County	123	>30	Northwood Rehabilitation and Healthcare Center	Middlesex County	123	>30
Longmeadow of Taunton	Bristol County	100	<10	Norwood Healthcare	Norfolk County	170	>30

1. Staff and residents

Note: This list includes Nursing Homes, Rest Homes, and Skilled Nursing Facilities with at least 2 reported COVID-19 cases to date (staff and residents).



Massachusetts Department of Public Health COVID-19 Dashboard – Thursday, April 30, 2020 Nursing Homes, Rest Homes, and Skilled Nursing Facilities With 2+ Known COVID Cases (4/5)

Facility	County	Total Licensed Beds	Number of confirmed cases ¹	Facility	County		Number of confirmed cases ¹
Notre Dame Long Term Care Center	Worcester County	123	>30	Royal Cape Cod Nursing Center	Barnstable County	99	>30
Oak Knoll Nursing Home	Middlesex County	123	10-30	Royal Meadow View Center	Middlesex County	113	>30
Oakhill Healthcare	Plymouth County	123	10-30	Royal Norwell Nursing and Rehabilitation	Plymouth County	86	10-30
Our Lady's Haven Skilled Nursing & Rehabilitative Care	Bristol County	117	<10	Royal Nursing, LLC	Barnstable County	121	<10
Oxford Rehab & Healthcare	Essex County	120	>30	Royal Wood Mill Center	Essex County	94	>30
Palm Skilled Nursing Center	Middlesex County	124	>30	Sachem Center for Health & Rehabilitation	Plymouth County	111	>30
Park Avenue Health Center	Middlesex County	89	>30	Sacred Heart Nursing Home	Bristol County	217	>30
Park Place Nursing & Rehabilitation Center	Suffolk County	53	10-30	Sancta Maria Nursing Facility	Middlesex County	141	>30
Parkway Health & Rehabilitation Center	Suffolk County	141	>30	Sarah Brayton Nursing Center	Bristol County	183	<10
Parsons Hill Rehab and Health Care Center	Worcester County	162	>30	Serenity Hill Nursing Home	Norfolk County	44	10-30
Penacook Place	Essex County	160	>30	Seven Hills At Groton	Middlesex County	83	<10
Phillips Manor Nursing Home	Essex County	29	10-30	Sherrill House	Suffolk County	196	>30
Pilgrim Rehabilitation and Skilled Nursing Facility	Essex County	152	>30	Shrewsbury Nursing & Rehab Center	Worcester County	99	10-30
Pine Knoll Nursing	Middlesex County	81	>30	Soldiers' Home Chelsea	Suffolk County	88	>30
Pleasant Bay Nursing	Barnstable County	135	>30	Soldiers' Home in Holyoke	Hampden County	247	>30
Pleasant Street Rest Home	Bristol County	60	10-30	South Dennis Healthcare Center	Barnstable County	128	10-30
Poet's Seat	Franklin County	63	10-30	South Shore Rehabilitation	Plymouth County	96	>30
Pope Nursing home	Norfolk County	49	>30	Southeast Health Care Center	Bristol County	171	>30
Prescott House	Essex County	126	10-30	Southpointe Rehab Center	Bristol County	152	>30
Presentation Rehabilitation & Skilled Care Center	Suffolk County	122	>30	Southwood at Norwell Nursing	Plymouth County	142	10-30
Queen Anne Nursing Home	Plymouth County	106	>30	Spaulding Nursing & Therapy Center - Brighton	Suffolk County	123	10-30
Quincy Health & Rehabilitation Center	Norfolk County	126	>30	St. Joseph Rehabilitation and Nursing	Suffolk County	123	>30
Recuperative Services Unit - Hebrew Rehabiliation Center	Suffolk County	50	>30	St. Joseph's Manor	Plymouth County	118	>30
Rehabilitation and Nursing Center at Everett	Middlesex County	183	>30	St. Mary Health Care Center	Worcester County	172	>30
Reservoir Center for Health & Rehab	Middlesex County	144	<10	St. Patrick's Manor	Middlesex County	333	>30
Revolution Charlwell	Norfolk County	124	>30	Sterling Village	Worcester County	143	<10
Revolution Kimwell	Bristol County	124	10-30	Stone Rehabilitation & Senior Living	Middlesex County	82	>30
River Terrace Rehab and Healthcare Center	Worcester County	82	>30	Stonehedge Rehab	Suffolk County	79	>30
Rivercrest Long Term Care	Middlesex County	42	10-30	Sudbury Pine Extended Care	Middlesex County	92	<10
Royal Braintree Nursing and Rehab	Norfolk County	204	>30	Sunny Acres Nursing and Rehab	Middlesex County	93	10-30

1. Staff and residents

Note: This list includes Nursing Homes, Rest Homes, and Skilled Nursing Facilities with at least 2 reported COVID-19 cases to date (staff and residents).



Massachusetts Department of Public Health COVID-19 Dashboard – Thursday, April 30, 2020 Nursing Homes, Rest Homes, and Skilled Nursing Facilities With 2+ Known COVID Cases (5/5)

Facility	County	Total Licensed Beds	Number of confirmed cases ¹
Sutton Hill Center	Essex County	142	10-30
The Boston Home	Suffolk County	96	<10
The Brentwood Rehabilitation and Healthcare Center	Essex County	159	>30
The Ellis Nursing and Rehabilitation Center	Norfolk County	191	>30
The German Center for Extended Care	Suffolk County	31	>30
The Guardian Center	Plymouth County	123	>30
The Highlands	Worcester County	168	>30
The Meadows	Essex County	60	<10
The Meadows of Central Massachusetts	Worcester County	135	>30
The Newton Wellesley Center for Alzheimers Care	Norfolk County	110	>30
The Pavilion	Barnstable County	82	<10
Timberlyn Heights	Berkshire County	71	<10
Timothy Daniels House	Middlesex County	40	<10
Town & Country Health Care Center	Middlesex County	80	10-30
Tremont Rehabilitation	Plymouth County	104	>30
Twin Oaks Rehab	Essex County	101	>30
VA Brockton Hospital (subacute rehab and nursing center)	Plymouth County	36	10-30
Vero Health and Rehab of Hampden	Hampden County	100	<10
Vero Health and Rehab of Wilbraham	Hampden County	135	>30
Wachusett Manor	Worcester County	96	>30
Wakefield Center	Middlesex County	149	>30
Walpole Healthcare Nursing Home	Norfolk County	90	>30
Watertown Health Center	Middlesex County	163	>30
Waterview Lodge	Middlesex County	103	10-30
Webster Manor Rehabilitation & Health Care Center	Worcester County	135	<10
Webster Park Rehabilitation & Healthcare Center	Plymouth County	110	>30
Wedgemere Healthcare	Bristol County	94	10-30
West Newton HealthCare	Middlesex County	123	10-30
West Revere Health Center	Suffolk County	119	10-30
West Roxbury Health and Rehab Center	Suffolk County	76	10-30

Facility	County		Number of confirmed cases ¹
West Side House	Worcester County	91	<10
Westborough Healthcare	Worcester County	117	>30
Westford House	Middlesex County	123	>30
Williamstown Commons	Berkshire County	180	>30
Willow Manor	Middlesex County	90	<10
Winchester Nursing Center	Middlesex County	121	<10
Windsor Nursing & Retirement Home	Barnstable County	120	<10
Wingate at Chestnut HIII	Norfolk County	135	10-30
Wingate at Harwich	Barnstable County	135	<10
Wingate at Haverhill	Essex County	146	>30
Wingate at Needham	Norfolk County	142	10-30
Wingate at Sharon	Norfolk County	66	<10
Wingate at Silver Lake	Plymouth County	164	<10
Wingate at Weston	Middlesex County	160	>30
Woburn Nursing Center, Inc.	Middlesex County	140	>30
Worcester Health Center	Worcester County	160	>30
Worcester Rehabilitation	Worcester County	160	>30

1. Staff and residents

Note: This list includes Nursing Homes, Rest Homes, and Skilled Nursing Facilities with at least 2 reported COVID-19 cases to date (staff and residents).

Assisted living residences are not currently included. The number of cases for a facility relies on the amount of testing conducted; facilities not included on this list may have COVID-19 cases that have not yet been identified. Some facilities have tested some or all residents only; some have also tested staff. A low number of cases may reflect that not all residents and staff have not been tested, not necessarily low prevalence Source: MAVEN

Total

Number of



Massachusetts Department of Public Health COVID-19 Dashboard – Thursday, April 30, 2020 Assisted Living Residences With 2+ Known COVID Cases (1/3)

Data collected as of 4/30/2020 8:00am		Maximum Capacity	Number of confirmed			Maximum Capacity	Number of confirmed
Facility	County		cases ¹	Facility	County		cases ¹
Adelaide of Newton Centre	Middlesex County	61	<10	Bridges by EPOCH at Westford	Middlesex County	56	10-30
All American Assisted Living at Hanson	Plymouth County	96	10-30	Bridges by EPOCH at Westwood	Norfolk County	72	<10
All American Assisted Living at Raynham	Bristol County	112	<10	Brigham House	Middlesex County	62	<10
All American Assisted Living at Wrentham	Norfolk County	122	10-30	Brightview Arlington	Middlesex County	93	<10
Allerton House at Harbor Park	Plymouth County	78	<10	Brightview Concord River	Middlesex County	93	<10
Allerton House at Proprietors Green	Plymouth County	110	<10	Brightview Danvers	Essex County	84	10-30
Allerton House at The Village at Duxbury	Plymouth County	36	<10	Brightview of North Andover	Essex County	123	10-30
Armbrook Assisted Living	Hampden County	84	>30	Broadview	Worcester County	63	10-30
Artis Senior Living of Reading	Middlesex County	64	<10	Brookdale Attleboro	Bristol County	151	<10
Atria Fairhaven	Bristol County	91	10-30	Brookdale Cape Cod	Barnstable County	118	<10
Atria Longmeadow Place	Middlesex County	114	<10	Brookdale Cushing Park	Middlesex County	116	<10
Atria Maplewood Place	Middlesex County	105	<10	Brookdale Quincy Bay	Norfolk County	150	<10
Atria Marina Place	Norfolk County	130	<10	Cadbury Commons	Middlesex County	80	>30
Atria Woodbriar Place	Barnstable County	149	<10	Cape Cod Senior Residences at Pocasset	Barnstable County	60	10-30
Atrium at Faxon Woods	Norfolk County	60	<10	Carmel Terrace	Middlesex County	76	<10
Atrium at Veronica Drive	Essex County	62	10-30	Carriage House at Lee's Farm	Middlesex County	63	10-30
Autumn Glen at Dartmouth	Bristol County	87	<10	Chestnut Knoll at Glenmeadow	Hampden County	34	<10
Avita of Needham	Norfolk County	70	<10	Chestnut Park at Cleveland Circle	Suffolk County	88	<10
Bayberry at Emerald Court	Middlesex County	119	<10	Christopher Heights of Attleboro	Bristol County	81	<10
Benchmark Senior Living at Clapboardtree	Norfolk County	115	10-30	Christopher Heights of Belchertown	Hampshire County	95	<10
Benchmark Senior Living at Forge Hill	Norfolk County	109	<10	Christopher Heights of Worcester	Worcester County	80	10-30
Benchmark Senior Living at Robbins Brook	Middlesex County	89	<10	Clifton Assisted Living Community	Bristol County	66	<10
Benchmark Senior Living at The Commons in Lincoln	Middlesex County	81	<10	Cohen Florence Levine Estates	Suffolk County	69	<10
Benchmark Senior Living at Woburn	Middlesex County	97	10-30	Coleman House	Worcester County	22	<10
Bertram House of Swampscott	Essex County	70	<10	Compass on the Bay	Suffolk County	55	10-30
Billerica Crossings	Middlesex County	78	<10	Concord Park	Middlesex County	86	<10
Blaire House at Tewksbury Assisted Living	Middlesex County	35	<10	Connemara Senior Living Campello	Plymouth County	109	<10
Bridges by EPOCH at Hingham	Plymouth County	54	<10	Cornerstone at Canton	Norfolk County	92	10-30
Bridges by EPOCH at Pembroke	Plymouth County	54	<10	Cornerstone at Milford	Worcester County	90	10-30
Bridges by EPOCH at Sudbury	Middlesex County	54	10-30	Country Club Heights	Middlesex County	107	10-30

1. Staff and residents

Note: This list includes Assisted Living Residences with at least 2 reported COVID-19 cases to date (staff and residents).

The number of cases for a facility relies on the amount of testing conducted; facilities not included on this list may have COVID-19 cases that have not yet been identified.

Some facilities have tested some or all residents only; some have also tested staff. A low number of cases may reflect that not all residents and staff have not been tested, not necessarily low prevalence Source: Self-reported data from ALRs to Office of Elder Affairs



Massachusetts Department of Public Health COVID-19 Dashboard – Thursday, April 30, 2020 Assisted Living Residences With 2+ Known COVID Cases (2/3)

Data collected as of 4/30/2020 8:00am		Maximum Capacity	Number of confirmed			Maximum Capacity	Number of confirmed
Facility	County		cases ¹	Facility	County		cases ¹
East Village Place	Hampden County	77	<10	Orchard Valley of Wilbraham	Hampden County	66	<10
Evans Park at Newton Corner	Middlesex County	115	<10	Plymouth Crossings	Plymouth County	70	10-30
Florence & Chafetz Home for Specialized Care	Suffolk County	36	<10	Providence House	Suffolk County	139	10-30
Gery & Emil Eisenberg Residence	Worcester County	80	10-30	Putnam Farm at Danvers	Essex County	84	>30
Goddard House	Norfolk County	119	10-30	RiverCourt Residences	Middlesex County	66	<10
Golden Pond Assisted Living	Middlesex County	173	<10	Robbie's Place	Middlesex County	22	<10
Grove Manor Estates	Norfolk County	70	<10	Rogerson House	Suffolk County	68	<10
Harriett and Ralph Kaplan Estates	Essex County	133	10-30	Ruggles Assisted Living	Suffolk County	UNK	<10
Haverhill Crossings	Essex County	109	<10	Ruth's House	Hampden County	82	<10
Hearthstone at Choate	Middlesex County	25	<10	Scandinavian Living Center	Middlesex County	40	10-30
Heights Crossing	Plymouth County	107	>30	Springhouse	Suffolk County	85	10-30
Heritage at Framingham	Middlesex County	102	<10	Stafford Hill Assisted Living	Plymouth County	89	10-30
Heritage Woods	Hampden County	1115	<10	Standish Village at Lower Mills	Suffolk County	108	>30
Herrick House	Essex County	90	10-30	Stone Hill at Andover	Essex County	109	<10
John Bertram House	Essex County	27	<10	Sunrise at Gardner Park	Essex County	62	<10
Landmark at Monastery Heights	Hampden County	120	10-30	Sunrise of Arlington	Middlesex County	95	>30
Landmark at Ocean View	Essex County	91	>30	Sunrise of Braintree	Norfolk County	79	10-30
Laurelwood at The Pinehills	Plymouth County	83	<10	Sunrise of Burlington	Middlesex County	126	10-30
Life Care Center of Stoneham	Middlesex County	18	<10	Sunrise of Leominster	Worcester County	85	<10
Loomis Lakeside at Reeds Landing	Hampden County	15	<10	Sunrise of Lynnfield	Essex County	94	10-30
Maplewood at Brewster	Barnstable County	153	<10	Sunrise of Norwood	Norfolk County	88	10-30
Maplewood at Weston	Middlesex County	130	<10	Sunrise of Wayland	Middlesex County	74	10-30
Marguerite's House	Essex County	106	<10	Sunrise of Weston	Middlesex County	34	<10
Mason Wright Assisted Living	Hampden County	99	>30	Susan Bailis Assisted Living Community	Suffolk County	136	<10
Methuen Village at Riverwalk Park	Essex County	95	10-30	The Arbors at Stoneham	Middlesex County	89	10-30
Neville Place	Middlesex County	73	<10	The Arbors at Stoughton	Norfolk County	91	>30
New Horizons at Choate	Middlesex County	40	<10	The Arbors at Taunton	Bristol County	87	>30
NewBridge on the Charles	Norfolk County	94	<10	The Arbors at Westfield	Hampden County	90	10-30
Notre Dame du Lac	Worcester County	166	>30	The Branches of Framingham	Middlesex County	104	<10
Orchard Hill	Middlesex County	80	<10	The Branches of Marlboro	Middlesex County	104	<10

1. Staff and residents

Note: This list includes Assisted Living Residences with at least 2 reported COVID-19 cases to date (staff and residents).

The number of cases for a facility relies on the amount of testing conducted; facilities not included on this list may have COVID-19 cases that have not yet been identified.

Some facilities have tested some or all residents only; some have also tested staff. A low number of cases may reflect that not all residents and staff have not been tested, not necessarily low prevalence



Massachusetts Department of Public Health COVID-19 Dashboard – Thursday, April 30, 2020 Assisted Living Residences With 2+ Known COVID Cases (3/3)

Data collected as of 4/3	Maximum Capacity	Number of confirmed		
Facility	County		cases ¹	
The Branches of North Attleboro	Bristol County	104	<10	
The Falls at Cordingly Dam	Middlesex County	93	>30	
The Gables at Winchester	Middlesex County	141	<10	
The Inn at Silver Lake	Plymouth County	93	10-30	
The Linden at Danvers	Essex County	116	<10	
The Linden at Dedham	Norfolk County	113	<10	
The Parc at Harbor View Senior Living	Suffolk County	73	<10	
The Residence at Five Corners	Bristol County	90	<10	
The Residence at Pearl Street	Middlesex County	89	10-30	
The Residence at Vinnin Square	Essex County	88	<10	
The Rubin Home Assisted Living	Essex County	16	<10	
The Saab Residence	Middlesex County	62	<10	
The Woodlands Inn at Edgewood	Essex County	40	<10	
Traditions of Wayland	Middlesex County	81	10-30	
Village at Willow Crossings	Bristol County	118	>30	
Waltham Crossings	Middlesex County	112	>30	
Waterstone at Wellesley	Norfolk County	52	<10	
White Oak Cottages	Norfolk County	24	<10	
Whitney Place at Natick	Middlesex County	106	<10	
Whitney Place at Northborough	Worcester County	83	<10	
Whitney Place at Northbridge	Worcester County	30	<10	
Whitney Place at Sharon	Norfolk County	91	<10	
Windrose at Weymouth	Norfolk County	53	10-30	
Windrose at Woburn	Middlesex County	33	10-30	
Windsor Place of Wilmington	Middlesex County	101	<10	
Wingate Residences at Haverhill	Essex County	69	10-30	
Wingate Residences at Needham	Norfolk County	101	>30	
Wood Haven Senior Living	Middlesex County	58	10-30	
Youville House Assisted Living Residence, Inc.	Middlesex County	143	<10	
Youville Place	Middlesex County	101	10-30	

County		cases ¹
Suffolk County	83	<10

1. Staff and residents

Note: This list includes Assisted Living Residences with at least 2 reported COVID-19 cases to date (staff and residents).

The number of cases for a facility relies on the amount of testing conducted; facilities not included on this list may have COVID-19 cases that have not yet been identified.

Some facilities have tested some or all residents only; some have also tested staff. A low number of cases may reflect that not all residents and staff have not been tested, not necessarily low prevalence Source: Self-reported data from ALRs to Office of Elder Affairs

Massimum Nismala an af



Massachusetts Department of Public Health COVID-19 Dashboard – Thursday, April 30, 2020 Daily nursing home, rest home, assisted living residence and EHS testing program

Mobile Testing Program Key Metrics

		Day before yesterday	Yesterday	Today (planned)
MA National Guard on-site testing of NH, RH, and ALRs	Daily facilities visited	10	10	26
	Total facilities visited to date	443	453	479
	Total unique facilities visited ¹	265	274	293
	Daily tests completed	1,260	1,278	3,311
	Total tests completed to date	20,841	22,119	25,430
EMS on-site testing at EHS facilities ¹	Daily facilities visited	56	59	
	Total facilities visited to date	882	941	
	Daily tests completed	955	1,319	
	Total tests completed to date	10,348	11,667	

1 Data from prior days may change due to adjustments for data quality and data consistency



Massachusetts Department of Public Health COVID-19 Dashboard – Thursday, April 30, 2020 PPE Distribution by Recipient Type and Geography

	Cumulative PPE distribution as of April 30, 2020 at 9:00am	N95s/KN95s	Masks	Gowns	Gloves	Ventilators
PPE Distribution	Nursing home/Senior living	269,365	612,600	53,725	489,100	-
	Hospital	200,560	165,200	21,436	104,000	675
	Community health center	45,270	71,750	8,013	53,400	-
	Local Municipalities (e.g. Fire, Police, Public EMS)	150,779	291,341	126,012	1,072,350	-
Summary –	Public safety (30-day supply)	167,325	-	-	-	-
By Entity Type	EMS (Private)	30,240	24,300	1,668	34,000	-
	Local BOH	10,485	19,500	786	38,000	-
	State agency	45,636	167,384	32,175	1,468,880	-
	Other (e.g. home and pediatric care)	108,567	554,363	50,585	866,154	-
	Total distributions	1,028,227	1,906,438	294,400	4,125,884	675
	Southeastern Massachusetts	241,012	427,435	70,952	713,120	79
	Metro West	219,847	381,712	51,910	375,180	136
	Western Massachusetts	164,593	307,842	51,448	327,530	60
PPE Distribution	Central Massachusetts	146,820	269,267	43,573	457,450	79
Summary – By Region	Metro Boston	98,042	131,100	23,036	468,492	204
	Northeastern Massachusetts	116,617	228,198	23,134	337,932	117
	State agency	41,296	160,884	30,347	1,446,180	-
	Total distributions	1,028,227	1,906,438	294,400	4,125,884	675



Massachusetts Department of Public Health COVID-19 Dashboard – Thursday, April 30, 2020 PPE Distribution by Recipient Type and Geography

Region	Entity	N95s/KN95s	Masks	Gowns	Gloves	Ventilators	Region	Entity	N95s/KN95s	Masks	Gowns	Gloves	Ventilators
	Nursing home/Senior living	269365	612600	53725	489100	0		Nursing home/Senior living	35540	612600	53725	489100	0
	Hospital	200560	165200	21436	104000	675	Central Massachusetts	Hospital	22960	165200	21436	104000	675
	Community health center	45270	71750	8013	53400	0		Community health center	8420	71750	8013	53400	0
	Local municilapities ¹	150779	291341	126012	1072350	0		Local municilapities ¹	41005	291341	126012	1072350	0
Massachusetts	Public safety (30 day supply)	167325	0	0	0	0		Public safety (30 day supply)	14450	0	0	0	0
	EMS (Private)	30240	24300	1668	34000	0		EMS (Private)	3800	24300	1668	34000	0
	Local BOH	10485	19500	786	38000	0		Local BOH	1340	19500	786	38000	0
	State agency	45636	167384	32175	1468880	0		State agency	0	167384	32175	1468880	0
	Other (e.g. home and pediatric care)	108567	554363	50585	866154	0		Other (e.g. home and pediatric care)	19305	554363	50585	866154	0
	Total	1028227	1906438	294400	4125884	675		Total	146820	1906438	294400	4125884	675
	Nursing home/Senior living	72780	134900	17812	169400	0		Nursing home/Senior living	14550	134900	17812	169400	0
	Hospital	51200	42400	7370	47000	79		Hospital	31950	42400	7370	47000	79
	Community health center	8030	9200	285	2400	0		Community health center	9640	9200	285	2400	0
.	Local municilapities ¹	36241	63005	30202	193720	0	_	Local municilapities ¹	17117	63005	30202	193720	0
Southeastern Massachusetts	Public safety (30 day supply)	37800	0	0	0	0	Metro Boston	Public safety (30 day supply)	6455	0	0	0	0
Massachusells	EMS (Private)	3360	2600	186	8000	0	_	EMS (Private)	5000	2600	186	8000	0
	Local BOH	320	2000	96	6000	0	_	Local BOH	3720	2000	96	6000	0
	State agency	1720	1400	280	3800	0	-	State agency	1200	1400	280	3800	0
	Other (e.g. home and pediatric care)	29561	171930	14721	282800	0		Other (e.g. home and pediatric care)	8410	171930	14721	282800	0
	Total	241012	427435	70952	713120	79		Total	98042	427435	70952	713120	79
	Nursing home/Senior living	65350	129500	11680	84000	0	Northeastern Massachusetts	Nursing home/Senior living	34285	129500	11680	84000	0
	Hospital	43720	27400	4374	2000	136		Hospital	24570	27400	4374	2000	136
	Community health center	12140	14350	2154	6000	0		Community health center	1680	14350	2154	6000	0
	Local municilapities ¹	20551	65402	21928	120180	0		Local municilapities ¹	9967	65402	21928	120180	0
Metro West	Public safety (30 day supply)	42785	0	0	0	0		Public safety (30 day supply)	32820	0	0	0	0
	EMS (Private)	7520	8600	240	0	0		EMS (Private)	1520	8600	240	0	0
	Local BOH	1320	9500	0	6000	0		Local BOH	1600	9500	0	6000	0
	State agency	1420	1800	1390	1500	0		State agency	0	1800	1390	1500	0
	Other (e.g. home and pediatric care)	25041	125160	10144	155500	0		Other (e.g. home and pediatric care)	10175	125160	10144	155500	0
	Total	219847	381712	51910	375180	136		Total	116617	381712	51910	375180	136
	Nursing home/Senior living	46860	114350	9472	67800	0		Nursing home/Senior living	0	114350	9472	67800	0
	Hospital	26160	30700	4004	0	60	State agency	Hospital	0	30700	4004	0	60
	Community health center	5360	10100	990	11000	0		Community health center	0	10100	990	11000	0
	Local municilapities ¹	25898	70642	26282	129180	0		Local municilapities ¹	0	70642	26282	129180	0
Western	Public safety (30 day supply)	33015	0	0	0	0		Public safety (30 day supply)	0	0	0	0	0
Massachusetts	EMS (Private)	9040	6900	942	16000	0		EMS (Private)	0	6900	942	16000	0
	Local BOH	2185	2000	300	5000	0		Local BOH	0	2000	300	5000	0
	State agency	0	0	50	200	0	_	State agency	41296	0	50	200	0
	Other (e.g. home and pediatric care)	16075	73150	9408	98350	0	_	Other (e.g. home and pediatric care)	0	73150	9408	98350	0
	Total	164593	307842	51448	327530	60	_	Total	41296	307842	51448	327530	60

Note: Total distributions include those from DPH and MEMA. Those state agencies which are not linked to specific geographies are tagged as state agencies