

Overview

This COVID-19 dashboard presents data in an easy to interpret way and enhances the information provided in the previous daily reports with trends and situational insights into the epidemic. While this dashboard includes the same information from the daily reports, it presents new visuals of data and displays trends over time.

Newly Reported Cases Today

1,590

Percent of All Cases Currently Hospitalized

7%

Confirmed Cases

54,938

Count of Cases Currently in ICU

1,077

Newly Reported Deaths Today

169

New Tests Reported Today

9,255

Deaths of Confirmed COVID-19 Cases

2,899

Total Tests Performed

236,100

Data Sources: COVID-19 Data provided by the Bureau of Infectious Disease and Laboratory Sciences, the Registry of Vital Records and Statistics, and MDPH survey of hospitals (hospital survey data are self-reported); Tables and Figures created by the Office of Population Health.



Table of Contents

Daily and Cumulative Confirmed Cases	Page 3
Daily and Cumulative Confirmed Cases	Page 4
Cases and Case Growth by County	Page 5
Prevalence by County	Page 6
Daily and Cumulative COVID-19 Hospitalizations	Page 7
Daily and Cumulative Deaths	Page 8
Cases and Case Rate by Age Group	Page 9
Hospitalizations & Hospitalization Rate by Age Group	Page 10
Deaths and Death Rate by Age Group	Page 1
Deaths and Death Rate by County	Page 12
Deaths by Sex, i revious hospitalization, & officerrying Conditions	aye 1,
Cases, Hospitalizations, & Deaths by Race/Ethnicity	Page 1
COVID-19 Cases in Long-Term Care (LTC) Facilities	Page 1!
Total Hospital Capacity by Region	Page 10
COVID Patient Census by Hospital	Page 17
Nursing Homes, Rest Homes, and Skilled Nursing Facilities with 2+ Known COVID Cases	Page 19
Assisted Living Residences with 2+ Known COVID Cases	Page 2
Daily Nursing Home, Rest Home, and Assisted Living Residence Testing ProgramProgram	Page 2
PPE Distribution by Recipient Type and Geography	Page 2

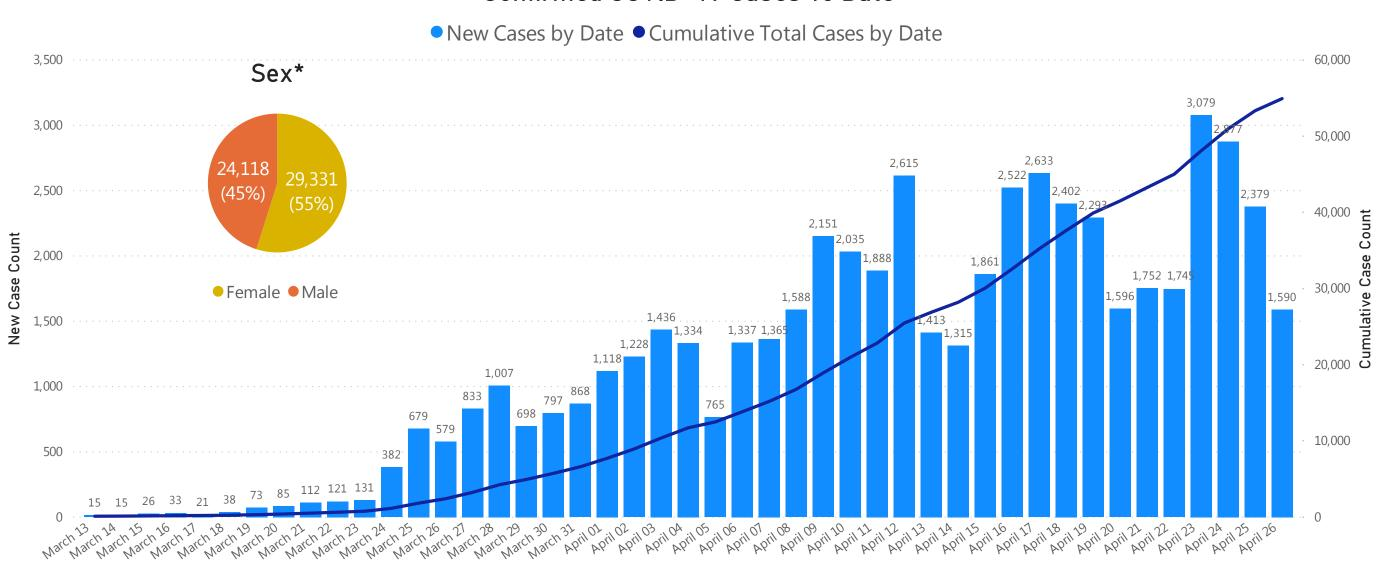


Massachusetts Department of Public Health COVID-19 Dashboard -

Sunday, April 26, 2020

Daily and Cumulative Confirmed Cases

Confirmed COVID-19 Cases To Date

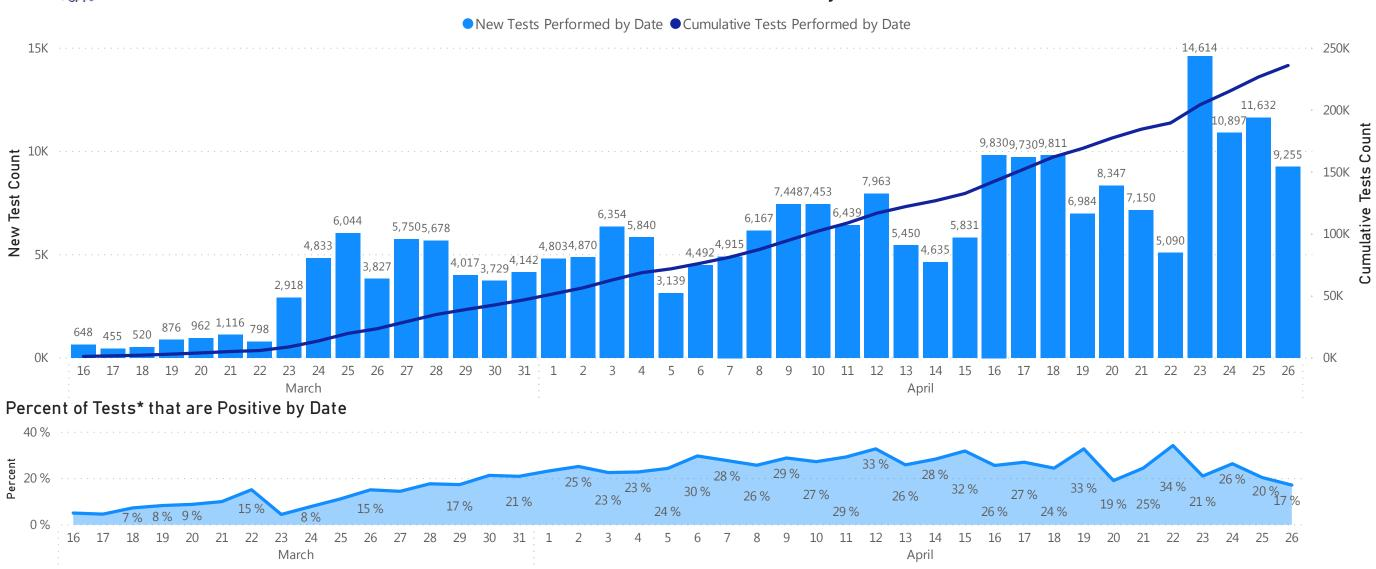


Data Sources: COVID-19 Data provided by the Bureau of Infectious Disease and Laboratory Sciences; Tables and Figures created by the Office of Population Health. Note: all data are cumulative and current as of 10:00am on the date at the top of the page; *Excludes unknown values



Testing by Date

Number of Tests* Performed by Date



Data Sources: COVID-19 Data provided by the Bureau of Infectious Disease and Laboratory Sciences; Tables and Figures created by the Office of Population Health.

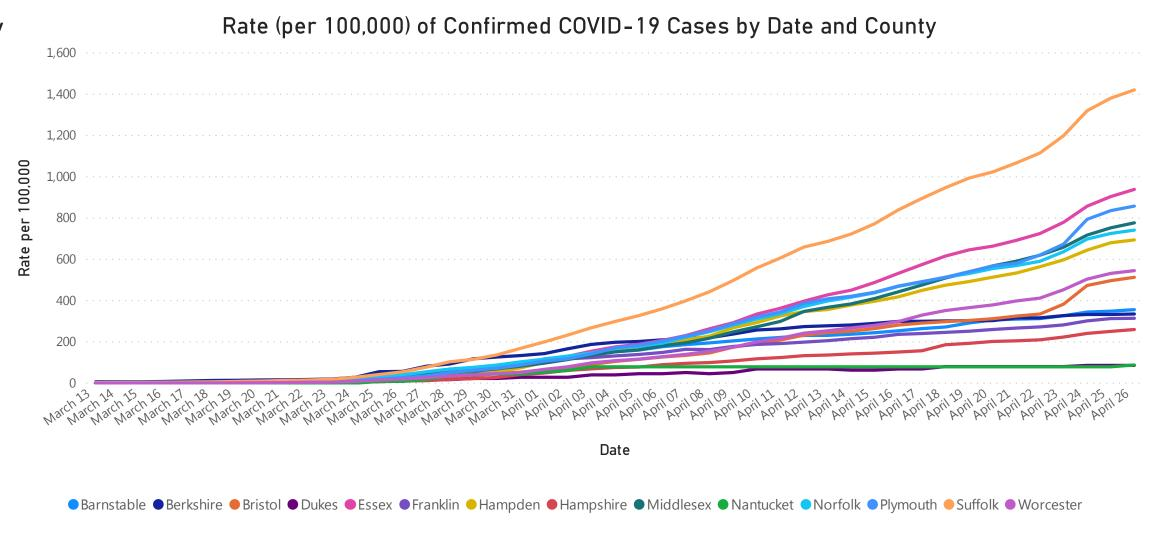
Note: all data are cumulative and current as of 10:00am on the date at the top of the page; *The on-site mobile testing (nursing homes, assisted living residence, etc.)program launched as a pilot on 3/31, increasing daily capacity throughout the first week of April, and began testing at full facilities on April 9th.



Cases and Case Growth by County

Count by County

County Count Middlesex 12,648 Suffolk 11,543 7,489 Essex Norfolk 5,288 4,572 Worcester Plymouth 4,495 Hampden 3,295 2,923 Bristol 807 Unknown Barnstable 772 Berkshire 428 Hampshire 427 Franklin 226 Dukes 15 Nantucket 10 54,938 **Total**



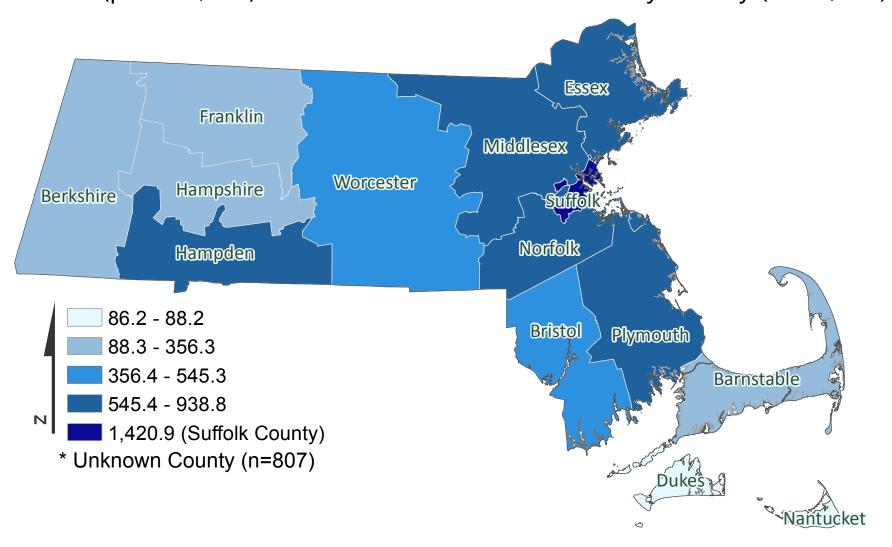
Data Sources: COVID-19 Data provided by the Bureau of Infectious Disease and Laboratory Sciences; County Population Estimates 2011-2018: Small Area Population Estimates 2011-2020, version 2018, Massachusetts Department of Public Health, Bureau of Environmental Health; Tables and Figures created by the Office of Population Health. 5

Note: all data are cumulative and current as of 10:00am on the date at the top of the page.



Massachusetts Department of Public Health COVID-19 Dashboard - Sunday, April 26, 2020 **Prevalence by County**

Rate (per 100,000) of Confirmed COVID-19 Cases by County (n=54,938)*

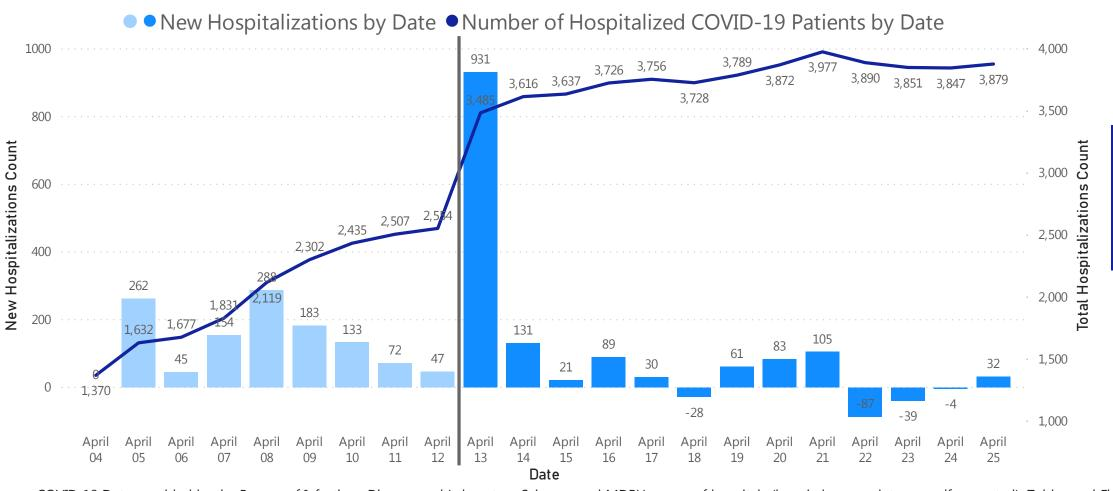


Data Sources: COVID-19 Data provided by the Bureau of Infectious Disease and Laboratory Sciences; Map created by the Office of Population Health; County Population Estimates 2011-2018: Small Area Population Estimates 2011-2020, version 2018, Massachusetts Department of Public Health, Bureau of Environmental Health; Note: All data are cumulative and current as of 10:00 am on the date at the top of the page.



Daily and Cumulative COVID-19 Hospitalizations

Patients Reported as Hospitalized* with COVID-19 by Date



COVID-19 Cases Currently Hospitalized

3,879

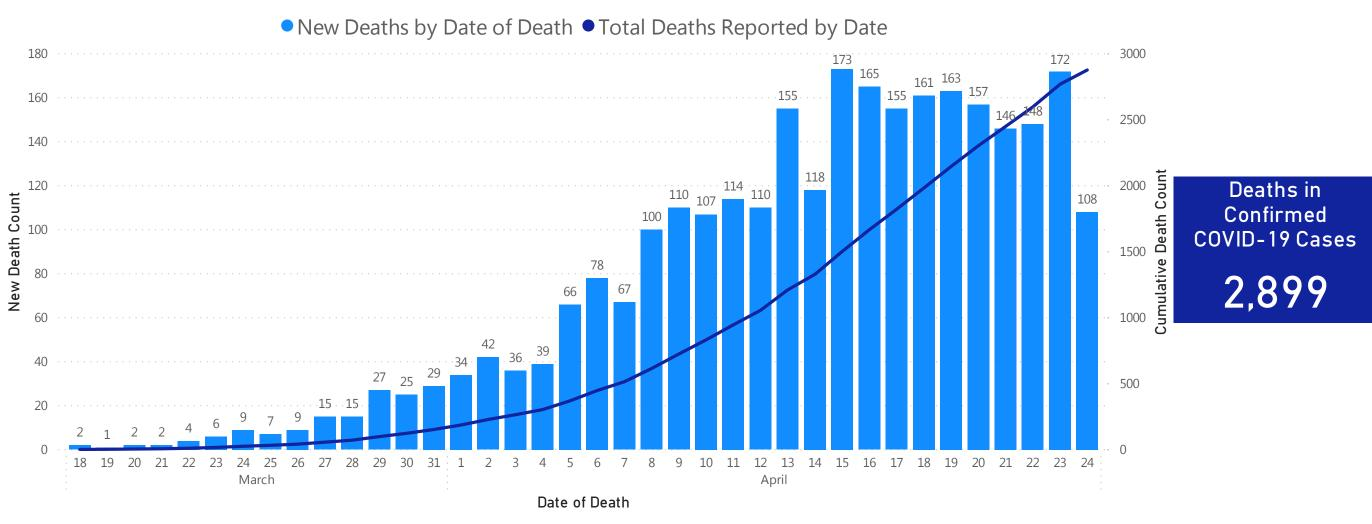
Data Sources: COVID-19 Data provided by the Bureau of Infectious Disease and Laboratory Sciences and MDPH survey of hospitals (hospital survey data are self-reported); Tables and Figures created by the Office of Population Health.

Notes: data are current as of 12:00pm on the date at the top of the page; *prior to 4/13 only confirmed cases were included in the hospitalization count data (light blue bars); starting 4/13 both confirmed and suspected cases are included (dark blue bars)



Daily and Cumulative Deaths

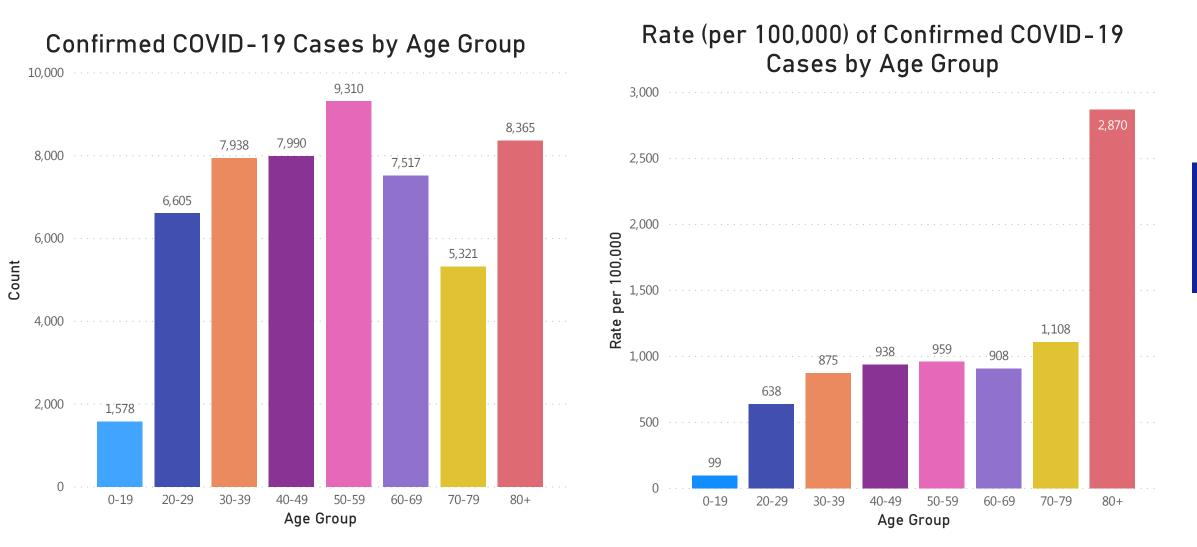
Deaths* in Confirmed COVID-19 Cases by Date of Death



Data Sources: COVID-19 Data provided by the Bureau of Infectious Disease and Laboratory Sciences and the Registry of Vital Records and Statistics; Tables and Figures created by the Office of Population Health Note: all data are cumulative and current as of 10:00am on the date at the top of the page; *Counts on the trend chart do not match total number of deaths reported, as there is a several day lag in reporting by date of death.



Cases and Case Rate by Age Group

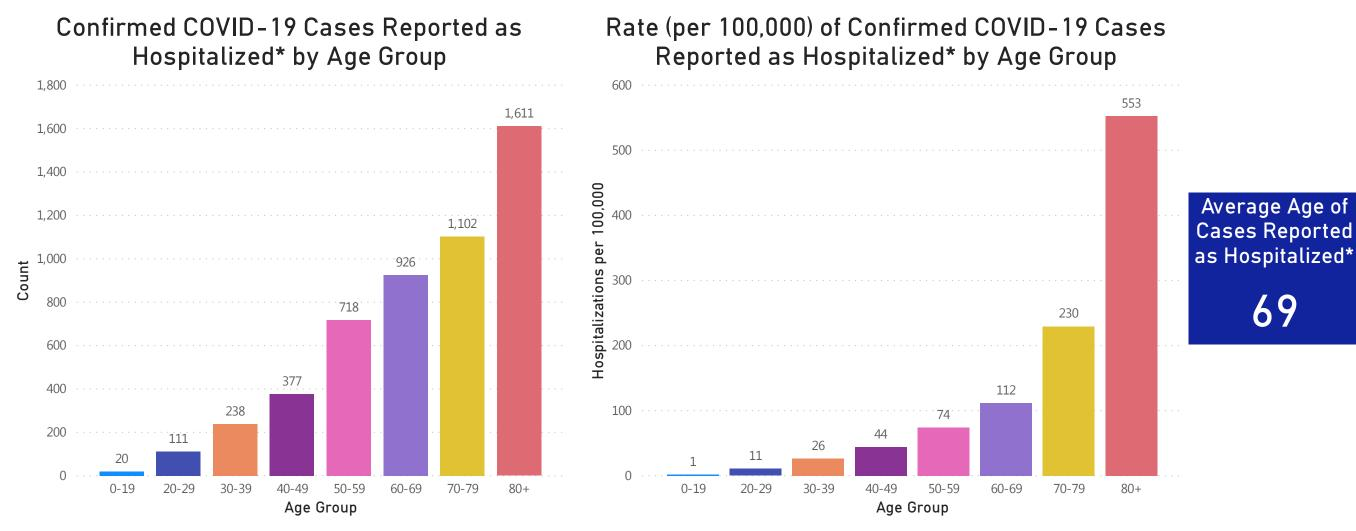


Average age of COVID-19 Cases

Data Sources: COVID-19 Data provided by the Bureau of Infectious Disease and Laboratory Sciences, Population Estimates 2011-2018: Small Area Population Estimates 2011-2020, version 2018; Tables and Figures created by the Office of Population Health.



Hospitalizations & Hospitalization Rate by Age Group

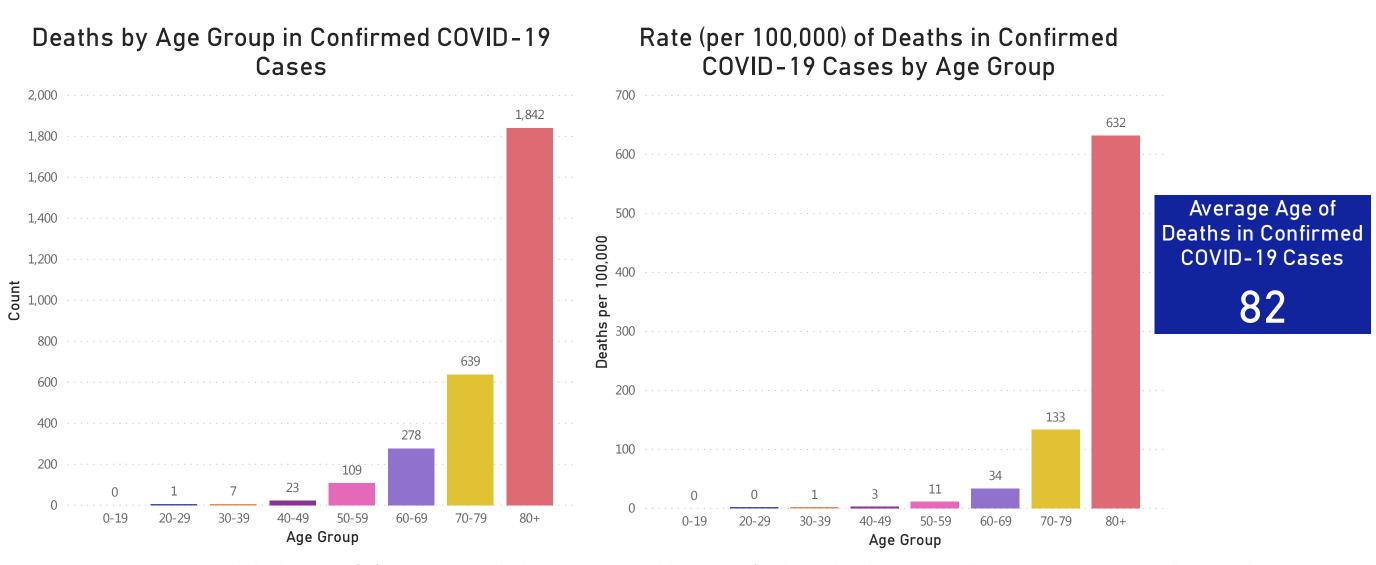


Data Sources: COVID-19 Data provided by the Bureau of Infectious Disease and Laboratory Sciences; Population Estimates 2011-2018: Small Area Population Estimates 2011-2020, version 2018; ; Tables and Figures created by the Office of Population Health.

Notes: all data are cumulative and current as of 10:00am on the date at the top of the page; *Hospitalization refers to status at any point in time, not necessarily the current status of the patient, demographic data on hospitalized patients collected retrospectively; analysis does not include all hospitalized patients and may not add up to data totals from hospital surveys



Deaths and Death Rate by Age Group

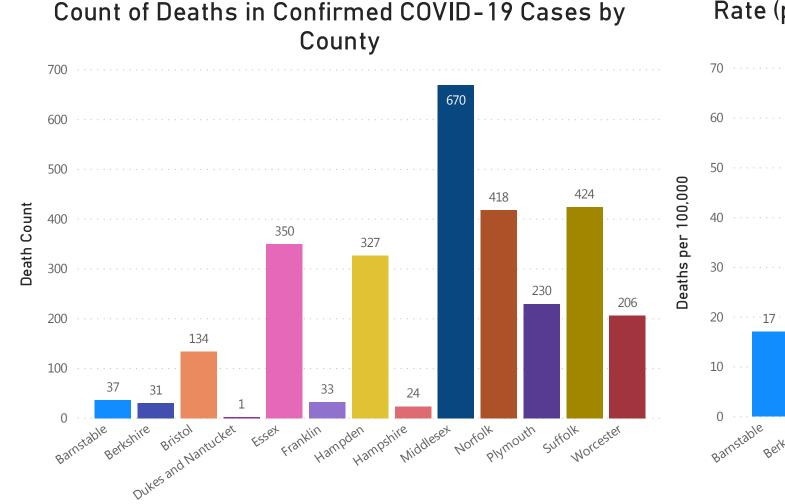


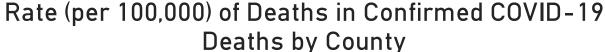
Data Sources: COVID-19 Data provided by the Bureau of Infectious Disease and Laboratory Sciences and the Registry of Vital Records and Statistics; Population Estimates 2011-2018: Small Area Population Estimates 2011-2020, version 2018; Tables and Figures created by the Office of Population Health. 11

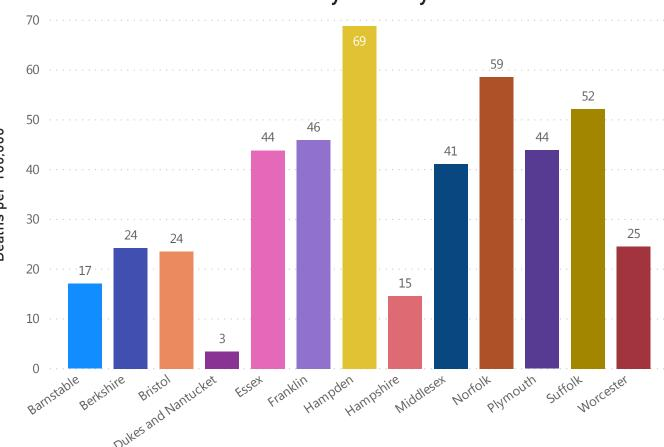
Note: all data are cumulative and current as of 10:00am on the date at the top of the page



Deaths and Death Rate by County







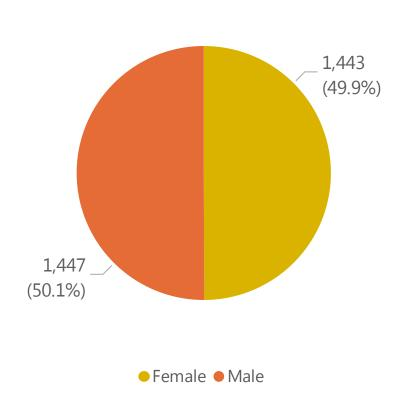
Data Sources: COVID-19 Data provided by the Bureau of Infectious Disease and Laboratory Sciences; County Population Estimates 2011-2018: Small Area Population Estimates 2011-2020, version 2018, Massachusetts Department of Public Health, Bureau of Environmental Health; Tables and Figures created by the Office of Population Health.

Note: all data are cumulative and current as of 10:00am on the date at the top of the page

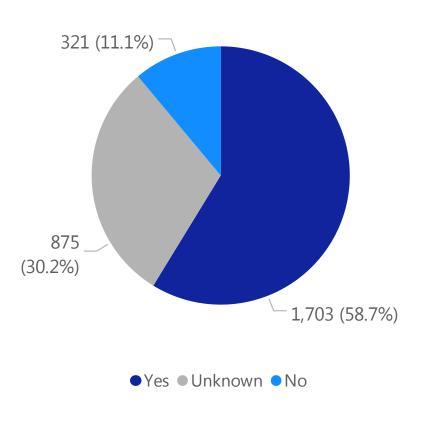


Deaths by Sex, Previous Hospitalization, & Underlying Conditions

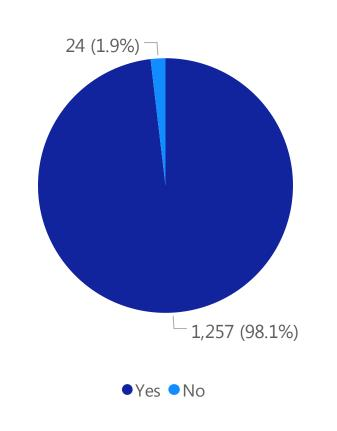
Deaths by Sex+



Deaths with a Previous Hospitalization*



Deaths** with Underlying Conditions



Data Sources: COVID-19 Data provided by the Bureau of Infectious Disease and Laboratory Sciences and the Registry of Vital Records and Statistics; Demographic data on hospitalized patients collected retrospectively; analysis does not include all hospitalized patients and may not add up to data totals from hospital survey; Tables and Figures created by the Office of Population Health.

Note: all data are cumulative and current as of 10:00am on the date at the top of the page; *Hospitalized at any point in time, not necessarily the current status; **Only includes data from deaths following completed investigation, figures are updates as additional investigations are completed; + Excludes unknown values

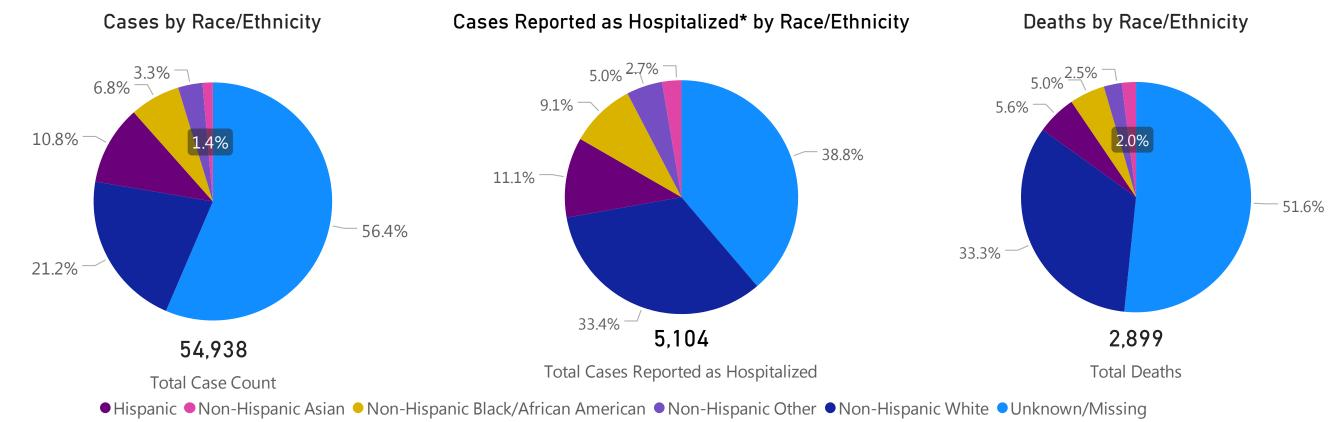


Cases, Hospitalizations, & Deaths by Race/Ethnicity

The following caveats apply to these data:

- 1. Information on race and ethnicity is collected and reported by laboratories, healthcare providers and local boards of health and may or may not reflect self-report by the individual case.
- 2. If no information is provided by any reporter on a case's race or ethnicity, DPH classifies it as missing.
- 3. A classification of unknown indicates the reporter did not know the race and ethnicity of the individual, the individual refused to provide information, or that the originating system does not capture the information.
- 4. Other indicates multiple races or that the originating system does not capture the information.

Note: COVID-19 testing is currently conducted by dozens of private labs, hospitals, and other partners and the Department of Public Health is working with these organizations and to improve data reporting by race and ethnicity, to better understand where, and on whom, the burden of illness is falling so the Commonwealth can respond more effectively. On 4/8, the Commissioner of Public Health issued an Order related to collecting complete demographic information for all confirmed and suspected COVID-19 patients.



Data Sources: COVID-19 Data provided by the Bureau of Infectious Disease and Laboratory Sciences and the Registry of Vital Records and Statistics; Demographic data on hospitalized patients collected retrospectively; analysis does not include all hospitalized patients and may not add up to data totals from hospital survey; Tables and Figures created by the Office of Population Health.

Note: all data are cumulative and current as of 10:00am on the date at the top of the page: *Hospitalization refers to status at any point in time, not necessarily the current status of the page: *Hospitalization refers to status at any point in time, not necessarily the current status of the page: *Hospitalization refers to status at any point in time.

Note: all data are cumulative and current as of 10:00am on the date at the top of the page; *Hospitalization refers to status at any point in time, not necessarily the current status of the patient/demographic data on hospitalized patients collected retrospectively; analysis does not include all hospitalized patients and may not add up to data totals from hospital surveys



COVID-19 Cases in Long-Term Care (LTC) Facilities

Residents/Healthcare
Workers of Long-Term Care
Facilities with COVID-19

10,031

Long-Term Care Facilities
Reporting At Least One Case
of COVID-19

303

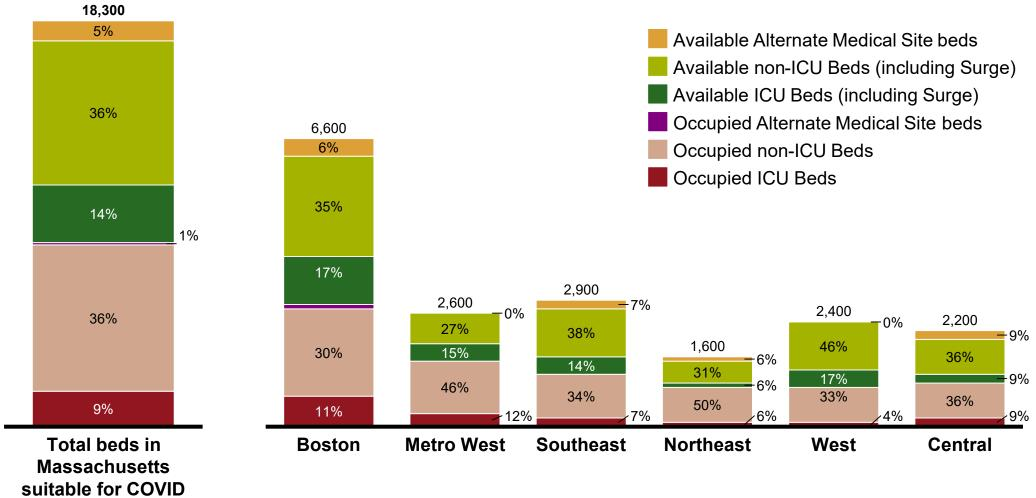
COVID-19 Deaths Reported in Long-Term Care Facilities

1,632



Total Hospital Capacity by Region

Data collected as of 4/25/2020 5:00pm



Occupancy/ availability as reported by hospitals to DPH.



COVID Patient Census by Hospital (1/2)

Data collected as of 4/25/2020 5:00pm

		Hospitalized Total COVID	
	Hospital county	patients - suspected and	Hospitalized COVID Patients in
Hospital Name	and zip code	confirmed (including ICU)	ICU - suspected and confirmed
Addison Gilbert Hospital	Essex - 01930	0	0
Anna Jaques Hospital	Essex - 01950	25	3
Athol Memorial Hospital	Worcester - 01331	0	0
Baystate Franklin Medical Center	Franklin - 01301	4	1
Baystate Medical Center	Hampden - 01199	139	13
Baystate Noble Hospital	Hampden - 01085	7	0
Berkshire Medical Center	Berkshire - 01201	8	4
Beth Israel Deaconess Hospital - Milton	Norfolk - 02186	62	9
Beth Israel Deaconess Hospital - Needham	Norfolk - 02492	21	5
Beth Israel Deaconess Hospital - Plymouth	Plymouth - 02360	49	6
Beth Israel Deaconess Medical Center	Suffolk - 02215	256	105
Beverly Hospital	Essex - 01915	89	10
Boston Childrens Hospital	Suffolk - 02115	12	5
Boston Medical Center	Suffolk - 02118	269	61
Brigham and Womens - Faulkner	Suffolk - 02130	80	7
Brigham and Womens Hospital	Suffolk - 02115	199	97
Brockton Hospital	Plymouth - 02302	84	11
Cambridge Hospital	Middlesex - 02139	91	18
Cape Cod Hospital	Barnstable - 02601	15	5
Carney Hospital	Suffolk - 02124	89	15
Clinton Hospital	Worcester- 01510	2	0
Cooley Dickinson Hospital	Hampshire - 01060	10	4
Emerson Hospital	Middlesex - 01742	38	4
Fairview Hospital	Berkshire - 01230	3	0
Falmouth Hospital	Barnstable - 02540	10	5
Good Samaritan Medical Center	Plymouth - 02301	95	11
Harrington Hospital	Worcester - 01550	7	2
Health Alliance-Leominster	Worcester - 01453	18	3
Heywood Hospital	Worcester - 01440	11	4
Holy Family Hospital	Essex - 01844	56	24
Holyoke Hospital	Hampden - 01040	41	8
Lahey Hospital Burlington	Middlesex - 01805	137	60
Lahey Hospital Peabody	Essex - 01960	0	0



COVID Patient Census by Hospital (2/2)

Data collected as of 4/25/2020 5:00pm

Hospital Name	Hospital county and zip code	Hospitalized Total COVID patients - suspected and confirmed (including ICU)	Hospitalized COVID Patients in ICU - suspected and confirmed
Lawrence General Hospital	Essex - 01841	66	20
Lowell General Hospital	Middlesex - 01854	87	31
Marlborough Hospital	Middlesex - 01752	18	7
Marthas Vineyard Hospital	Dukes - 02557	0	0
Massachusetts General Hospital	Suffolk - 02114	452	172
Melrose Wakefield Hospital	Middlesex - 02176	45	10
Mercy Medical Center	Hampden - 01104	40	7
Merrimack Valley Hospital	Essex - 01830	0	0
MetroWest Medical Center Framingham	Middlesex - 01702	29	14
MetroWest Medical Center Natick	Middlesex - 01760	17	3
Milford Regional Medical Center	Worcester - 01757	45	7
Morton Hospital	Bristol - 02780	80	17
Mount Auburn Hospital	Middlesex - 02138	82	10
Nantucket Cottage Hospital	Nantucket - 02554	0	0
Nashoba Valley Medical Center	Middlesex - 01432	0	0
New England Baptist Hospital	Suffolk - 02120	0	0
Newton-Wellesley Hospital	Middlesex - 02462	94	17
North Shore Medical Center Salem	Essex - 01970	120	22
Norwood Hospital	Norfolk - 02062	39	10
Saint Vincent Hospital	Worcester - 01608	60	12
Saints Memorial Medical Center	Middlesex - 01852	3	0
South Shore Hospital	Norfolk - 02190	145	26
Southcoast Charlton Memorial Hospital	Bristol - 02720	30	9
St Annes Hospital	Bristol - 02721	4	0
St Elizabeths Medical Center	Suffolk - 02135	57	20
St Lukes Hospital	Bristol - 02740	63	10
Sturdy Memorial Hospital	Bristol - 02703	32	7
Tobey Hospital	Plymouth - 02571	12	3
Tufts Medical Center	Suffolk - 02111	91	61
UMass Memorial-Memorial Campus	Worcester - 01605	66	24
UMass Memorial-University Campus	Worcester - 01655	104	51
Winchester Hospital	Middlesex - 01890	63	7
Baystate Wing Hospital	Hampden - 01069	8	0



Nursing Homes, Rest Homes, and Skilled Nursing Facilities With 2+ Known COVID Cases (1/5)

		Total	Number of
		Licensed	confirmed
Facility	County	Beds	cases ¹
16 Acres Healthcare Center	Hampden County	120	>30
Aberjona Nursing Center	Middlesex County	123	10-30
Academy Manor	Essex County	174	10-30
Advinia Care	Essex County	123	>30
Advinia Care at Wilmington	Middlesex County	142	>30
Advocate Health Care	Suffolk County	190	>30
Agawam Health Care	Hampden County	176	<10
Alden Court Nursing Care & Rehab	Bristol County	142	<10
Alliance Health at Abbott	Essex County	55	10-30
Alliance Health at Baldwinville	Worcester County	94	>30
Alliance Health at Braintree	Norfolk County	101	>30
Alliance Health at Marina Bay	Norfolk County	167	10-30
Alliance Health at Rosewood	Essex County	135	>30
Alliance Health at West Acres	Plymouth County	130	>30
Armenian Nursing & Rehab Center	Suffolk County	83	10-30
Atria Longmeadow Place	Middlesex County	114	<10
Attleboro Health Care	Bristol County	120	>30
Bay Path	Plymouth County	120	<10
Baypointe Rehab Center	Plymouth County	169	>30
Bear Hill Rehabilitation and Nursing Center	Middlesex County	169	>30
Bear Mountain Healthcare at Andover	Essex County	135	10-30
Bear Mountain Healthcare at Reading	Middlesex County	123	>30
Bear Mountain Healthcare at Sudbury	Middlesex County	142	<10
Bear Mountain Healthcare at Worcester	Worcester County	173	10-30
Beaumont Rehab & Skilled Nursing Center - Natick	Middlesex County	53	>30
Beaumont Rehabilitation and Skilled Nursing Center - Northborough	Worcester County	96	10-30
Beaumont Rehabilitation and Skilled Nursing Center - Northbridge	Worcester County	154	>30
Beaumont Rehabilitation and Skilled Nursing Center - Westborough	Worcester County	152	>30
Beaumont at University Campus	Worcester County	164	10-30
Belmont Manor Nursing Home	Middlesex County	156	>30

		Total	Number of
		Licensed	confirmed
Facility	County	Beds	cases ¹
Belvidere Health Center	Middlesex County	115	<10
Benchmark SNR Living at the Commons	Middlesex County	81	<10
Benjamin Healthcare Center	Suffolk County	205	>30
Bethany Skilled Nursing Facility	Middlesex County	169	<10
Blair House of Milford	Worcester County	73	<10
Blaire House at Tewksbury Assisted Living	Middlesex County	35	>30
Blaire House of Worcester	Worcester County	75	10-30
Blue Hills Health and Rehab Stoughton	Norfolk County	92	>30
Blueberry Hill Rehabilitation and Healthcare Center	Essex County	132	10-30
Bostonian Nursing and Rehab	Suffolk County	121	<10
Bourne Manor Extended Care Facility	Barnstable County	142	<10
Braintree Manor HealthCare	Norfolk County	177	10-30
Brandon Woods Dartmouth	Bristol County	118	>30
Briarwood Rehabilitation & Healthcare Center	Norfolk County	120	>30
Bridges by Epoch at Westford	Middlesex County	56	<10
Brighton House Rehabiliation & Nursing Center	Suffolk County	78	10-30
Brockton Health Center	Plymouth County	123	>30
Brush Hill Care Center	Norfolk County	160	10-30
Buckley-Greenfield Healthcare Center	Franklin County	120	>30
Cambridge Rehab & Nursing Center	Middlesex County	83	>30
Campion Health & Wellness, Inc.	Middlesex County	70	<10
Cape Heritage Rehab and Health Care Center	Barnstable County	123	<10
CareOne at Brookline	Norfolk County	120	>30
CareOne at Concord	Middlesex County	135	>30
CareOne at Essex Park	Essex County	202	>30
CareOne at Holyoke	Hampden County	164	>30
CareOne at Lexington	Middlesex County	211	>30
CareOne at Lowell	Middlesex County	160	>30
CareOne at Millbury	Worcester County	154	>30
CareOne at Newton	Middlesex County	202	>30

Source: MAVEN

^{1.} Staff and residents



Nursing Homes, Rest Homes, and Skilled Nursing Facilities With 2+ Known COVID Cases (2/5)

Facility	County	Total Licensed Beds	Number of confirmed cases ¹
CareOne at Northampton	Hampshire County	125	>30
CareOne at Peabody	Essex County	150	>30
CareOne at Randolph	Norfolk County	168	>30
CareOne at Redstone	Hampden County	254	10-30
CareOne at Weymouth	Norfolk County	154	>30
CareOne at Wilmington	Middlesex County	132	>30
Carleton-Willard Village	Middlesex County	179	<10
Carlyle House	Middlesex County	55	>30
Casa de Ramana Rehabiliation Center	Middlesex County	124	>30
Cedar View Rehabilitation and Healthcare Center	Essex County	106	>30
Center for Extended Care at Amherst	Hampshire County	134	<10
Chapin Center	Hampden County	160	>30
Charlene Manor & Extended Care Facility	Franklin County	123	10-30
Chestnut Woods Rehab	Essex County	88	10-30
Chetwynde Healthcare	Middlesex County	75	10-30
Christopher House of Worcester	Worcester County	156	<10
Coleman House	Worcester County	22	10-30
Colony Center for Health & Rehabilitation	Plymouth County	92	>30
Commons Residence at Orchard Cove	Norfolk County	45	>30
Copley at Stoughton	Norfolk County	123	<10
Countryside Health Care of Milford	Worcester County	109	<10
Courtyard Nursing Care Center	Middlesex County	224	>30
D'Youville Senior Care	Middlesex County	208	10-30
Day Brook Village Senior Living	Hampden County	92	>30
Dedham Healthcare	Norfolk County	145	10-30
Den-Mar Health and Rehab Center	Essex County	76	<10
Dexter House Healthcare	Middlesex County	130	10-30
East Longmeadow Skilled Nursing Center	Hampden County	119	>30
Eastpointe Rehabilitation	Suffolk County	195	>30
Eliot Center for Health and Rehab	Middlesex County	114	>30

	1 1	
	Licensed	confirmed
County	Beds	cases ¹
Norfolk County	84	>30
Middlesex County	169	>30
Berkshire County	146	<10
Worcester County	160	10-30
Bristol County	133	10-30
Middlesex County	164	>30
Essex County	101	>30
Hampden County	100	10-30
Middlesex County	36	10-30
Norfolk County	142	10-30
Plymouth County	142	10-30
Bristol County	142	<10
Essex County	120	10-30
Middlesex County	73	10-30
Norfolk County	154	>30
Hampden County	123	10-30
Hampden County	124	<10
Hampden County	164	>30
Hampshire County	120	10-30
Worcester County	113	>30
Essex County	120	>30
Barnstable County	132	<10
Middlesex County	84	<10
Essex County	180	>30
Essex County	57	10-30
Worcester County	141	>30
Norfolk County	138	>30
Hampden County	200	>30
Suffolk County	120	>30
Worcester County	82	<10
	Norfolk County Middlesex County Berkshire County Worcester County Middlesex County Middlesex County Essex County Hampden County Middlesex County Norfolk County Plymouth County Bristol County Essex County Middlesex County Middlesex County Middlesex County Hampden County Hampden County Hampden County Hampden County Hampden County Hampden County Worcester County Sesex County Middlesex County Essex County Essex County Middlesex County Middlesex County Essex County Essex County Hampden County Middlesex County Essex County Essex County Essex County Essex County Essex County Urcester County Hampden County Norfolk County Hampden County Suffolk County	CountyBedsNorfolk County84Middlesex County169Berkshire County146Worcester County160Bristol County133Middlesex County164Essex County101Hampden County100Middlesex County142Plymouth County142Bristol County142Essex County120Middlesex County73Norfolk County154Hampden County123Hampden County124Hampden County164Hampshire County120Worcester County113Essex County120Barnstable County132Middlesex County132Middlesex County132Middlesex County132Middlesex County140Essex County180Essex County141Norfolk County138Hampden County138Hampden County200Suffolk County120

Number of

Staff and residents



Nursing Homes, Rest Homes, and Skilled Nursing Facilities With 2+ Known COVID Cases (3/5)

Total Number of

		iotai	itallibei oi
		Licensed	confirmed
Facility	County	Beds	cases ¹
Lafayette Rehab & Skilled Nursing	Essex County	65	10-30
Laurel Ridge Rehab and Skilled Care Center	Suffolk County	120	<10
Ledgewood Skilled Nursing and Rehabilitation Center	Essex County	123	10-30
Leonard Florence Center for Living	Suffolk County	100	10-30
Life Care Center of Attleboro	Bristol County	123	10-30
Life Care Center of Merrimack Valley	Middlesex County	124	>30
Life Care Center of Plymouth	Plymouth County	150	<10
Life Care Center of Raynham	Bristol County	154	>30
Life Care Center of Stoneham	Middlesex County	94	10-30
Life Care Center of Wilbraham	Hampden County	123	10-30
Life Care Center of the North Shore	Essex County	123	>30
Life Care Center of the South Shore	Plymouth County	117	<10
LifeCare Center of West Bridgewater	Plymouth County	150	10-30
Lifecare Center of Nashoba Valley	Middlesex County	120	>30
Lighthouse Nursing Care Center	Suffolk County	123	>30
Loomis Lakeside at Reeds Landing	Hampden County	15	10-30
Lydia Taft House	Worcester County	53	<10
MI Nursing and Restorative Center	Essex County	250	>30
Madonna Mannor Nursing Home	Bristol County	129	>30
Maples Rehab & Nursing Center	Norfolk County	144	<10
Maplewood Rehab and Nursing	Essex County	120	<10
Marian Manor	Suffolk County	355	10-30
Marist Hill Nursing & Rehabilitation Center	Middlesex County	123	>30
Marlborough Hills Rehab & Healthcare Center	Middlesex County	196	10-30
Mary Ann Morse Nursing & Rehab Center	Middlesex County	124	>30
Masconomet Healthcare Center	Essex County	123	>30
Mattapan Health and Rehab	Suffolk County	85	10-30
Mayflower Place Nursing and Rehab West Yarmouth	Barnstable County	72	<10
Meadow Green Rehabilitation and Nursing Cente	Middlesex County	123	>30
Medford Rehabilitation & Nursing Center	Middlesex County	142	10-30
L-ff			

		Total	Number of
		Licensed	confirmed
Facility	County	Beds	cases ¹
Medway Country Manor Skilled Nursing & Rehab	Norfolk County	123	10-30
Melrose Healthcare	Middlesex County	106	10-30
Milford Center	Worcester County	135	>30
Mont Marie Rehabilitation & Healthcare Center	Hampden County	84	10-30
Mt. St. Vincent Nursing Home	Hampden County	125	10-30
Neville Center	Middlesex County	112	>30
Nevins Nursing & Rehab Center	Essex County	153	10-30
NewBridge on the Charles	Norfolk County	48	>30
Newfield House Convalescent Home	Plymouth County	100	<10
Northwood Rehabilitation and Healthcare Center	Middlesex County	123	>30
Norwood Healthcare	Norfolk County	170	10-30
Notre Dame Long Term Care Center	Worcester County	123	<10
Oak Knoll Nursing Home	Middlesex County	123	<10
Oakhill Healthcare	Plymouth County	123	10-30
Oxford Rehab & Healthcare	Essex County	120	>30
Palm Skilled Nursing Center	Middlesex County	124	>30
Park Avenue Health Center	Middlesex County	89	>30
Park Place Nursing & Rehabilitation Center	Suffolk County	53	10-30
Parkway Health & Rehabilitation Center	Suffolk County	141	>30
Parsons Hill Rehab and Health Care Center	Worcester County	162	>30
Penacook Place	Essex County	160	>30
Phillips Manor Nursing Home	Essex County	29	10-30
Pilgrim Rehabilitation and Skilled Nursing Facility	Essex County	152	>30
Pine Knoll Nursing	Middlesex County	81	>30
Pleasant Bay Nursing	Barnstable County	135	>30
Pleasant Street Rest Home	Bristol County	60	10-30
Poet's Seat	Franklin County	63	10-30
Pope Nursing home	Norfolk County	49	10-30
Prescott House	Essex County	126	10-30
Presentation Rehabilitation & Skilled Care Center	Suffolk County	122	>30

Number of

Staff and residents



Nursing Homes, Rest Homes, and Skilled Nursing Facilities With 2+ Known COVID Cases (4/5)

Total Number of

		TOTAL	Number of
		Licensed	confirmed
Facility	County	Beds	cases ¹
Queen Anne Nursing Home	Plymouth County	106	>30
Quincy Health & Rehabilitation Center	Norfolk County	126	>30
Recuperative Services Unit - Hebrew Rehabiliation Center	Suffolk County	50	>30
Rehabilitation and Nursing Center at Everett	Middlesex County	183	>30
Reservoir Center for Health & Rehab	Middlesex County	144	<10
Revolution Charlwell	Norfolk County	124	>30
Revolution Kimwell	Bristol County	124	<10
Rivercrest Long Term Care	Middlesex County	42	10-30
Royal Braintree Nursing and Rehab	Norfolk County	204	>30
Royal Cape Cod Nursing Center	Barnstable County	99	>30
Royal Meadow View Center	Middlesex County	113	>30
Royal Norwell Nursing and Rehabilitation	Plymouth County	86	10-30
Royal Wood Mill Center	Essex County	94	>30
Sachem Center for Health & Rehabilitation	Plymouth County	111	>30
Sacred Heart Nursing Home	Bristol County	217	10-30
Sancta Maria Nursing Facility	Middlesex County	141	>30
Serenity Hill Nursing Home	Norfolk County	44	10-30
Seven Hills At Groton	Middlesex County	83	<10
Sherrill House	Suffolk County	196	>30
Shrewsbury Nursing & Rehab Center	Worcester County	99	10-30
Soldiers' Home Chelsea	Suffolk County	88	>30
Soldiers' Home in Holyoke	Hampden County	247	>30
South Dennis Healthcare Center	Barnstable County	128	10-30
South Shore Rehabilitation	Plymouth County	96	>30
Southeast Rehab	Bristol County	171	>30
Southwood at Norwell Nursing	Plymouth County	142	10-30
Spaulding Nursing & Therapy Center - Brighton	Suffolk County	123	<10
St. Joseph Rehabilitation and Nursing	Suffolk County	123	>30
St. Joseph's Manor	Plymouth County	118	>30
St. Mary Health Care Center	Worcester County	172	>30

		Total	Number of
		Licensed	confirmed
Facility	County	Beds	cases ¹
St. Patrick's Manor	Middlesex County	333	10-30
Stone Rehabilitation & Senior Living	Middlesex County	82	>30
Stonehedge Rehab	Suffolk County	79	>30
Sudbury Pine Extended Care	Middlesex County	92	<10
Sunny Acres Nursing and Rehab	Middlesex County	93	10-30
Sunrise of Burlington	Middlesex County	126	<10
Sunrise of Wayland	Middlesex County	74	<10
Sutton Hill Center	Essex County	142	10-30
The Boston Home	Suffolk County	96	<10
The Brentwood Rehabilitation and Healthcare Center	Essex County	159	>30
The Ellis Nursing and Rehabilitation Center	Norfolk County	191	>30
The German Center For Extended Care	Suffolk County	31	>30
The Guardian Center	Plymouth County	123	>30
The Highlands	Worcester County	168	>30
The Meadows	Essex County	60	<10
The Meadows of Central Massachusetts	Worcester County	135	>30
The Newton Wellesley Center for Alzheimers Care	Norfolk County	110	>30
Town & Country Health Care Center	Middlesex County	80	<10
Tremont Rehabilitation	Plymouth County	104	>30
Twin Oaks Rehab	Essex County	101	10-30
Vero Health and Rehab of Hampden	Hampden County	100	<10
Vero Health and Rehab of Wilbraham	Hampden County	135	>30
Wachusett Manor	Worcester County	96	>30
Wakefield Center	Middlesex County	149	>30
Walpole Healthcare Nursing Home	Norfolk County	90	>30
Watertown Health Center	Middlesex County	163	10-30
Waterview Lodge	Middlesex County	103	10-30
Webster Manor Rehabilitation & Health Care Center	Worcester County	135	<10
Webster Park Rehabilitation & Healthcare Center	Plymouth County	110	10-30
Wedgemere Healthcare	Bristol County	94	<10

Source: MAVEN

Number of

^{1.} Staff and residents



Nursing Homes, Rest Homes, and Skilled Nursing Facilities With 2+ Known COVID Cases (5/5)

		Total Licensed	Number of confirmed
Facility	County	Beds	cases ¹
West Newton HealthCare	Middlesex County	123	10-30
West Revere Health Center	Suffolk County	119	<10
West Roxbury Health and Rehab Center	Suffolk County	76	10-30
West Side House	Worcester County	91	<10
Westborough Healthcare	Worcester County	117	>30
Westford House	Middlesex County	123	>30
Williamstown Commons	Berkshire County	180	>30
Willow Manor	Middlesex County	90	<10
Winchester Nursing Center	Middlesex County	121	<10
Wingate at Chestnut HIII	Norfolk County	135	10-30
Wingate at Harwich	Barnstable County	135	<10
Wingate at Haverhill	Essex County	146	10-30
Wingate at Needham	Norfolk County	142	10-30
Wingate at Sharon	Norfolk County	66	<10
Wingate at Silver Lake	Plymouth County	164	<10
Wingate at Weston	Middlesex County	160	>30
Woburn Nursing Center, Inc.	Middlesex County	140	10-30
Worcester Health Center	Worcester County	160	>30
Worcester Rehabilitation	Worcester County	160	>30

23



Assisted Living Residences With 2+ Known COVID

Cases (1/3)

Data collected as of 4/26/2020	8:00am	Maximum Capacity	Number of confirmed
Facility	County		cases ¹
Adelaide of Newton Centre	Middlesex County	61	<10
All American Assisted Living at Hanson	Plymouth County	96	<10
All American Assisted Living at Raynham	Bristol County	112	<10
All American Assisted Living at Wareham	Plymouth County	112	<10
All American Assisted Living at Wrentham	Norfolk County	122	10-30
Allerton House at Harbor Park	Plymouth County	78	<10
Allerton House at Proprietors Green	Plymouth County	110	<10
Allerton House at The Village at Duxbury	Plymouth County	36	<10
Armbrook Assisted Living	Hampden County	84	>30
Artis Senior Living of Reading	Middlesex County	64	<10
Atria Fairhaven	Bristol County	91	10-30
Atria Longmeadow Place	Middlesex County	114	<10
Atria Maplewood Place	Middlesex County	105	<10
Atria Marina Place	Norfolk County	130	<10
Atria Woodbriar Place	Barnstable County	149	<10
Atrium at Faxon Woods	Norfolk County	60	<10
Atrium at Veronica Drive	Essex County	62	<10
Autumn Glen at Dartmouth	Bristol County	87	<10
Avita of Needham	Norfolk County	70	<10
Bayberry at Emerald Court	Middlesex County	119	<10
Benchmark Senior Living at Clapboardtree	Norfolk County	115	<10
Benchmark Senior Living at Forge Hill	Norfolk County	109	<10
Benchmark Senior Living at Robbins Brook	Middlesex County	89	<10
Benchmark Senior Living at The Commons in Lincoln	Middlesex County	81	<10
Benchmark Senior Living at Woburn	Middlesex County	97	<10
Bertram House of Swampscott	Essex County	70	<10
Billerica Crossings	Middlesex County	78	<10
Blaire House at Tewksbury Assisted Living	Middlesex County	35	<10
Bridges by EPOCH at Pembroke	Plymouth County	54	<10
Bridges by EPOCH at Sudbury	Middlesex County	54	10-30

		Maximum Capacity	Number of confirmed		
Facility	County		cases ¹		
Bridges by EPOCH at Westford	Middlesex County	56	<10		
Brigham House	Middlesex County	62	<10		
Brightview Arlington	Middlesex County	93	<10		
Brightview Concord River	Middlesex County	93	<10		
Brightview Danvers	Essex County	84	10-30		
Brightview of North Andover	Essex County	123	10-30		
Broadview	Worcester County	63	10-30		
Brookdale Attleboro	Bristol County	151	<10		
Brookdale Cape Cod	Barnstable County	118	<10		
Brookdale Cushing Park	Middlesex County	116	<10		
Brookdale Quincy Bay	Norfolk County	150	<10		
Cadbury Commons	Middlesex County	80	>30		
Cape Cod Senior Residences at Pocasset	Barnstable County	60	10-30		
Carriage House at Lee's Farm	Middlesex County	63	10-30		
Chestnut Knoll at Glenmeadow	Hampden County	34	<10		
Chestnut Park at Cleveland Circle	Suffolk County	88	<10		
Christopher Heights of Attleboro	Bristol County	81	<10		
Christopher Heights of Belchertown	Hampshire County	95	<10		
Christopher Heights of Worcester	Worcester County	80	10-30		
Clifton Assisted Living Community	Bristol County	66	<10		
Cohen Florence Levine Estates	Suffolk County	69	<10		
Coleman House	Worcester County	22	<10		
Compass on the Bay	Suffolk County	55	<10		
Cornerstone at Canton	Norfolk County	92	<10		
Cornerstone at Milford	Worcester County	90	10-30		
Country Club Heights	Middlesex County	107	10-30		
East Village Place	Hampden County	77	<10		
Evans Park at Newton Corner	Middlesex County	115	<10		
Florence & Chafetz Home for Specialized Care	Suffolk County	36	<10		
Gery & Emil Eisenberg Residence	Worcester County	80	10-30		

Staff and residents



Assisted Living Residences With 2+ Known COVID

Cases (2/3)

Data collected as of	4/26/2020 8:00am	Maximum Capacity	Number of confirmed		
Facility	County		cases ¹		
Goddard House	Norfolk County	119	10-30		
Golden Pond Assisted Living	Middlesex County	173	<10		
Harriett and Ralph Kaplan Estates	Essex County	133	10-30		
Haverhill Crossings	Essex County	109	<10		
Hearthstone at Choate	Middlesex County	25	<10		
Heights Crossing	Plymouth County	107	>30		
Heritage at Framingham	Middlesex County	102	<10		
Herrick House	Essex County	90	10-30		
John Bertram House	Essex County	27	<10		
Landmark at Monastery Heights	Hampden County	120	10-30		
Landmark at Ocean View	Essex County	91	10-30		
Laurelwood at The Pinehills	Plymouth County	83	<10		
Life Care Center of Stoneham	Middlesex County	18	<10		
Loomis Lakeside at Reeds Landing	Hampden County	15	<10		
Maplewood at Brewster	Barnstable County	153	<10		
Maplewood at Weston	Middlesex County	130	<10		
Marguerite's House	Essex County	106	<10		
Mason Wright Assisted Living	Hampden County	99	>30		
Methuen Village at Riverwalk Park	Essex County	95	10-30		
Neville Place	Middlesex County	73	<10		
New Horizons at Choate	Middlesex County	40	<10		
NewBridge on the Charles	Norfolk County	94	<10		
Notre Dame du Lac	Worcester County	166	>30		
Orchard Hill	Middlesex County	80	<10		
Orchard Valley of Wilbraham	Hampden County	66	<10		
Plymouth Crossings	Plymouth County	70	10-30		
Providence House	Suffolk County	139	10-30		
Putnam Farm at Danvers	Essex County	84	>30		
RiverCourt Residences	Middlesex County	66	<10		
Robbie's Place	Middlesex County	22	<10		

Facility	County	Maximum Capacity	Number of confirmed cases ¹
Rogerson House	Suffolk County	68	<10
Ruggles Assisted Living	Suffolk County	0	<10
Ruth's House	Hampden County	82	<10
Scandinavian Living Center	Middlesex County	40	10-30
Springhouse	Suffolk County	85	<10
Stafford Hill Assisted Living	Plymouth County	89	<10
Standish Village at Lower Mills	Suffolk County	108	>30
Stone Hill at Andover	Essex County	109	<10
Sunrise at Gardner Park	Essex County	62	<10
Sunrise of Arlington	Middlesex County	95	>30
Sunrise of Braintree	Norfolk County	79	<10
Sunrise of Burlington	Middlesex County	126	<10
Sunrise of Lynnfield	Essex County	94	10-30
Sunrise of Norwood	Norfolk County	88	10-30
Sunrise of Wayland	Middlesex County	74	<10
Sunrise of Weston	Middlesex County	34	<10
Susan Bailis Assisted Living Community	Suffolk County	136	<10
The Arbors at Stoneham	Middlesex County	89	10-30
The Arbors at Stoughton	Norfolk County	91	>30
The Arbors at Taunton	Bristol County	87	>30
The Arbors at Westfield	Hampden County	90	10-30
The Branches of Framingham	Middlesex County	104	<10
The Branches of Marlboro	Middlesex County	104	<10
The Branches of North Attleboro	Bristol County	104	<10
The Falls at Cordingly Dam	Middlesex County	93	>30
The Gables at Winchester	Middlesex County	141	<10
The Inn at Silver Lake	Plymouth County	93	10-30
The Linden at Danvers	Essex County	116	<10
The Linden at Dedham	Norfolk County	113	<10
The Residence at Five Corners	Bristol County	90	<10

^{1.} Staff and residents



Assisted Living Residences With 2+ Known COVID

Cases (3/3)

Facility The Residence at Pearl Street The Rubin Home Assisted Living	County Middlesex County		cases1
			cases
The Rubin Home Assisted Living		89	10-30
	Essex County	16	<10
The Sabb Residence	Middlesex County	62	<10
Village at Willow Crossings	Bristol County	118	>30
Waltham Crossings	Middlesex County	112	>30
Waterstone at Wellesley	Norfolk County	52	<10
White Oak Cottages	Norfolk County	24	<10
Whitney Place at Natick	Middlesex County	106	<10
Whitney Place at Northbridge	Worcester County	30	<10
Whitney Place at Sharon	Norfolk County	91	<10
Windrose at Weymouth	Norfolk County	53	10-30
Windrose at Woburn	Middlesex County	33	10-30
Windsor Place of Wilmington	Middlesex County	101	<10
Wingate Residences at Haverhill	Essex County	69	10-30
Wingate Residences at Needham	Norfolk County	101	10-30
Wood Haven Senior Living	Middlesex County	58	<10
Youville House Assisted Living Residence, Inc.	Middlesex County	143	<10
Youville Place	Middlesex County	101	10-30
Zelma Lacey House	Suffolk County	83	<10

26



Day before

Today

Daily nursing home, rest home, assisted living residence and EHS testing program

Mobile Testing Program Key Metrics

			yesterday	Yesterday	(planned)
		Daily facilities visited	24	29	8
		Total facilities visited to date	380	409	417
Guard testin	MA National Guard on-site	Total unique facilities visited ¹	222	242	248
	testing of NH, RH, and ALRs	Daily tests completed	2,051	2,162	839
		Total tests completed to date	15,393	17,555	18,394
		Daily facilities visited	18	89	
	EMS on-site testing at EHS	Total facilities visited to date	431	520	
	facilities	Daily tests completed	455	720	
idomicios		Total tests completed to date	7,782	8,502	

¹ Data from prior days may change due to adjustments for data quality and data consistency



PPE Distribution by Recipient Type and Geography

	Cumulative PPE distribution as of April	NOT (1/NOT	N95s/KN95				
	26, 2020 at 9:00am	N95s/KN95s	KRAFT	Masks	Gowns	Gloves	Ventilators
	Nursing home/Senior living	122,235	129,250	568,400	51,125	448,100	-
	Hospital	109,680	90,200	163,200	19,056	95,000	675
	Community health center	9,850	34,220	65,750	8,013	51,400	-
PPE Distribution	Local Municipalities (e.g. Fire, Police, Public EMS)	36,979	82,791	262,891	111,087	1,000,650	-
Summary –	Public safety (30-day supply)	1,000	167,325	5,500	1,225	200	-
By Entity Type	EMS (Private)	7,000	22,000	18,300	1,668	32,000	-
	Local BOH	1,285	7,000	12,000	786	23,000	-
	State agency	18,346	13,920	146,508	27,725	1,251,180	-
	Other (e.g. home and pediatric care)	50,367	38,020	479,413	37,780	742,582	-
	Total distributions	356,742	584,726	1,721,962	258,465	3,644,112	675
	Southeastern Massachusetts	86,191	142,851	360,935	61,236	634,620	79
	Metro West	75,392	122,630	352,012	44,715	326,480	136
	Western Massachusetts	50,513	101,110	285,792	42,604	305,330	60
PPE Distribution	Central Massachusetts	47,890	82,110	242,567	41,203	394,250	79
Summary – By Region	Metro Boston	36,680	55,935	123,800	20,696	449,520	204
_ ,.	Northeastern Massachusetts	43,810	66,470	216,448	21,894	302,632	117
	State agency	16,266	13,620	140,408	26,117	1,231,280	-
	Total distributions	356,742	584,726	1,721,962	258,465	3,644,112	675



PPE Distribution by Recipient Type and Geography

SENT OF PUBLIC IN			N95s/KN95s								N95s/KN95s				
Region	Entity	N95s/KN95s		Masks	Gowns	Gloves \	Ventilators	Region	Entity	N95s/KN95s	- KRAFT	Masks	Gowns	Gloves	Ventilators
	Nursing home/Senior living	122235	129250	568400	51125	448100	0		Nursing home/Senior living	15740	12040	77000	5229	70000	0
	Hospital	109680	90200	163200	19056	95000	675		Hospital	12960	10000	11600	1266	0	79
	Community health center	9850	34220	65750	8013	51400	0		Community health center	2020	6400	20100	1158	12000	0
	Local municilapities ¹	36979	82791	262891	111087	1000650	0		Local municilapities ¹	6110	27085	39784	25269	160750	0
	Public safety (30 day supply)	1000	167325	5500	1225	200	0	Central	Public safety (30 day supply)	200	14450	2000	400	0	0
Massachusetts	EMS (Private)	7000	22000	18300	1668	32000	0	Massachusetts	EMS (Private)	800	3000	1300	180	5000	0
	Local BOH	1285	7000	12000	786	23000	0		Local BOH	100	1000	1000	90	4000	0
	State agency	18346	13920	146508	27725	1251180	0		State agency	0	0	2300	0	400	0
	Other (e.g. home and pediatric care)	50367	38020	479413	37780	742582	0		Other (e.g. home and pediatric care)	9960	8135	87483	7611	142100	0
	Total	356742	584726	1721962	258465	3644112	675		Total	47890	82110	242567	41203	394250	79
	Nursing home/Senior living	33500	37640	123200	17612	162400	0		Nursing home/Senior living	8830	5200	44450	2766	23700	0
	Hospital	26920	23600	42400	5924	47000	79		Hospital	11350	20600	22300	2080	38000	204
	Community health center	1670	6200	7200	285	2400	0		Community health center	2400	7000	10700	3030	17000	0
.	Local municilapities ¹	10976	21411	53905	24997	185920	0		Local municilapities ¹	5240	8680	17200	9310	259120	0
Southeastern Massachusetts	Public safety (30 day supply)	200	37800	1500	505	200	0	Metro Boston	Public safety (30 day supply)	0	6455	0	0	0	0
Massachusells	EMS (Private)	1080	1600	2600	186	6000	0		EMS (Private)	0	5000	0	0	0	0
	Local BOH	200	0	1500	96	4000	0		Local BOH	720	3000	1000	300	6000	0
	State agency	320	0	1000	200	1000	0		State agency	1200	0	1000	108	16800	0
	Other (e.g. home and pediatric care)	11325	14600	127630	11431	225700	0		Other (e.g. home and pediatric care)	6940	0	27150	3102	88900	0
	Total	86191	142851	360935	61236	634620	79		Total	36680	55935	123800	20696	449520	204
	Nursing home/Senior living	28830	32200	128500	10180	74000	0		Nursing home/Senior living	17725	14600	89400	6766	59200	0
	Hospital	25720	18000	27400	4374	2000	136		Hospital	15970	8600	28800	1842	8000	117
	Community health center	1440	10020	14350	2154	4000	0		Community health center	960	600	3300	396	5000	0
	Local municilapities ¹	3250	11440	56602	19913	108280	0		Local municilapities ¹	3605	4025	30208	9036	163800	0
Metro West	Public safety (30 day supply)	600	42785	2000	0	0	0	Northeastern Massachusetts	Public safety (30 day supply)	0	32820	0	320	0	0
	EMS (Private)	2520	4600	4600	240	0	0	Massachusells	EMS (Private)	520	1000	2900	120	5000	0
	Local BOH	240	0	5500	0	2000	0		Local BOH	0	1000	1000	0	2000	0
	State agency	560	300	1800	1290	1500	0		State agency	0	0	0	0	0	0
	Other (e.g. home and pediatric care)	12232	3285	111260	6564	134700	0		Other (e.g. home and pediatric care)	5030	3825	60840	3414	59632	0
	Total	75392	122630	352012	44715	326480	136		Total	43810	66470	216448	21894	302632	117
	Nursing home/Senior living	17610	27570	105850	8572	58800	0		Nursing home/Senior living	0	0	0	0	0	0
	Hospital	16760	9400	30700	3570	0	60		Hospital	0	0	0	0	0	0
	Community health center	1360	4000	10100	990	11000	0		Community health center	0	0	0	0	0	0
14/	Local municilapities ¹	7798	10150	65192	22562	122780	0		Local municilapities ¹	0	0	0	0	0	0
Western Massachusetts	Public safety (30 day supply)	0	33015	0	0	0	0	State agency	Public safety (30 day supply)	0	0	0		0	0
massachusells	EMS (Private)	2080	6800	6900	942	16000	0		EMS (Private)	0	0	0		0	0
	Local BOH	25	2000	2000	300	5000	0		Local BOH	0	0	0		0	
	State agency	0	0	0	10	200	0		State agency	16266	13620	140408	26117	123128	30 0
	Other (e.g. home and pediatric care)	4880	8175	65050	5658	91550	0		Other (e.g. home and pediatric care)	0	0	0		0	0
	Total	50513	101110	285792	42604	305330	60		Total	16266	13260	140408	26117	123128	30 0

Note: Total distributions include those from DPH and MEMA. Those state agencies which are not linked to specific geographies are tagged as state agencies